Technical sheet:

SHEAR BUCKETS



Customer benefits

- Suitable for any type of silage.
- Clean silage pit face, limits secondary fermentation.
- Powerful attachment for a fast cutting.
- Open back for more visibility.
- Bucket-type bottom, ideal for the handling of mineral feed & other materials.

Technical characteristics

- Boxed structure, rigidity & longevity.
- Body made of high resistance steels.
- Heavy duty teeth for easy penetration.
- Lateral shears for a good pit penetration & clean cutting.
- Increased cylinder diameter for more power.
- 500 HB welded cutting edge.

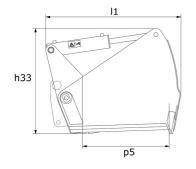


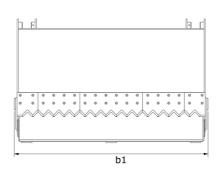
Technical characteristics		SHB 2200 / 1650 SHB 2400 / 1800			
Distance to center of gravity (mm)		522	522		
Capacities					
Capacity (kg)		1650	1800		
Heaped capacity (I)		1650	1800		
Weight					
Overall weight (kg)		892	1080		
Weight and dimensions					
Overall height (mm)	h17	1010	1010		
Overall length (mm)	I1	1295	1295		
Width (mm)		2254	2454		
Opened grab height (mm)	h34	1475	1475		
Depth (mm)	p5	850	850		
Working Parameters					
Machine Equipment			88		
Other Data for Attachments					
Wear plate hardness		500	500		

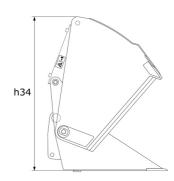
Machines compatibility	SHB 2200 / 1650	SHB 2400 / 1800		
Reference number	52000386	52000387		
ALT950	X			
MLA-T 533-145 V+ - ST5	X			
MLT 635-130 PS+	X			
MLT 635-140 V+	X			
MLT 733-115 LSU	·	X		
MLT 737-130 PS+		X		
MLT 741-130 PS+		X		
MLT 741-140 V+		X		
MLT 841-145 PS+		X		
MLT 850-145 V+		X		
MLT 940-140 V+		X		
MLT 1041-145 PS+L		X		
MLT-X 732	X	·		
MLT-X 735 T LSU	X	·		
MLT-X 735 T LSU (70 KW)	X			
MLT-X 737-130 PS+		X		
MLT-X 741 T LSU	X	X		
MLT-X 841 - 145 PS+		X		
MLT-X 850-145 V+		X		
MLT-X 1041-145 PS+L	•	Х		
MLT 635-130 PS+ ST4 OLD	X			
MLT 635-140 V+ ST4 OLD	Х			
MLT 733-115 OLD		X		
MLT 733-115 ST4 OLD		X		
MLT 737-130 PS+ ST4 OLD		X		
MLT 741-140 V+ ST4 OLD		X		
MLT 840-145 PS+ OLD		X		
MLT 940-140 V+ ST4 OLD		Х		
MLT 1040-145 PS+ L OLD		Х		
MLT-X 737-130 PS+ OLD		Х		
MLT-X 741-140 V+ S1 OLD		X		
MLT-X 840-140 PS+ OLD		Х		
MLT-X 1040-140 PS+ L OLD		X		

TABLE SYMBOL							
X	No predisposition required	88	Hydraulic line		Return piping to hydraulic oil tank		
	Electric predisposition		Platform predisposition		Tyre handler, cylinder handler predisposition		

Shear buckets - Dimensional drawing











Head Office

B.P. 249 - 430 rue de l'Aubinière 44150 Ancenis Cedex - France Tel: +33 (0)2 40 09 10 11 - Fax: +33 (0)2 40 09 10 97 www.manitou.com



This publication provides a description of the configuration versions and options for Manitou products, which may differ for equipment. The equipment presented in this brochure may be part of a series, as an option, or it may not be available, depending on the versions. Manitou reserves the right, at any time and without notice, to amend the specifications described and represented. The specifications provided do not bind the manufacturer. For more details, please contact your Manitou agent. This is not a contractually binding document. The presentation of the products is not contractually binding. List of specifications non-exhaustive. The logos as well as the visual identity of the company are owned by Manitou and cannot be used without authorisation. All rights reserved. The photos and diagrams contained in this brochure are only provided for consultation and information purposes.

MANITOU BF SA - Limited company with board of directors - Share capital: 39,668,399 euros - 857 802 508 RCS Nantes