Technical sheet:

# MT-X 625 H





	<b>MT-X 625 H</b> Created on September 13, 2025 at 6:00 Pr
Capacities	Metric
Max. capacity	2500 kg
Max. lifting height	5.85 m
Maximum outreach	3.40 m
Breakout force with bucket	3427 daN
Weight and dimensions	
Overall length to carriage	I11 3.83 m
Length to face of forks	l2 3.90 m
Overall width	b1 1.81 m
Overall height	h17 1.92 m
Wheelbase	y 2.30 m
Ground clearance	m4 0.33 m
Overall cab width	b4 0.79 m
Tilt-up angle	a4 12 °
Tilt-down angle	a5 117 °
External turning radius (over tyres)	Wa1 3.31 m
Overall weight	4800 kg
Tires type	Pneumatic
Standard tires	CAMSO SKS532 12-16.5
Forks length / width / section	1/e/s 1200 mm x 125 mm x 45 mm
Performances	17 C 7 S 1200 Hill X 123 Hill X 43 Hill
Lifting	8 s
Lowering	5.40 s
Extension	5.40 s
Retraction	4.30 s
Crowd	4.50 S 3.50 S
Dump Engine	3.60 s
Engine brand	Kubota
•	
Engine norm	Stage IIIA V3307-DI-TE3B
Engine model  Number of cylinders / Conscitue of cylinders	4 - 3331 cm <sup>3</sup>
Number of cylinders / Capacity of cylinders	
I.C. Engine power rating - Power	75 Hp / 55.40 kW
Max. torque / Engine rotation	265 Nm @ 1400 rpm
Drawbar pull (Laden)	3550 daN
Transmission	University
Transmission type	Hydrostatic
Number of gears (forward / reverse)	2 / 2
Max. travel speed	24.90 km/h
Max. travel speed (may vary according to applicable regulations)	25 km/h
Parking brake	Automatic negative parking brake
Service brake	Oil-Immersed multi-discs braking on front a
Hydraulics	
Hydraulic pump type	Gear pump
Hydraulic Pressure	235 bar
Tank capacities	
Engine oil	11.20
Hydraulic oil	115 I
Fuel tank	63
Noise and vibration	
Noise at driving position (LpA)	76 dB
Noise to environment (LwA)	104 dB
Vibration on hands/arms	< 2.50 m/s²
Miscellaneous	
Steering wheels (front / rear)	2/2
Drive wheels (front / rear)	2/2
Safety / Cab certification	Standard EN 15000 / ROPS - FOPS cab (leve
Controls	JSM

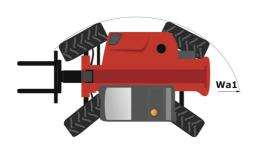
## Options / Finishing

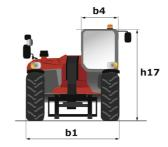
S: Standard / O: Optional / -: Not available

1160 - 100 - 60 -
Lifting function
Hydraulic line for quick-release attachments
Operator station
12V plug cigarette lighter type
Air suspension fabric seat - GRAMMER
Bluetooth USB radio - With extra microphone - 100W
Bluetooth USB radio - With integrated microphone - 100W
Car radio antenna
Document holder
Floor mat
Inner rear view mirror
Mirror on rear of the machine
Phone support
Rear wiper
Tuner car radio - 50W
Lighting
Beacon
Complete road lighting
Front and rear work lights on cab (x4)
Rear electric plug
Security
Aggravating movements cut off EN 15000
Battery cut-off
Emergency stop
Sun visor on windshield and roof
Pneumatics
CAMSO SKS HAULER 12-16.5

Standard	
0	
S	
0	
0	
S/0**	
0	
0	
S	
0	
S	
0	
S	
0	
S	
S	
0	
S	
S	
S	
S	
0	
\$	

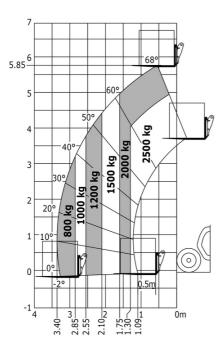
MT-X 625 H - Dimensional drawing





### MT-X 625 H - Load chart

#### Machine on tires with forks Metric







#### **Head Office**

B.P. 249 - 430 rue de l'Aubinière 44150 Ancenis Cedex - France Tel: +33 (0)2 40 09 10 11 - Fax: +33 (0)2 40 09 10 97 www.manitou.com



This publication provides a description of the configuration versions and options for Manitou products, which may differ for equipment. The equipment presented in this brochure may be part of a series, as an option, or it may not be available, depending on the versions. Manitou reserves the right, at any time and without notice, to amend the specifications described and represented. The specifications provided do not bind the manufacturer. For more details, please contact your Manitou agent. This is not a contractually binding document. The presentation of the products is not contractually binding. List of specifications non-exhaustive. The logos as well as the visual identity of the company are owned by Manitou and cannot be used without authorisation. All rights reserved. The photos and diagrams contained in this brochure are only provided for consultation and information purposes.

MANITOU BF SA - Limited company with board of directors - Share capital: 39,668,399 euros - 857 802 508 RCS Nantes