Technical sheet:

MT-X 625 HA COMFORT



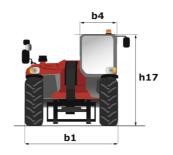


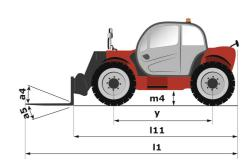
0 141	
Capacities	Metric
Max. capacity	2500 kg
fax. lifting height	5.85 m
lax. outreach	3.40 m
reakout force with bucket	3427 daN
Veight and dimensions	
verall length to carriage	l11 3.90 m
ength to face of forks	l2 3.90 m
verall width	b1 1.81 m
verall height	h17 1.92 m
/heelbase	y 2.30 m
round clearance	m4 0.33 m
verall cab width	b4 0.79 m
ilt-up angle	a4 12 °
ilt-down angle	a5 117°
xternal turning radius (over tyres)	Wa1 3.31 m
Inladen weight	5130 kg
verall weight	4800 kg
ires type	Pneumatic
tandard tires	Solideal 12-16,5 12PR SKS XT TL
orks length / width / section	I / e / s 1200 mm x 125 mm / 45 mm
erformances	
ifting	7.80 s
owering	5.50 s
xtension	5.40 s
detraction	3.50 s
crowd	3 s
ump	3 s
ingine	
ingine brand	Kubota
ngine norm	Stage IIIA
lumber of cylinders / Capacity of cylinders	4 - 3331 cm ³
C. Engine power rating - Power	75 Hp / 55.40 kW
Max. torque / Engine rotation	265 Nm @ 1400 rpm
Orawbar pull (Laden)	3550 daN
Electric circuit	
Battery voltage	12 V
2V Battery capacity	110 Ah
Transmission	
ransmission type	Hydrostatic
lumber of gears (forward / reverse)	2/2
- , , ,	
Max. travel speed	24.90 km/h
arking brake	Automatic negative parking brake
ervice brake	Oil-Immersed multi-discs braking on front axle
xle Manufacturer	Dana
lydraulics	
lydraulic pump type	Gear pump
ydraulic flow / Pressure	90 l/min-235 bar
ank capacities	70 I/IIIII 250 001
	11.00
ngine oil	11.20
lydraulic oil	115 I
uel tank	63
loise and vibration	
loise at driving position (LpA)	76 dB
loise to environment (LwA)	104 dB
ibration on hands/arms	< 2.50 m/s ²
Compatible platform	· 2.00 m/3
	0.000
latform capacity	Q 365 kg
umber of people	3
latform dimensions (length x width)	lp / ep 2000 m x 1200 m
latform weight*	410 kg
Aiscellaneous	
teering wheels (front / rear)	2/2
rive wheels (front / rear)	2/2
Safety cab homologation	ROPS - FOPS level 1 cab
Controls	JSM
	Data indicated with basket basket, except may

Data indicated with basket basket, except max. capacity, lifting height and offset.

MT-X 625 HA Comfort - Dimensional drawing

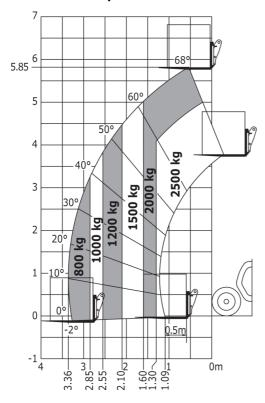




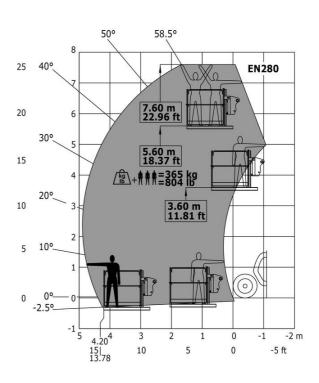


MT-X 625 HA Comfort - Load chart

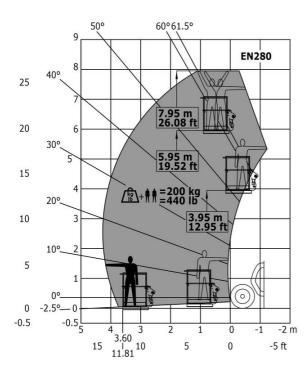
Machine on tyres with forks Metric



Machine with Man basket - Metric



Load Chart metric



Mining Specifications

MT-X 625 HA Comfort





Head Office

B.P. 249 - 430 rue de l'Aubinière 44150 Ancenis Cedex - France Tel: +33 (0)2 40 09 10 11 - Fax: +33 (0)2 40 09 10 97 www.manitou.com



This publication provides a description of the configuration versions and options for Manitou products, which may differ for equipment. The equipment presented in this brochure may be part of a series, as an option, or it may not be available, depending on the versions. Manitou reserves the right, at any time and without notice, to amend the specifications described and represented. The specifications provided do not bind the manufacturer. For more details, please contact your Manitou agent. This is not a contractually binding document. The presentation of the products is not contractually binding. List of specifications non-exhaustive. The logos as well as the visual identity of the company are owned by Manitou and cannot be used without authorisation. All rights reserved. The photos and diagrams contained in this brochure are only provided for consultation and information purposes.

MANITOU BF SA - Limited company with board of directors - Share capital: 39,668,399 euros - 857 802 508 RCS Nantes