Technical sheet:

MT 735 75D ST5

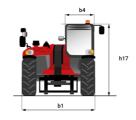


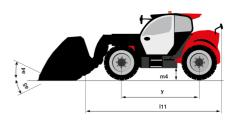


Capacities	Metri	c
Max. capacity	3500	kg
Max. lifting height	6.90	m
Maximum outreach	4 m	1
Breakout force with bucket	6850 d	laN
Veight and dimensions		
verall length to carriage	l11 4.70	m
ength to face of forks	12 4.78	m
Overall length (with forks)	l1 5.98	m
Overall width	b1 2.27	m
Overall height	h17 2.48	m
/heelbase	у 2.80	m
round clearance	m4 0.42	m
verall cab width	b4 0.95	m
ilt-up angle	a4 13 °	s
ilt-down angle	a5 114	•
xternal turning radius	Wa3 3.78	m
xternal turning radius (over tyres)	Wa1 3.78	m
nladen weight (with forks)	6930	
nladen weight	6610	
overall weight	6930	
ires type	Inflata	
Standard tires	Alliance 400/80	
Forks length / width / section	I / e / s 1200 mm x 100	
Performances	17 67 6	min x oo min
ifting	5.90	c
owering	4.20	
xtension	12.30	
etraction	4.70	
rowd	3.50	
	3.60	
lump	3:00	5
ingine	David	_
ingine brand	Deut	
ingine norm	Stage V / Tie	
ngine model	TCD 3.	
lumber of cylinders / Capacity of cylinders	4 - 2924	
C. Engine power rating - Power	75 Hp / 55	
flax. torque / Engine rotation	375 Nm @ 1	
Irawbar pull (Laden)	7220 d	
IVO validated (according to EN 15940 standard)	Yes	i
lectric circuit		
2V Battery capacity	110 A	4h
ransmission		
ransmission type	Torque co	
umber of gears (forward / reverse)	4/4	
lax. travel speed	24.70 k	
fax. travel speed (may vary according to applicable regulations)	24.70 k	.m/h
arking brake	Automatic par	king brake
ervice brake	Hydraulic se	rvo brake
ydraulics		
lydraulic pump type	Axial pi	ston
ydraulic flow / Pressure	110 l/min-	260 bar
ank capacities		
ngine oil	8.50	· I
ydraulic oil	129	I
uel tank	103	1
oise and vibration		
oise at driving position (LpA)	77 d	В
oise to environment (LwA)	104 c	
ibration on hands/arms	< 2.50 r	
liscellaneous		
Steering wheels (front / rear)	2/2	2
rive wheels (front / rear)	2/2	
Safety / Cab certification	Standard EN 15000 / Cab	
Controls	JSN	

MT 735 75D ST5 - Dimensional drawing

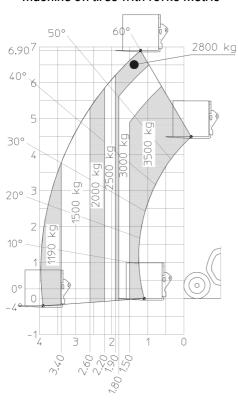






MT 735 75D ST5 - Load chart

Machine on tires with forks Metric







Head Office

B.P. 249 - 430 rue de l'Aubinière 44150 Ancenis Cedex - France Tel: +33 (0)2 40 09 10 11 - Fax: +33 (0)2 40 09 10 97 www.manitou.com



This publication provides a description of the configuration versions and options for Manitou products, which may differ for equipment. The equipment presented in this brochure may be part of a series, as an option, or it may not be available, depending on the versions. Manitou reserves the right, at any time and without notice, to amend the specifications described and represented. The specifications provided do not bind the manufacturer. For more details, please contact your Manitou agent. This is not a contractually binding document. The presentation of the products is not contractually binding. List of specifications non-exhaustive. The logos as well as the visual identity of the company are owned by Manitou and cannot be used without authorisation. All rights reserved. The photos and diagrams contained in this brochure are only provided for consultation and information purposes.

MANITOU BF SA - Limited company with board of directors - Share capital: 39,668,399 euros - 857 802 508 RCS Nantes