Technical sheet:

MT 1335 75D ST5

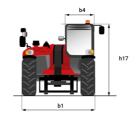


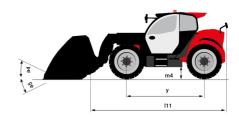


	MT 1335 75D ST5 Created on 29 April 2024 at 11:54:06	UTC
Capacities	Metric	
Max. capacity	3500 kg	
Max. lifting height	12.60 m	
Max. outreach	8.65 m	
Breakout force with bucket	7400 daN	
	7400 dal4	
Weight and dimensions	5.70 m	
Overall length to carriage	l11 5.72 m	
Length to face of forks	l2 5.72 m	
Overall length (with forks)	l1 6.92 m	
Overall width	b1 2.28 m	
Overall height	h17 2.48 m	
Wheelbase	y 2.80 m	
Ground clearance	m4 0.42 m	
Overall cab width	b4 0.95 m	
Tilt-up angle	a4 13 °	
Tilt-down angle	a5 114°	
External turning radius	Wa3 3.78 m	
External turning radius (over tyres)	Wa1 3.78 m	
Unladen weight (with forks)	9470 kg	
Overall weight	9470 kg	
Tires type	Pneumatic	
Standard tires	Alliance 400/80 - 24 - 162A8	
Forks length / width / section	I / e / s 1200 mm x 100 mm / 50 mm	
Performances	17 67 6	
Lifting	10.30 s	
Lowering	9.60 s	
Extension	14.70 s	
Retraction	9.90 s	
Crowd	3.20 s	
Dump	3.80 s	
Engine	0.000	
Engine brand	Deutz	
Engine norm	Stage V	
	TCD 2.9L	
Engine model	4 - 2924 cm ³	
Number of cylinders / Capacity of cylinders		
I.C. Engine power rating - Power	75 Hp / 55.40 kW	
Max. torque / Engine rotation	375 Nm @ 1400 rpm	
Drawbar pull (Laden)	9700 daN	
Electric circuit		
12V Battery capacity	110 Ah	
Transmission		
Transmission type	Torque converter	
Number of gears (forward / reverse)	2/2	
Max. travel speed	24.90 km/h	
Parking brake	Mechanical foot-operated parking brake	
Service brake	Hydraulic servo brake	
Hydraulics		
Hydraulic pump type	Axial piston	
Hydraulic Pressure	260 bar	
Tank capacities		
Engine oil	8.50 l	
Hydraulic oil	153 I	
Fuel tank	137 I	
Noise and vibration	1071	
Noise at driving position (LpA)	77 dB	
Noise to environment (LwA)	77 dB 104 dB	
Vibration on hands/arms		
	< 2.50 m/s²	
Miscellaneous		
Steering wheels (front / rear)	2/2	
Drive wheels (front / rear)	2/2	
Safety / Safety cab homologation	Standard EN 15000 / ROPS - FOPS level 2 cab)
Controls	JSM	

MT 1335 75D ST5 - Dimensional drawing

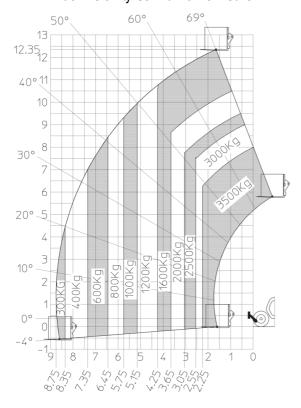




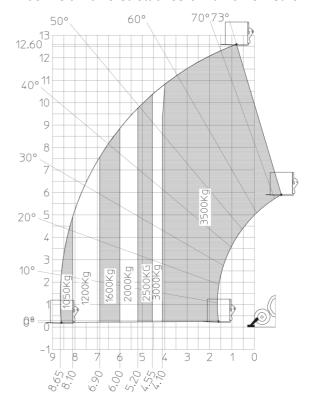


MT 1335 75D ST5 - Load chart

Machine on tyres with forks Metric



Machine on lowered stabilisers with forks Metric







Head Office

B.P. 249 - 430 rue de l'Aubinière 44150 Ancenis Cedex - France Tel: +33 (0)2 40 09 10 11 - Fax: +33 (0)2 40 09 10 97 www.manitou.com



This publication provides a description of the configuration versions and options for Manitou products, which may differ for equipment. The equipment presented in this brochure may be part of a series, as an option, or it may not be available, depending on the versions. Manitou reserves the right, at any time and without notice, to amend the specifications described and represented. The specifications provided do not bind the manufacturer. For more details, please contact your Manitou agent. This is not a contractually binding document. The presentation of the products is not contractually binding. List of specifications non-exhaustive. The logos as well as the visual identity of the company are owned by Manitou and cannot be used without authorisation. All rights reserved. The photos and diagrams contained in this brochure are only provided for consultation and information purposes.

MANITOU BF SA - Limited company with board of directors - Share capital: 39,668,399 euros - 857 802 508 RCS Nantes