Technical sheet :

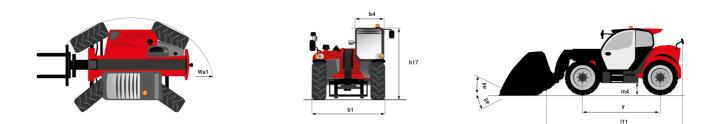
## MT 1335 H 75D ST5



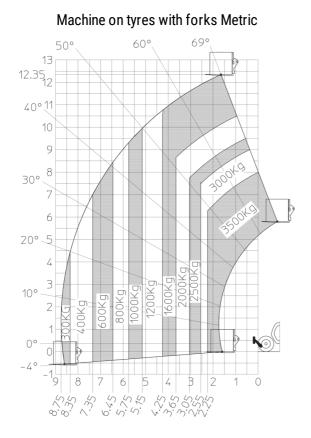


|   | MT 1335 H 75D ST5 Created on 27 April 2024 at 1:41:30 PM 010 |
|---|--|
| Capacities                                  | Metric   |
| Max. capacity                               | 3500 kg  |
| Max. lifting height                         | 12.60 m  |
| Max. outreach                               | 8.65 m   |
| Breakout force with bucket                  | 7400 daN   |
| Weight and dimensions                       |  |
| Overall length to carriage                  | l11 5.72 m   |
| Length to face of forks                     | l2 5.72 m  |
| Overall length (with forks)                 | l1 6.92 m  |
| Overall width                               | b1 2.28 m  |
| Overall height                              | h17 2.48 m   |
| Wheelbase                                   | y 2.80 m   |
| Ground clearance                            | m4 0.42 m  |
| Overall cab width                           | b4 0.95 m  |
| Tilt-up angle                               | a4 13 °  |
| Tilt-down angle                             | a5 114 °   |
| External turning radius                     | Wa3 3.78 m   |
| External turning radius (over tyres)        | Wa1 3.78 m   |
| Unladen weight (with forks)                 | 9470 kg  |
| Overall weight                              | 9470 kg  |
| Tires type                                  | Pneumatic  |
| Standard tires                              | Alliance 400/80 - 24 - 162A8                                 |
| Forks length / width / section              | I / e / s 1200 mm x 100 mm / 50 mm                           |
| Performances                                |  |
| Lifting                                     | 10.30 s  |
| Lowering                                    | 9.60 s   |
| Extension                                   | 14.70 s  |
| Retraction                                  | 9.90 s   |
| Crowd                                       | 3.20 s   |
| Dump  | 3.80 s   |
| Engine                                      |  |
| Engine brand                                | Deutz  |
| Engine norm                                 | Stage V  |
| Engine model                                | TCD 2.9L   |
| Number of cylinders / Capacity of cylinders | 4 - 2924 cm <sup>3</sup>                                     |
| I.C. Engine power rating - Power            | 75 Hp / 55.40 kW   |
| Max. torque / Engine rotation               | 375 Nm @ 1400 rpm  |
| Drawbar pull (Laden)                        | 7130 daN   |
| Electric circuit                            |  |
| 12V Battery capacity                        | 110 Ah   |
| Transmission                                |  |
| Transmission type                           | Hydrostatic  |
| Number of gears (forward / reverse)         | 2/2  |
| Max. travel speed                           | 2 / 2<br>24.90 km/h  |
| Parking brake                               | Automatic parking brake                                      |
| Service brake                               | Hydraulic servo brake  |
| Hydraulics                                  | Hydraulic servo brake  |
|   | Axial piston   |
| Hydraulic pump type                         |  |
| Hydraulic Pressure                          | 270 bar  |
| Tank capacities                             |  |
| Engine oil                                  | 8.50   |
| Hydraulic oil                               | 153  |
| Fuel tank                                   | 137  |
| Noise and vibration                         |  |
| Noise at driving position (LpA)             | 77 dB  |
| Noise to environment (LwA)                  | 104 dB   |
| Vibration on hands/arms                     | < 2.50 m/s <sup>2</sup>                                      |
| Miscellaneous                               |  |
| Steering wheels (front / rear)              | 2/2  |
| Drive wheels (front / rear)                 | 2/2  |
| Safety / Safety cab homologation            | Standard EN 15000 / ROPS - FOPS level 2 cab                  |
| Controls                                    | JSM  |

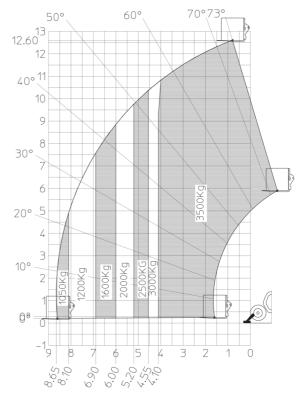
## MT 1335 H 75D ST5 - Dimensional drawing



## MT 1335 H 75D ST5 - Load chart



## Machine on lowered stabilisers with forks Metric





Head Office B.P. 249 - 430 rue de l'Aubinière 44150 Ancenis Cedex - France Tel: +33 (0)2 40 09 10 11 - Fax: +33 (0)2 40 09 10 97 www.manitou.com



This publication provides a description of the configuration versions and options for Manitou products, which may differ for equipment. The equipment presented in this brochure may be part of a series, as an option, or it may not be available, depending on the versions. Manitou reserves the right, at any time and without notice, to amend the specifications described and represented. The specifications provided do not bind the manufacturer. For more details, please contact your Manitou agent. This is not a contractually binding document. The presentation of the products is not contractually binding. List of specifications non-exhaustive. The logos as well as the visual identity of the company are owned by Manitou and cannot be used without authorisation. All rights reserved. The photos and diagrams contained in this brochure are only provided for consultation and information purposes.

MANITOU BF SA - Limited company with board of directors - Share capital: 39,668,399 euros - 857 802 508 RCS Nantes