Technical sheet :

MT 1135 H 100D

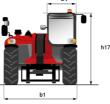


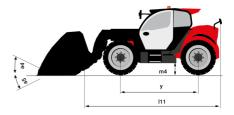


	мт 1135 н 100D Created on July 31, 2025 at 8:53 PM L
Capacities	Metric
/ax. capacity	3500 kg
lax. lifting height	10.90 m
laximum outreach	7.20 m
reakout force with bucket	6850 daN
/eight and dimensions	
verall length to carriage	l11 5.29 m
ength to face of forks	l2 5.14 m
verall length (with forks)	l1 6.34 m
verall width	b1 2.26 m
verall height	h17 2.48 m
/heelbase	y 2800 mm
round clearance	m4 0.42 m
verall cab width	b4 0.95 m
ilt-up angle	a4 13 °
ilt-down angle	a5 114 °
xternal tuming radius	Wa3 3.77 m
xternal turning radius (over tyres)	Wa1 3.77 m
nladen weight (with forks)	8660 kg
verall weight	8660 kg
ires type	Inflatable
tandard tires	Alliance 400/80 - 24 - 162A8
orks length / width / section	I / e / s 1200 mm x 100 mm x 50 mm
erformances	
ifting	7.60 s
	5.40 s
owering	
xtension	12.30 s
etraction	8.20 s
rowd	3.10 s
ump	3.60 s
ingine	
ngine brand	Deutz
ngine norm	Stage V
ngine model	TCD 3.6
umber of cylinders / Capacity of cylinders	4 - 3621 cm³
C. Engine power rating - Power	100 Hp / 74.40 kW
lax. torque / Engine rotation	410 Nm @ 1600 rpm
rawbar pull (Laden)	6900 daN
ransmission	
ransmission type	Hydrostatic
umber of gears (forward / reverse)	2/2
lax. travel speed	24.90 km/h
arking brake	Automatic parking brake
ervice brake	Hydraulic servo brake
lydraulics	
ydraulic pump type	Axial piston
lydraulic Pressure	270 bar
ank capacities	
ngine oil	10
ydraulic oil	149
; iesel Exhaust fluid (AdBlue® type)	10
uel tank	137
oise and vibration	
oise at driving position (LpA)	77 dB
oise to environment (LWA)	104 dB
bration on hands/arms	< 2.50 m/s ²
liscellaneous	× 2.30 II/S"
	2/2
teering wheels (front / rear)	
rive wheels (front / rear)	2/2 Obvided EN 15000 / Ochia DODO, FODO Isval
Safety / Cab certification	Standard EN 15000 / Cabin ROPS - FOPS level 2


MT 1135 H 100D - Dimensional drawing





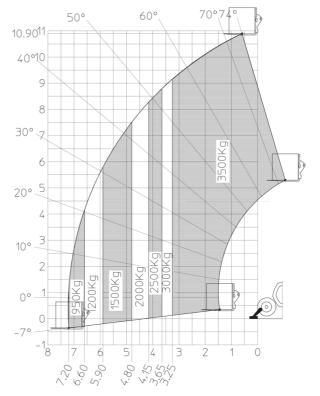


MT 1135 H 100D - Load chart

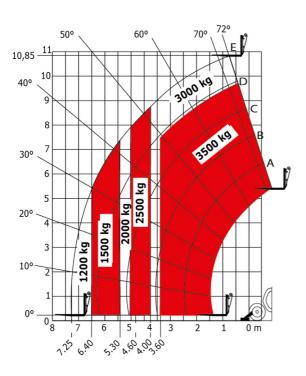


Machine on tires with forks Metric

Machine on lowered stabilisers with forks Metric



Load Chart metric





Head Office B.P. 249 - 430 rue de l'Aubinière 44150 Ancenis Cedex - France Tel: +33 (0)2 40 09 10 11 - Fax: +33 (0)2 40 09 10 97 www.manitou.com



This publication provides a description of the configuration versions and options for Manitou products, which may differ for equipment. The equipment presented in this brochure may be part of a series, as an option, or it may not be available, depending on the versions. Manitou reserves the right, at any time and without notice, to amend the specifications described and represented. The specifications provided do not bind the manufacturer. For more details, please contact your Manitou agent. This is not a contractually binding document. The presentation of the products is not contractually binding. List of specifications non-exhaustive. The logos as well as the visual identity of the company are owned by Manitou and cannot be used without authorisation. All rights reserved. The photos and diagrams contained in this brochure are only provided for consultation and information purposes.

MANITOU BF SA - Limited company with board of directors - Share capital: 39,668,399 euros - 857 802 508 RCS Nantes