Technical sheet :

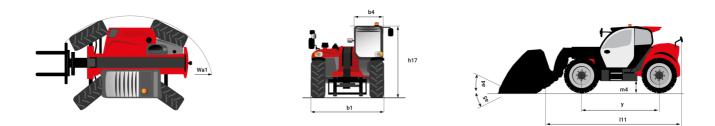
MT 1135 H 100D



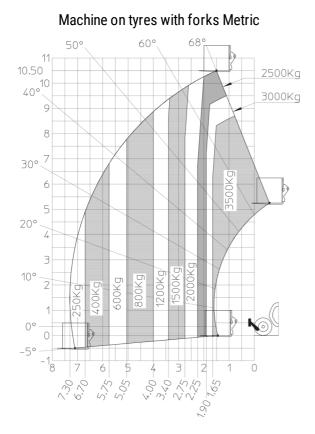


Capacities		Metric
Max. capacity		3500 kg
Max. lifting height		10.90 m
Max. outreach		7.20 m
Breakout force with bucket		6850 daN
Weight and dimensions		
Dverall length to carriage	111	5.29 m
Length to face of forks	12	5.14 m
	12	6.34 m
Dverall length (with forks)		
Dverall width	b1	2.26 m
Dverall height	h17	2.48 m
Vheelbase	у	2800 mm
Ground clearance	m4	0.42 m
)verall cab width	b4	0.95 m
ïlt-up angle	a4	13 °
Tilt-down angle	a5	114 °
ixternal turning radius	Wa3	3.77 m
external turning radius (over tyres)	Wa1	3.77 m
Inladen weight (with forks)		8360 kg
)verall weight		8360 kg
ïres type		Pneumatic
Standard tires		lliance 400/80 - 24 - 162A8
Forks length / width / section		200 mm x 100 mm / 50 mm
Performances	17 6 7 3	
ifting		7.60 s
owering		5.40 s
xtension		12.30 s
etraction		8.20 s
rowd		3.10 s
Dump		3.60 s
Engine		
ingine brand		Deutz
ingine norm		Stage V
ingine model		TCD 3.6
lumber of cylinders / Capacity of cylinders		4 - 3621 cm ³
C. Engine power rating - Power		100 Hp / 74.40 kW
fax. torque / Engine rotation		410 Nm @ 1600 rpm
Irawbar pull (Laden)		6900 daN
ransmission		oyoo dala
ransmission type		Hydrostatic
		•
umber of gears (forward / reverse)		2/2
fax. travel speed		24.90 km/h
arking brake		Automatic parking brake
ervice brake		Hydraulic servo brake
lydraulics		
lydraulic pump type		Axial piston
lydraulic Pressure		270 bar
ank capacities		
ngine oil		10
lydraulic oil		149 l
vel tank		137 I
EF tank capacity		10
loise and vibration		
loise at driving position (LpA)		77 dB
loise to environment (LwA)		104 dB
fibration on hands/arms		
		< 2.50 m/s²
Aiscellaneous		
		2/2
Steering wheels (front / rear) Drive wheels (front / rear) Safety / Safety cab homologation		2 / 2 2 / 2 EN 15000 / ROPS - FOPS level 2 cab

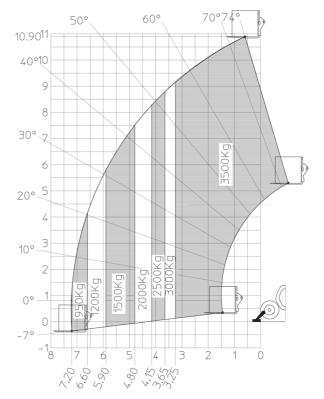
MT 1135 H 100D - Dimensional drawing



MT 1135 H 100D - Load chart



Machine on lowered stabilisers with forks Metric





Head Office B.P. 249 - 430 rue de l'Aubinière 44150 Ancenis Cedex - France Tel: +33 (0)2 40 09 10 11 - Fax: +33 (0)2 40 09 10 97 www.manitou.com



This publication provides a description of the configuration versions and options for Manitou products, which may differ for equipment. The equipment presented in this brochure may be part of a series, as an option, or it may not be available, depending on the versions. Manitou reserves the right, at any time and without notice, to amend the specifications described and represented. The specifications provided do not bind the manufacturer. For more details, please contact your Manitou agent. This is not a contractually binding document. The presentation of the products is not contractually binding. List of specifications non-exhaustive. The logos as well as the visual identity of the company are owned by Manitou and cannot be used without authorisation. All rights reserved. The photos and diagrams contained in this brochure are only provided for consultation and information purposes.

MANITOU BF SA - Limited company with board of directors - Share capital: 39,668,399 euros - 857 802 508 RCS Nantes