Technical sheet :

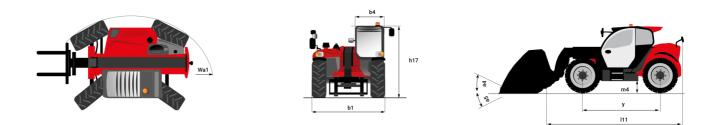
MT 1135 H 100D



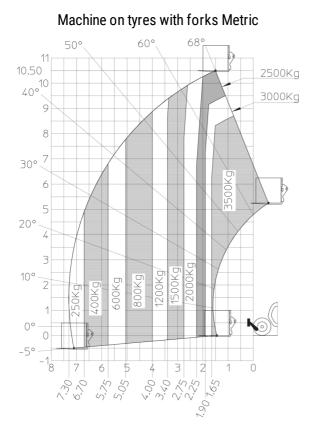


	MT 1135 H 100D Created on May 14, 2024 at 10:18:04 PM 0
Capacities	Metric
Max. capacity	3500 kg
Max. lifting height	10.90 m
Max. outreach	7.20 m
Breakout force with bucket	6850 daN
Neight and dimensions	
Overall length to carriage	l11 5.29 m
ength to face of forks	l2 5.14 m
overall length (with forks)	l1 6.34 m
)verall width	b1 2.26 m
verall height	h17 2.48 m
/heelbase	y 2800 mm
round clearance	m4 0.42 m
Iverall cab width	b4 0.95 m
ilt-up angle	a4 13 °
ilt-down angle	a5 114 °
xternal turning radius	Wa3 3.77 m
xternal turning radius (over tyres)	Wa1 3.77 m
nladen weight (with forks)	8360 kg
verall weight	8360 kg
ires type	Pneumatic
Standard tires	Alliance 400/80 - 24 - 162A8
Forks length / width / section	I / e / s 1200 mm x 100 mm / 50 mm
erformances	
ifting	7.60 s
owering	5.40 s
xtension	12.30 s
etraction	8.20 s
rowd	3.10 s
lump	3.60 s
ingine	
ingine brand	Deutz
ngine norm	Stage V
ngine model	TCD 3.6
lumber of cylinders / Capacity of cylinders	4 - 3621 cm ³
C. Engine power rating - Power	100 Hp / 74.40 kW
Ax. torque / Engine rotation	
	410 Nm @ 1600 rpm
rawbar pull (Laden)	6900 daN
ransmission	
ransmission type	Hydrostatic
umber of gears (forward / reverse)	2/2
lax. travel speed	24.90 km/h
Parking brake	Automatic parking brake
ervice brake	Hydraulic servo brake
ydraulics	
lydraulic pump type	Axial piston
lydraulic Pressure	270 bar
ank capacities	
ngine oil	10
ydraulic oil	149
uel tank	137
EF tank capacity	101
oise and vibration	
oise at driving position (LpA)	77 dB
loise to environment (LwA)	104 dB
ibration on hands/arms	< 2.50 m/s ²
And the second se	< 2.30 H/S*
teering wheels (front / rear)	2/2
rive wheels (front / rear)	2 / 2
Safety / Safety cab homologation	Standard EN 15000 / ROPS - FOPS level 2 cab

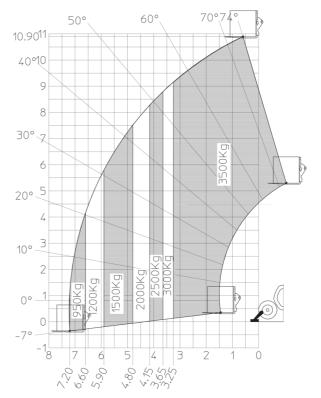
MT 1135 H 100D - Dimensional drawing



MT 1135 H 100D - Load chart



Machine on lowered stabilisers with forks Metric





www.manitou.com

This publication provides a description of the configuration versions and options for Manitou products, which may differ for equipment. The equipment presented in this brochure may be part of a series, as an option, or it may not be available, depending on the versions. Manitou reserves the right, at any time and without notice, to amend the specifications described and represented. The specifications provided do not bind the manufacturer. For more details, please contact your Manitou agent. This is not a contractually binding document. The presentation of the products is not contractually binding. List of specifications non-exhaustive. The logos as well as the visual identity of the company are owned by Manitou and cannot be used without authorisation. All rights reserved. The photos and diagrams contained in this brochure are only provided for consultation and information purposes.

MANITOU BF SA - Limited company with board of directors - Share capital: 39,668,399 euros - 857 802 508 RCS Nantes