Technical sheet:

MT 1135 H 100D

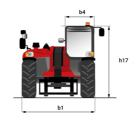


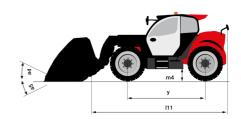


	MT 1135 H 100D Created on 4 May 2024 at 11:48:04 C
Capacities	Metric
Max. capacity	3500 kg
Max. lifting height	10.90 m
Max. outreach	7.20 m
Breakout force with bucket	6850 daN
Weight and dimensions	
Overall length to carriage	l11 5.29 m
ength to face of forks	12 5.14 m
Overall length (with forks)	I1 6.34 m
Overall width	b1 2.26 m
Overall height	h17 2.48 m
Vheelbase	
	· .
round clearance	m4 0.42 m
verall cab width	b4 0.95 m
ilt-up angle	a4 13°
ilt-down angle	a5 114°
xtemal tuming radius	Wa3 3.77 m
xternal turning radius (over tyres)	Wa1 3.77 m
nladen weight (with forks)	8360 kg
verall weight	8360 kg
ires type	Pneumatic
Standard tires	Alliance 400/80 - 24 - 162A8
orks length / width / section	I / e / s 1200 mm x 100 mm / 50 mm
erformances	
ifting	7.60 s
owering	5.40 s
xtension	12.30 s
etraction	8.20 s
rowd	3.10 s
lump	3.60 s
ingine	
ingine brand	Deutz
ingine norm	Stage V
ngine model	TCD 3.6
lumber of cylinders / Capacity of cylinders	4 - 3621 cm³
C. Engine power rating - Power	100 Hp / 74.40 kW
Aax. torque / Engine rotation	410 Nm @ 1600 rpm
	410 Milli @ 1000 Ipili 6900 daN
rawbar pull (Laden)	6900 dain
ransmission	Holosopt -
ransmission type	Hydrostatic
umber of gears (forward / reverse)	2/2
fax. travel speed	24.90 km/h
arking brake	Automatic parking brake
ervice brake	Hydraulic servo brake
ydraulics	
ydraulic pump type	Axial piston
ydraulic Pressure	270 bar
ank capacities	
ngine oil	10
ydraulic oil	149
uel tank	137
EF tank capacity	101
oise and vibration	
oise at driving position (LpA)	77 dB
oise to environment (LwA)	104 dB
ibration on hands/arms	< 2.50 m/s ²
liscellaneous	~ 2.00 m/s
nocciuncous—	2/2
tooring whools (front / roor)	
- , ,	
Steering wheels (front / rear) Drive wheels (front / rear) Safety / Safety cab homologation	2 / 2 2 / 2 Standard EN 15000 / ROPS - FOPS level 2 cab

MT 1135 H 100D - Dimensional drawing

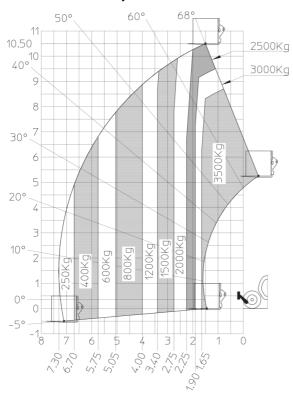




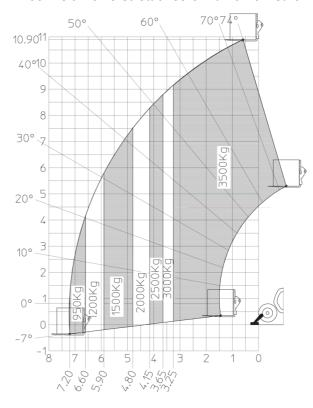


MT 1135 H 100D - Load chart

Machine on tyres with forks Metric



Machine on lowered stabilisers with forks Metric







Head Office

B.P. 249 - 430 rue de l'Aubinière 44150 Ancenis Cedex - France Tel: +33 (0)2 40 09 10 11 - Fax: +33 (0)2 40 09 10 97 www.manitou.com



This publication provides a description of the configuration versions and options for Manitou products, which may differ for equipment. The equipment presented in this brochure may be part of a series, as an option, or it may not be available, depending on the versions. Manitou reserves the right, at any time and without notice, to amend the specifications described and represented. The specifications provided do not bind the manufacturer. For more details, please contact your Manitou agent. This is not a contractually binding document. The presentation of the products is not contractually binding. List of specifications non-exhaustive. The logos as well as the visual identity of the company are owned by Manitou and cannot be used without authorisation. All rights reserved. The photos and diagrams contained in this brochure are only provided for consultation and information purposes.

MANITOU BF SA - Limited company with board of directors - Share capital: 39,668,399 euros - 857 802 508 RCS Nantes