Technical sheet:

# MT 1335 H 100D ST5

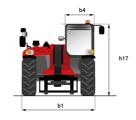


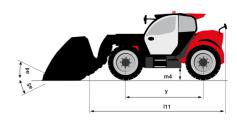


	MT 1335 H 100D ST5 Created on May 16, 2024 at 2:35:4	HO AIVI U I
Capacities	Metric	
Max. capacity	3500 kg	
Max. lifting height	12.60 m	
Max. outreach	8.65 m	
Breakout force with bucket	7400 daN	
Weight and dimensions		
Overall length to carriage	I11 5.72 m	
Length to face of forks	12 5.72 m	
Overall length (with forks)	l1 6.92 m	
Overall width	b1 2.28 m	
Overall height	h17 2.48 m	
Wheelbase	y 2.80 m	
Ground clearance	m4 0.42 m	
Overall cab width	b4 0.95 m	
Tilt-up angle	a4 13 °	
Tilt-down angle	a5 114°	
External turning radius	Wa3 3.78 m	
External turning radius (over tyres)	Wa1 3.78 m	
Unladen weight (with forks)	9470 kg	
Overall weight	9470 kg	
Tires type	Pneumatic	
Standard tires	Alliance 400/80 - 24 - 162A8	3
Forks length / width / section	I / e / s 1200 mm x 100 mm / 50 mm	
Performances		
Lifting	10.30 s	
Lowering	9.60 s	
Extension	14.70 s	
Retraction	9.90 s	
Crowd	3.20 s	
Dump	3.80 s	
Engine		
Engine brand	Deutz	
Engine norm	Stage V	
Engine model	TCD 3.6L	
Number of cylinders / Capacity of cylinders	4 - 3621 cm³	
I.C. Engine power rating - Power	100 Hp / 74.40 kW	
Max. torque / Engine rotation	410 Nm @ 1600 rpm	
Drawbar pull (Laden)	6900 daN	
Electric circuit		
12V Battery capacity	110 Ah	
Transmission		
Transmission type	Hydrostatic	
Number of gears (forward / reverse)	2/2	
Max. travel speed	24.90 km/h	
Parking brake	Automatic parking brake	
Service brake	Hydraulic servo brake	
Hydraulics	Tryaladile delle state	
Hydraulic pump type	Axial piston	
Hydraulic Pressure	270 bar	
Tank capacities	2.3 but	
Engine oil	8.50 I	
Hydraulic oil	153 I	
Fuel tank	137 I	
Noise and vibration	1371	
Noise at driving position (LpA)	77 dB	
Noise to environment (LwA)	104 dB	
Vibration on hands/arms	< 2.50 m/s <sup>2</sup>	
Miscellaneous	× 2.30 m/5	
Steering wheels (front / rear)	2/2	
Drive wheels (front / rear)	2/2	
Safety / Safety cab homologation	Standard EN 15000 / ROPS - FOPS le	el 2 cah
Controls	JSM	000
Olinois	JOIN	

## MT 1335 H 100D ST5 - Dimensional drawing

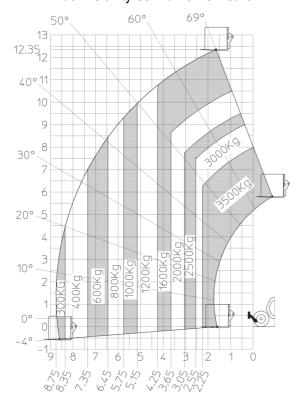




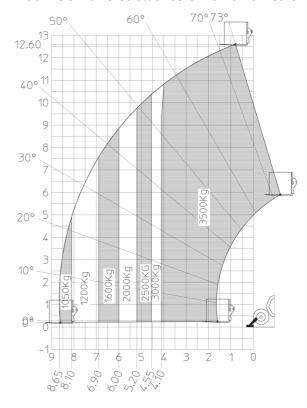


## MT 1335 H 100D ST5 - Load chart

## Machine on tyres with forks Metric



#### Machine on lowered stabilisers with forks Metric







#### **Head Office**

B.P. 249 - 430 rue de l'Aubinière 44150 Ancenis Cedex - France Tel: +33 (0)2 40 09 10 11 - Fax: +33 (0)2 40 09 10 97 www.manitou.com



This publication provides a description of the configuration versions and options for Manitou products, which may differ for equipment. The equipment presented in this brochure may be part of a series, as an option, or it may not be available, depending on the versions. Manitou reserves the right, at any time and without notice, to amend the specifications described and represented. The specifications provided do not bind the manufacturer. For more details, please contact your Manitou agent. This is not a contractually binding document. The presentation of the products is not contractually binding. List of specifications non-exhaustive. The logos as well as the visual identity of the company are owned by Manitou and cannot be used without authorisation. All rights reserved. The photos and diagrams contained in this brochure are only provided for consultation and information purposes.

MANITOU BF SA - Limited company with board of directors - Share capital: 39,668,399 euros - 857 802 508 RCS Nantes