Technical sheet:

MT 1335 H 100D ST5

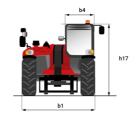


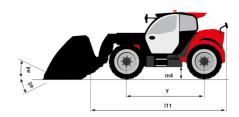


	MT 1335 H 100D ST5 Created on May 9, 2024 at 12:54:50 AM
Capacities	Metric
Max. capacity	3500 kg
Max. lifting height	12.60 m
Max. outreach	8.65 m
Breakout force with bucket	7400 daN
Weight and dimensions	7400 dain
Overall length to carriage	I11 5.72 m
Length to face of forks	12 5.72 m
Overall length (with forks)	11 6.92 m
Overall width	b1 2.28 m
Overall height	h17 2.48 m
Vheelbase	y 2.80 m
Ground clearance	m4 0.42 m
Overall cab width	b4 0.95 m
ïlt-up angle	a4 13 °
ilt-down angle	a5 114°
external turning radius	Wa3 3.78 m
external turning radius (over tyres)	Wa1 3.78 m
Inladen weight (with forks)	9470 kg
verall weight	9470 kg
ires type	Pneumatic
tandard tires	Alliance 400/80 - 24 - 162A8
orks length / width / section	I / e / s 1200 mm x 100 mm / 50 mm
Performances	17 67 6
ifting	10.30 s
owering	9.60 s
xtension	14.70 s
etraction	9.90 s
Crowd	3.20 s
Oump	3.80 s
Engine Control of the	
Engine brand	Deutz
ingine norm	Stage V
ingine model	TCD 3.6L
lumber of cylinders / Capacity of cylinders	4 - 3621 cm³
C. Engine power rating - Power	100 Hp / 74.40 kW
Max. torque / Engine rotation	410 Nm @ 1600 rpm
rawbar pull (Laden)	6900 daN
lectric circuit	
2V Battery capacity	110 Ah
ransmission	
ransmission type	Hydrostatic
umber of gears (forward / reverse)	2/2
lax. travel speed	24.90 km/h
	Automatic parking brake
arking brake	
ervice brake	Hydraulic servo brake
ydraulics	
ydraulic pump type	Axial piston
ydraulic Pressure	270 bar
ank capacities	
ngine oil	8.50 I
ydraulic oil	153 l
uel tank	137
oise and vibration	
oise at driving position (LpA)	77 dB
oise to environment (LwA)	104 dB
ibration on hands/arms	< 2.50 m/s ²
/iscellaneous	
teering wheels (front / rear)	2/2
urive wheels (front / rear)	2/2
afety / Safety cab homologation	Standard EN 15000 / ROPS - FOPS level 2 cab

MT 1335 H 100D ST5 - Dimensional drawing

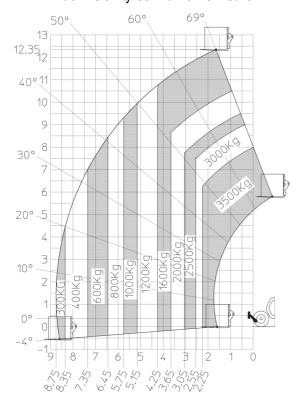




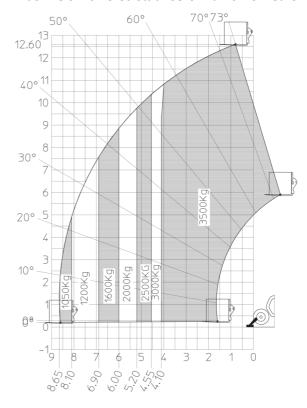


MT 1335 H 100D ST5 - Load chart

Machine on tyres with forks Metric



Machine on lowered stabilisers with forks Metric







Head Office

B.P. 249 - 430 rue de l'Aubinière 44150 Ancenis Cedex - France Tel: +33 (0)2 40 09 10 11 - Fax: +33 (0)2 40 09 10 97 www.manitou.com



This publication provides a description of the configuration versions and options for Manitou products, which may differ for equipment. The equipment presented in this brochure may be part of a series, as an option, or it may not be available, depending on the versions. Manitou reserves the right, at any time and without notice, to amend the specifications described and represented. The specifications provided do not bind the manufacturer. For more details, please contact your Manitou agent. This is not a contractually binding document. The presentation of the products is not contractually binding. List of specifications non-exhaustive. The logos as well as the visual identity of the company are owned by Manitou and cannot be used without authorisation. All rights reserved. The photos and diagrams contained in this brochure are only provided for consultation and information purposes.

MANITOU BF SA - Limited company with board of directors - Share capital: 39,668,399 euros - 857 802 508 RCS Nantes