Technical sheet:

MT 1335 HA 100D ST5

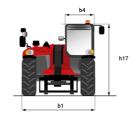


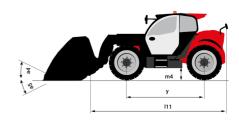


	MT 1335 HA 100D ST5 Created on June 27, 2025 at 12:05 PM C
Capacities	Metric
Max. capacity	3500 kg
Max. lifting height	12.60 m
Maximum outreach	8.65 m
Breakout force with bucket	7400 daN
Weight and dimensions	
Overall length to carriage	I11 5.72 m
Length to face of forks	12 5.72 m
Overall length (with forks)	l1 6.92 m
Overall width	b1 2.28 m
Overall height	h17 2.48 m
Wheelbase	y 2.80 m
Ground clearance	m4 0.42 m
Overall cab width	b4 0.95 m
Tilt-up angle	a4 13 °
Tilt-down angle	a5 114°
External turning radius	Wa3 3.78 m
External turning radius (over tyres)	Wa1 3.78 m
Unladen weight (with forks)	9470 kg
Overall weight	9470 kg
Tires type	Pneumatic
Standard tires	Alliance 400/80 - 24 - 162A8
Forks length / width / section	I / e / s 1200 mm x 100 mm x 50 mm
Performances	
Lifting	10.30 s
Lowering	9.60 s
Extension	14.70 s
Retraction	9.90 s
Crowd	3.20 s
Dump	3.80 s
Engine	
Engine brand	Deutz
Engine norm	Stage V
Engine model	TCD 3.6L
Number of cylinders / Capacity of cylinders	4 - 3621 cm ³
I.C. Engine power rating - Power	100 Hp / 74.40 kW
Max. torque / Engine rotation	410 Nm @ 1600 rpm
Drawbar pull (Laden)	6900 daN
Electric circuit	
12V Battery capacity	180 Ah
Transmission	
Transmission type	Hydrostatic
Number of gears (forward / reverse)	2/2
Max. travel speed	24.90 km/h
Parking brake	Automatic parking brake
Service brake	Hydraulic servo brake
Hydraulics	- Trjatano como sinte
Hydraulic pump type	Axial piston
Hydraulic Pressure	270 bar
Tank capacities	
Engine oil	8.50
Hydraulic oil	153
Fuel tank	137 I
Noise and vibration	107.1
Noise at driving position (LpA)	77 dB
Noise to environment (LWA)	77 dB 104 dB
Vibration on hands/arms	< 2.50 m/s ²
Miscellaneous	× 2.30 Hy 3
Steering wheels (front / rear)	2/2
Drive wheels (front / rear)	2/2
Safety / Cab certification	Standard EN 15000 / Cabin ROPS - FOPS level 2
·	
Controls	JSM

MT 1335 HA 100D ST5 - Dimensional drawing

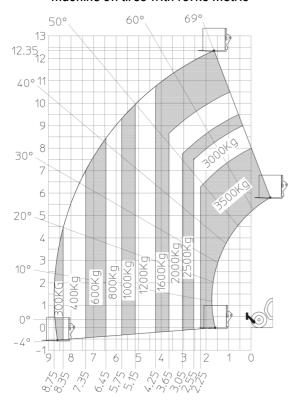




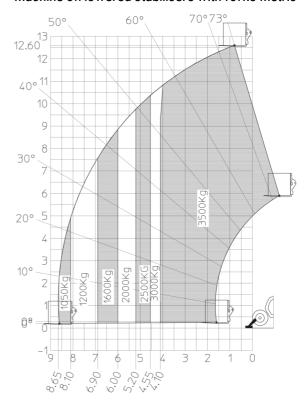


MT 1335 HA 100D ST5 - Load chart

Machine on tires with forks Metric



Machine on lowered stabilisers with forks Metric







Head Office

B.P. 249 - 430 rue de l'Aubinière 44150 Ancenis Cedex - France Tel: +33 (0)2 40 09 10 11 - Fax: +33 (0)2 40 09 10 97 www.manitou.com



This publication provides a description of the configuration versions and options for Manitou products, which may differ for equipment. The equipment presented in this brochure may be part of a series, as an option, or it may not be available, depending on the versions. Manitou reserves the right, at any time and without notice, to amend the specifications described and represented. The specifications provided do not bind the manufacturer. For more details, please contact your Manitou agent. This is not a contractually binding document. The presentation of the products is not contractually binding. List of specifications non-exhaustive. The logos as well as the visual identity of the company are owned by Manitou and cannot be used without authorisation. All rights reserved. The photos and diagrams contained in this brochure are only provided for consultation and information purposes.

MANITOU BF SA - Limited company with board of directors - Share capital: 39,668,399 euros - 857 802 508 RCS Nantes