Technical sheet:

MT 1335 100D ST5

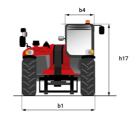


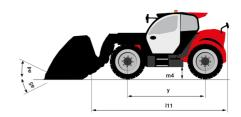


	MT 1335 100D ST5 Created on May 7, 2024 at 3:14:28 AM
Capacities	Metric
Max. capacity	3500 kg
fax. lifting height	12.60 m
ax. outreach	8.65 m
reakout force with bucket	7400 daN
leight and dimensions	
verall length to carriage	l11 5.72 m
ength to face of forks	l2 5.72 m
verall length (with forks)	l1 6.92 m
verall width	b1 2.28 m
verall height	h17 2.48 m
heelbase	y 2.80 m
round clearance	m4 0.42 m
verall cab width	
It-up angle	a4 13 °
It-down angle	a5 114 °
cternal turning radius	Wa3 3.78 m
xternal turning radius (over tyres)	Wa1 3.78 m
nladen weight (with forks)	9470 kg
verall weight	9470 kg
res type	Pneumatic
andard tires	Alliance 400/80 - 24 - 162A8
orks length / width / section	I / e / s 1200 mm x 100 mm / 50 mm
erformances	
fting	10.30 s
owering	9.60 s
etension	14.70 s
etraction	9.90 s
rowd	3.20 s
ump	3.80 s
ngine	
ngine brand	Deutz
ngine norm	Stage V
ngine model	TCD 3.6L
umber of cylinders / Capacity of cylinders	4 - 3621 cm ³
C. Engine power rating - Power	100 Hp / 74.40 kW
ax. torque / Engine rotation	410 Nm @ 1600 rpm
rawbar pull (Laden)	9700 daN
ectric circuit	7700 dain
2V Battery capacity	110 Ah
ansmission	TIVAII
	T
ansmission type	Torque converter
umber of gears (forward / reverse)	2/2
ax. travel speed	24.90 km/h
arking brake	Mechanical foot-operated parking brake
rvice brake	Hydraulic servo brake
ydraulics	
ydraulic pump type	Axial piston
rdraulic Pressure	260 bar
ink capacities	
gine oil	8.50 I
draulic oil	153 I
el tank	137
oise and vibration	
oise at driving position (LpA)	77 dB
oise to environment (LwA)	104 dB
bration on hands/arms	< 2.50 m/s ²
iscellaneous	× 2.00 III/S
eering wheels (front / rear)	2/2
ive wheels (front / rear)	2/2
afety / Safety cab homologation	Standard EN 15000 / ROPS - FOPS level 2 cab

MT 1335 100D ST5 - Dimensional drawing

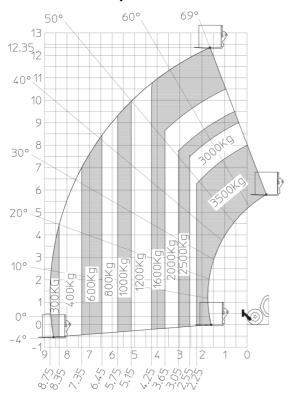




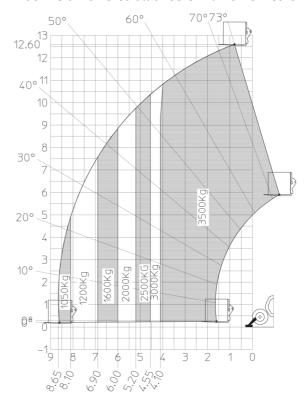


MT 1335 100D ST5 - Load chart

Machine on tyres with forks Metric



Machine on lowered stabilisers with forks Metric







Head Office

B.P. 249 - 430 rue de l'Aubinière 44150 Ancenis Cedex - France Tel: +33 (0)2 40 09 10 11 - Fax: +33 (0)2 40 09 10 97 www.manitou.com



This publication provides a description of the configuration versions and options for Manitou products, which may differ for equipment. The equipment presented in this brochure may be part of a series, as an option, or it may not be available, depending on the versions. Manitou reserves the right, at any time and without notice, to amend the specifications described and represented. The specifications provided do not bind the manufacturer. For more details, please contact your Manitou agent. This is not a contractually binding document. The presentation of the products is not contractually binding. List of specifications non-exhaustive. The logos as well as the visual identity of the company are owned by Manitou and cannot be used without authorisation. All rights reserved. The photos and diagrams contained in this brochure are only provided for consultation and information purposes.

MANITOU BF SA - Limited company with board of directors - Share capital: 39,668,399 euros - 857 802 508 RCS Nantes