Technical sheet:

MT 625 E



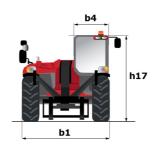


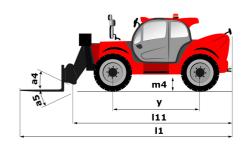


	MT 625 E Created on May 2, 2024 at 11:08:45
Capacities	Metric
lax. capacity	2500 kg
ax. lifting height	5.85 m
ax. outreach	3.40 m
eakout force with bucket	3770 daN
eight and dimensions	
verall length to carriage	l11 3.83 m
ength to face of forks	l2 3.90 m
verall length (with forks)	l1 5.09 m
verall width	b1 1.81 m
verall height	h17 1.92 m
heelbase	y 2.30 m
round clearance	m4 0.33 m
verall cab width	b4 0.79 m
ilt-up angle	a4 12°
It-down angle	a5 117°
kternal turning radius (over tyres)	Wa1 3.31 m
verall weight	4800 kg
	Pneumatic
ires type	CAMSO SKS532 12-16.5
tandard tires	
orks length / width / section	I / e / s 1200 mm x 125 mm / 45 mm
erformances	44.40
ifting	11.10 s
owering	8 s
xtension	7.70 s
etraction	7.40 s
rowd	4.45 s
итр	4.30 s
ngine	
lax. torque	200 Nm
rawbar pull (Laden)	2090 daN
lectric circuit	
attery voltage / capacity	12 V / 246 Ah
2V Battery capacity	110 Ah
ngine/Battery	
attery technology	Lithium-ion
attery capacity	246 Ah
attery nominal voltage	100 V
attery energy	25 kWh
rive motor power	14 kW
ydraulic motor power	25 kW
n-board Charger Power / Phase / Current	3 kW / Single-phase or three-phase / A
ransmission	
ransmission type	Electrical
umber of gears (forward / reverse)	1/1
ax. travel speed	16 km/h
arking brake	SAHR
ervice brake	Hydraulic
ydraulics	
ydraulic pump type	Gear pump
ydraulic flow / Pressure	78 l/min-235 bar
ank capacities	70 i/miil*233 bai
ydraulic oil	66
oise and vibration	001
	70.40
oise at driving position (LpA)	72 dB
oise to environment (LwA)	92 dB
ibration on hands/arms	< 2.50 m/s²
Aiscellaneous	
teering wheels (front / rear)	2/2

MT 625 e - Dimensional drawing

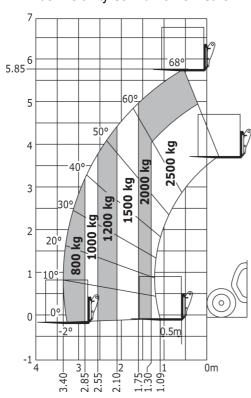






MT 625 e - Load chart

Machine on tyres with forks Metric







Head Office

B.P. 249 - 430 rue de l'Aubinière 44150 Ancenis Cedex - France Tel: +33 (0)2 40 09 10 11 - Fax: +33 (0)2 40 09 10 97 www.manitou.com



This publication provides a description of the configuration versions and options for Manitou products, which may differ for equipment. The equipment presented in this brochure may be part of a series, as an option, or it may not be available, depending on the versions. Manitou reserves the right, at any time and without notice, to amend the specifications described and represented. The specifications provided do not bind the manufacturer. For more details, please contact your Manitou agent. This is not a contractually binding document. The presentation of the products is not contractually binding. List of specifications non-exhaustive. The logos as well as the visual identity of the company are owned by Manitou and cannot be used without authorisation. All rights reserved. The photos and diagrams contained in this brochure are only provided for consultation and information purposes.

MANITOU BF SA - Limited company with board of directors - Share capital: 39,668,399 euros - 857 802 508 RCS Nantes