Technical sheet:

## MT 625 E



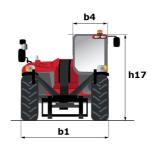


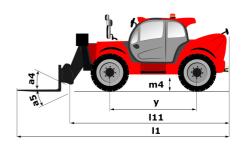


	MT 625 E Created on 04 May 2024 at 20	MT 625 E Created on 04 May 2024 at 20:54:14 UT	
Capacities	Metric		
Max. capacity	2500 kg		
Max. lifting height	5.85 m		
Max. outreach	3.40 m		
Breakout force with bucket	3770 daN		
Weight and dimensions			
Overall length to carriage	l11 3.83 m		
ength to face of forks	12 3.90 m		
Overall length (with forks)	I1 5.09 m		
Overall width	b1 1.81 m		
Overall height	h17 1.92 m		
Vheelbase	y 2.30 m		
Ground clearance	m4 0.33 m		
Overall cab width	b4 0.79 m		
Tilt-up angle	a4 12 °		
ilt-down angle	a5 117°		
External turning radius (over tyres)	Wa1 3.31 m		
Overall weight	4800 kg		
Fires type	Pneumatic		
Standard tires	CAMSO SKS532 12-16.5		
Forks length / width / section	I / e / s 1200 mm x 125 mm / 45 m	m	
Performances			
ifting	11.10 s		
owering	8 s		
xtension	7.70 s		
etraction	7.40 s		
crowd	4.45 s		
Dump	4.30 s		
Engine			
Max. torque	200 Nm		
Drawbar pull (Laden)	2090 daN		
Electric circuit			
Battery voltage / capacity	12 V / 246 Ah		
2V Battery capacity	110 Ah		
ingine/Battery			
Battery technology	Lithium-ion		
lattery capacity	246 Ah		
lattery nominal voltage	100 V		
lattery energy	25 kWh		
Prive motor power	14 kW		
lydraulic motor power	25 kW		
On-board Charger Power / Phase / Current	3 kW / Single-phase or three-pha	se / AC	
ransmission	o kir y olingio pilado di alloc pila	00 / 110	
ransmission type	Electrical		
	1/1		
lumber of gears (forward / reverse)	17 / 16 km/h		
fax. travel speed	SAHR		
arking brake			
ervice brake	Hydraulic		
ydraulics			
lydraulic pump type	Gear pump		
ydraulic flow / Pressure	78 l/min-235 bar		
ank capacities			
ydraulic oil	66 I		
oise and vibration			
oise at driving position (LpA)	72 dB		
loise to environment (LwA)	92 dB		
fibration on hands/arms	< 2.50 m/s²		
Miscellaneous			
Steering wheels (front / rear)	2/2		
Drive wheels (front / rear)	2/2		

## MT 625 e - Dimensional drawing

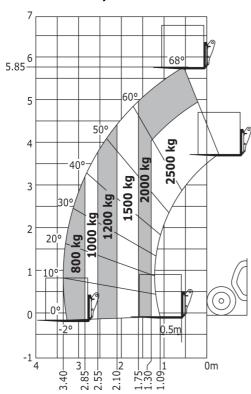






MT 625 e - Load chart

Machine on tyres with forks Metric







## **Head Office**

B.P. 249 - 430 rue de l'Aubinière 44150 Ancenis Cedex - France Tel: +33 (0)2 40 09 10 11 - Fax: +33 (0)2 40 09 10 97 www.manitou.com



This publication provides a description of the configuration versions and options for Manitou products, which may differ for equipment. The equipment presented in this brochure may be part of a series, as an option, or it may not be available, depending on the versions. Manitou reserves the right, at any time and without notice, to amend the specifications described and represented. The specifications provided do not bind the manufacturer. For more details, please contact your Manitou agent. This is not a contractually binding document. The presentation of the products is not contractually binding. List of specifications non-exhaustive. The logos as well as the visual identity of the company are owned by Manitou and cannot be used without authorisation. All rights reserved. The photos and diagrams contained in this brochure are only provided for consultation and information purposes.

MANITOU BF SA - Limited company with board of directors - Share capital: 39,668,399 euros - 857 802 508 RCS Nantes