Technical sheet:

MT 625 E



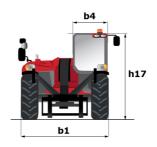


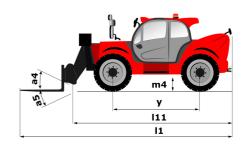


	MT 625 E Created on 02 Ma	y 2024 at 06:20:40 UTC
Capacities		Metric
Max. capacity	2	500 kg
Max. lifting height		5.85 m
Max. outreach		3.40 m
Breakout force with bucket	37	70 daN
Weight and dimensions		
Overall length to carriage	l11 :	3.83 m
Length to face of forks		3.90 m
Overall length (with forks)		5.09 m
Overall width		.81 m
Overall height		.92 m
Wheelbase		2.30 m
Ground clearance	·	0.33 m
Overall cab width		0.79 m
Tilt-up angle	a4	12 °
Tilt-down angle		117 °
External turning radius (over tyres)		3.31 m
Overall weight		800 kg
Tires type		eumatic
Standard tires		KS532 12-16.5
Forks length / width / section	I / e / s 1200 mm x	125 mm / 45 mm
Performances		
Lifting	1	1.10 s
Lowering		8 s
Extension		7.70 s
Retraction		7.40 s
Crowd		4.45 s
Dump		4.30 s
Engine		
Max. torque	2	00 Nm
Drawbar pull (Laden)	20	90 daN
Electric circuit		
Battery voltage / capacity	12 V	/ / 246 Ah
12V Battery capacity	1	10 Ah
Engine/Battery		
Battery technology	Lit	nium-ion
Battery capacity	2	.46 Ah
Battery nominal voltage		100 V
Battery energy		5 kWh
Drive motor power		14 kW
Hydraulic motor power		25 kW
On-board Charger Power / Phase / Current		se or three-phase / AC
Transmission	o kii / olligie pilo	se of three phase / 70
Transmission type	5	ectrical
		1/1
Number of gears (forward / reverse)		
Max. travel speed		6 km/h
Parking brake		SAHR
Service brake	H	ydraulic
Hydraulics		
Hydraulic pump type		ar pump
Hydraulic flow / Pressure	78 l/r	nin-235 bar
Tank capacities		
Hydraulic oil		66 I
Noise and vibration		
Noise at driving position (LpA)		72 dB
Noise to environment (LwA)		92 dB
Vibration on hands/arms	< 2	.50 m/s²
Miscellaneous		
Steering wheels (front / rear)		2/2
Drive wheels (front / rear)		2/2

MT 625 e - Dimensional drawing

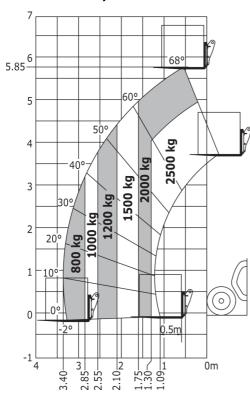






MT 625 e - Load chart

Machine on tyres with forks Metric







Head Office

B.P. 249 - 430 rue de l'Aubinière 44150 Ancenis Cedex - France Tel: +33 (0)2 40 09 10 11 - Fax: +33 (0)2 40 09 10 97 www.manitou.com



This publication provides a description of the configuration versions and options for Manitou products, which may differ for equipment. The equipment presented in this brochure may be part of a series, as an option, or it may not be available, depending on the versions. Manitou reserves the right, at any time and without notice, to amend the specifications described and represented. The specifications provided do not bind the manufacturer. For more details, please contact your Manitou agent. This is not a contractually binding document. The presentation of the products is not contractually binding. List of specifications non-exhaustive. The logos as well as the visual identity of the company are owned by Manitou and cannot be used without authorisation. All rights reserved. The photos and diagrams contained in this brochure are only provided for consultation and information purposes.

MANITOU BF SA - Limited company with board of directors - Share capital: 39,668,399 euros - 857 802 508 RCS Nantes