Technical sheet :

# TMT-X 25 S K

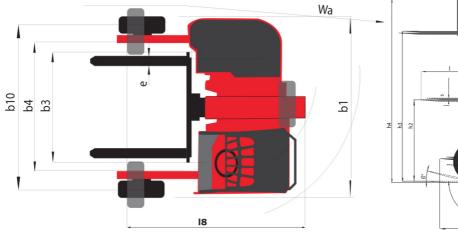


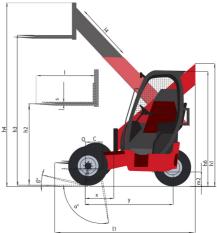


		TMT-X 25 S
	Technical characteristics	
1.1	Manufacturer	
1.2	Model Name	
1.2.1	Reach out equipment	
1.3	Power source	
1.4	Operator type	
1.5	Max. capacity	Q
1.6	Load center of gravity	c
1.8	Load distance, centre of drive axle to fork	x
1.9	Wheelbase	У
	Weight	
2.1	Service weight	
	Wheels	
3.1	Tires type	
3.2	Dimensions of front wheels	
3.3	Dimensions of rear wheels	
3.5	Number of front wheels / rear wheels	
3.5.2	Drive wheels (front / rear)	
3.6	Front wheel gauge	b10
	Dimensions	
4.2	Height telescopic boom lowered	h1
4.3	Mast free lift	h2
4.4	Max. lifting height	h3
4.5	Height telescopic boom extended	h4
4.7	Height of overhead guard (cabin)	h6
4.19	Overall length	11
4.21	Overall width	b1
4.22	Forks section / width / length	s / e / l
4.23	Fork carriage ISO 2328 (class/form) A/B	
4.24	Fork carriage width	b3
4.26	Distance between wheel arms/loading surfaces	b4
4.28	Max. outreach	
4.32	Ground clearance at centre of wheelbase	m2
4.35	Turning radius	Wa
	Performances	
5.1	Travel speed (laden / unladen)	
5.7	Gradeability (laden / unladen)	
5.10	Service brake	
5.11	Transmission type	
	Engine	
7.1	Engine brand / norm	
7.2	Engine power according to ISO 1585	
7.3	Rated speed	
7.4	Number of cylinders / Capacity of cylinders	
	Miscellaneous	
8.2	Working hydraulic pressure for attachments	
8.3	Oil flow rate for attachments	
8.4	Sound level at the driver's ear according to DIN 12 053	

X 25	SK	Created on May 14, 2024 at 11.41.49 AM 010
		Metric
		Manitou
		TMT-X 25 S K
		Telescopic boom
		Diesel
		Seated
Q		2500 kg
C		500 mm
х		-505 mm
у		1651 mm
		0(15)
		2615 kg
		Pneumatic
		10 x 16.5
		10 x 16,5
		2 / 1
		2 / 1
b10		2072 mm
h1		2285 mm
h2		1700 mm
h3		3415 mm
h4		3915 mm
h6		2203 mm
1		2790 mm
b1		2348 mm
s / e /	1	40 mm x 122 mm x 1200 mm
		2A
b3		1270 mm
b4		1520 mm
		1310 mm
m2		290 mm
Wa		3072 mm
		11 km/h - 11 km/h
		25 % / 35 %
		Hydraulic
		Hydrostatic
		Kubota - China IV, Stage IIIB
		36.50 kW
		2700 rpm
		4 - 2400 cm <sup>3</sup>
		270 bar
		50 l/min
		81 dB

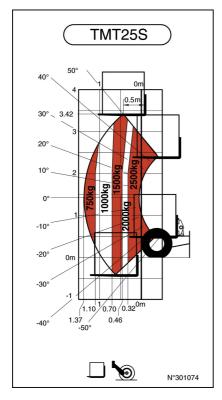
## TMT-X 25 S K - Dimensional drawing



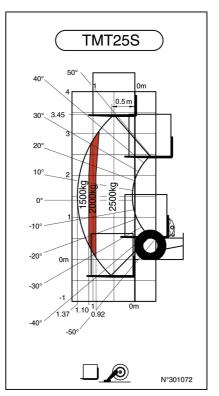


#### TMT-X 25 S K - Load chart

#### Machine on tyres with forks Metric



### Machine on stabilisers with forks Metric





Head Office B.P. 249 - 430 rue de l'Aubinière 44150 Ancenis Cedex - France Tel: +33 (0)2 40 09 10 11 - Fax: +33 (0)2 40 09 10 97 www.manitou.com



This publication provides a description of the configuration versions and options for Manitou products, which may differ for equipment. The equipment presented in this brochure may be part of a series, as an option, or it may not be available, depending on the versions. Manitou reserves the right, at any time and without notice, to amend the specifications described and represented. The specifications provided do not bind the manufacturer. For more details, please contact your Manitou agent. This is not a contractually binding document. The presentation of the products is not contractually binding. List of specifications non-exhaustive. The logos as well as the visual identity of the company are owned by Manitou and cannot be used without authorisation. All rights reserved. The photos and diagrams contained in this brochure are only provided for consultation and information purposes.

MANITOU BF SA - Limited company with board of directors - Share capital: 39,668,399 euros - 857 802 508 RCS Nantes