Technical sheet :

# TMT-X 25 S K





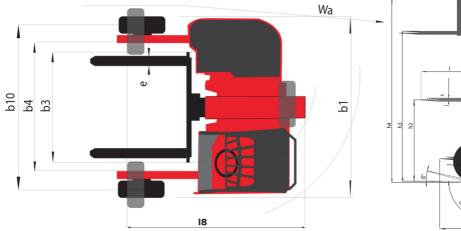
	Technical characteristics	
1.1	Manufacturer	
1.2	Model Name	
1.2.1	Reach out equipment	
1.3	Power source	
1.4	Operator type	
1.5	Max. capacity	
1.6	Load center of gravity	
1.8	Load distance, centre of drive axle to fork	
1.9	Wheelbase	
	Weight	
2.1	Service weight	
2	Wheels	- 6
3.1	Tires type	
3.2	Dimensions of front wheels	
3.3	Dimensions of rear wheels	
3.5	Number of front wheels / rear wheels	
3.5.2	Drive wheels (front / rear)	
3.6	Front wheel gauge	
3.0	Dimensions	
4.2	Height telescopic boom lowered	
4.2	- ·	
	Mast free lift	
4.4	Max. lifting height	
4.5	Height telescopic boom extended	
4.7	Height of overhead guard (cabin)	
4.19	Overall length	
4.21	Overall width	
4.22	Forks section / width / length	
4.23	Fork carriage ISO 2328 (class/form) A/B	
4.24	Fork carriage width	
4.26	Distance between wheel arms/loading surfaces	
4.28	Max. outreach	
4.32	Ground clearance at centre of wheelbase	
4.35	Tuming radius	
	Performances	
5.1	Travel speed (laden / unladen)	
5.7	Gradeability (laden / unladen)	
5.10	Service brake	
5.11	Transmission type	_
	Engine	
7.1	Engine brand / norm	
7.2	Engine power according to ISO 1585	
7.3	Rated speed	
7.4	Number of cylinders / Capacity of cylinders	_
	Miscellaneous	
8.2	Working hydraulic pressure for attachments	
8.3	Oil flow rate for attachments	
8.4	Sound level at the driver's ear according to DIN 12 053	

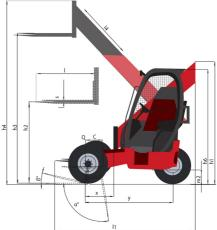
тмт-х 25 5 к Created on 8 May 2024 at 22:58:39 UTC			
	Metric		
	Manitou		
	TMT-X 25 S K		
	Telescopic boom		
	Diesel		
	Seated		
Q	2500 kg		
С	500 mm		
x	-505 mm		
у	1651 mm		
	2615 kg		
	Pneumatic		
	10 x 16.5		
	10 x 16,5		
	2 / 1		
	2 / 1		
b10	2072 mm		
h1	2285 mm		
h2	1700 mm		
h3	3415 mm		
h4	3915 mm		
h6	2203 mm		
1	2790 mm		
b1	2348 mm		
s / e / l	40 mm x 122 mm x 1200 mm		
	2A		
b3	1270 mm		
b4	1520 mm		
	1310 mm		
m2	290 mm		
Wa	3072 mm		
	11 km/h - 11 km/h		
	25 % / 35 %		
	Hydraulic		
	Hydrostatic		

Kubota - China IV, Stage IIIB 36.50 kW 2700 rpm 4 - 2400 cm<sup>3</sup>

> 270 bar 50 l/min 81 dB

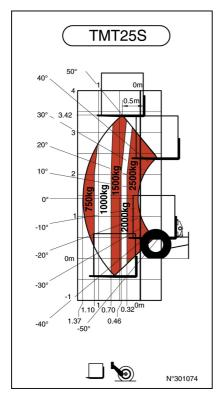
## TMT-X 25 S K - Dimensional drawing



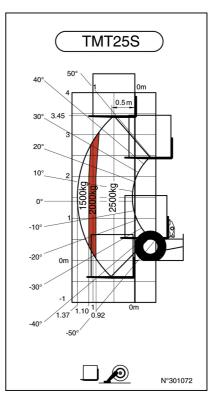


### TMT-X 25 S K - Load chart

#### Machine on tyres with forks Metric



## Machine on stabilisers with forks Metric





Head Office B.P. 249 - 430 rue de l'Aubinière 44150 Ancenis Cedex - France Tel: +33 (0)2 40 09 10 11 - Fax: +33 (0)2 40 09 10 97 www.manitou.com



This publication provides a description of the configuration versions and options for Manitou products, which may differ for equipment. The equipment presented in this brochure may be part of a series, as an option, or it may not be available, depending on the versions. Manitou reserves the right, at any time and without notice, to amend the specifications described and represented. The specifications provided do not bind the manufacturer. For more details, please contact your Manitou agent. This is not a contractually binding document. The presentation of the products is not contractually binding. List of specifications non-exhaustive. The logos as well as the visual identity of the company are owned by Manitou and cannot be used without authorisation. All rights reserved. The photos and diagrams contained in this brochure are only provided for consultation and information purposes.

MANITOU BF SA - Limited company with board of directors - Share capital: 39,668,399 euros - 857 802 508 RCS Nantes