Technical sheet:

MLT-X 741 T LSU





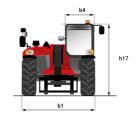
	MLT-X 741 T LSU Cre	MLT-X 741 T LSU Created on 4 May 2024 at 05:54:11 UTC	
Capacities		Metric	
Max. capacity	Q	4100 kg	
Max. lifting height	h3	6.90 m	
Max. outreach		3.90 m	
Reach at max. height		1 m	
Breakout force with bucket		6825 daN	
Weight and dimensions		0020 dui1	
Unladen weight (with forks)		7450 kg	
Ground clearance	m4	0.44 m	
Wheelbase		2.81 m	
	y 111		
Overall length to carriage (with hitch)	""	4.99 m	
Front overhang		1.19 m	
Overall width	b1	2.40 m	
Overall cab width	b4	0.98 m	
Overall height	h17	2.30 m	
Tilt-down angle	a5	134 °	
Tilt-up angle	a4	13 °	
External turning radius (over tyres)	Wa1	3.86 m	
Standard tires	· · · · · · · · · · · · · · · · · · ·	Firestone - R8000 UT - 460/70 R24 159A8	
Performances			
Lifting		8.10 s	
Lowering		6.20 s	
Extension		8.40 s	
Retraction		6.80 s	
Crowd		3.80 s	
Dump		3.20 s	
Engine		5.25 5	
Engine brand		Perkins	
Engine norm		Stage IIIA	
Engine model		1104D-44 T	
Number of cylinders - Capacity of cylinders		4 - 4400 cm ³	
I.C. Engine power rating / Power		101 Hp / 74.50 kW	
Max. torque / Engine rotation		410 Nm @1600 rpm	
Drawbar pull (Laden)		8200 daN	
Reversible fan		Standard	
Engine cooling system	3 rai	diators water + intercooler + transmission oil	
Transmission			
Transmission type		Torque converter	
Gearbox		Powershuttle	
Number of gears (forward / reverse)		4 / 4	
Max. travel speed (may vary according to applicable regulations)		35 km/h	
Differential lock		Limited slip differential on front axle	
Parking brake		Mechanical hand-operated parking brake	
Service brake	Oil-i	mmersed multi-discs braking on front & rear axles	
Hydraulics			
Hydraulic flow - Pressure		108 I/min - 270 bar	
Flow sharing distributor		Standard	
Tank capacities			
Hydraulic oil		135	
Fuel tank		142 I	
Noise and vibration			
Noise at driving position (LpA) tested following NF EN 12053 norm		76 dB	
		104 dB	
Noise to environment (LwA) Vibration to whole hand/arm			
		< 2.50 m/s²	
Miscellaneous			
Tractor homologation		Tractor homologation	
Safety cab homologation		ROPS - FOPS level 2 cab	
Controls		JSM	

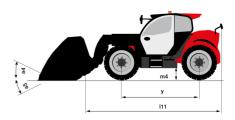
Optional tires tab

Optional tires	0	verall height	Overall width
ALLIANCE - A580 - 460/70 R24 159A8		2.30 m	2.40 m
NOKIAN - TRI STEEL - 460/65 R24 156A8		2.27 m	2.38 m
MICHELIN - XMCL - 460/70 R24 159A8		2.28 m	2.38 m
MICHELIN - XMCL - 500/70 R24 164A8		2.30 m	2.41 m

MLT-X 741 T LSU - Dimensional drawing

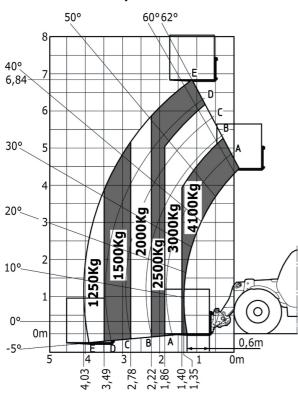






MLT-X 741 T LSU - Load chart

Machine on tyres with forks Metric







Head Office

B.P. 249 - 430 rue de l'Aubinière 44150 Ancenis Cedex - France Tel: +33 (0)2 40 09 10 11 - Fax: +33 (0)2 40 09 10 97 www.manitou.com



This publication provides a description of the configuration versions and options for Manitou products, which may differ for equipment. The equipment presented in this brochure may be part of a series, as an option, or it may not be available, depending on the versions. Manitou reserves the right, at any time and without notice, to amend the specifications described and represented. The specifications provided do not bind the manufacturer. For more details, please contact your Manitou agent. This is not a contractually binding document. The presentation of the products is not contractually binding. List of specifications non-exhaustive. The logos as well as the visual identity of the company are owned by Manitou and cannot be used without authorisation. All rights reserved. The photos and diagrams contained in this brochure are only provided for consultation and information purposes.

MANITOU BF SA - Limited company with board of directors - Share capital: 39,668,399 euros - 857 802 508 RCS Nantes