Technical sheet :

# **TMT 275 Y ST5**



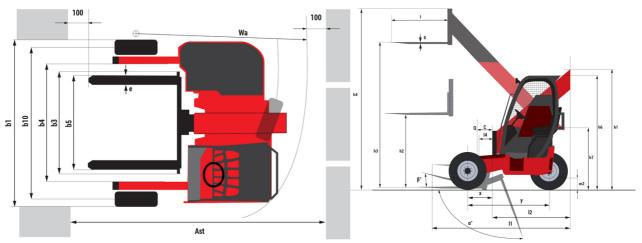


TMT 275 Y ST5 Created on August 12, 2025 at 9:23 PM UTC
---

		IMI 275
	Technical characteristics	
1.1	Manufacturer	
1.2	Model Name	
1.2.1	Reach out equipment	
1.3	Power source	
1.4	Operator type	
1.5	Max. capacity	C
1.6	Load center of gravity	
1.8	Load distance, centre of drive axle to fork	x
1.9	Wheelbase	)
1.5	Weight	,
2.1	Service weight	
2.1	Wheels	
3.1		
3.1	Tires type Dimensions of front wheels	
3.3	Dimensions of rear wheels	
3.5	Number of front wheels / rear wheels	
3.5.2	Drive wheels (front / rear)	L 1
3.6	Front wheel gauge	b1
14	Dimensions	
4.1	Mast/fork carriage tilt, forward	C
4.1.1	Mast/fork carriage tilt, backward	Ê
4.2	Height telescopic boom lowered	h
4.3	Mast free lift	h
4.4	Max. lifting height	h:
4.5	Height telescopic boom extended	h
4.7	Height of overhead guard (cabin)	h
4.8	Seat height/stand height	h
4.19	Overall length	ľ
4.20	Length to face of forks	Ľ
4.21	Overall width	b
4.22	Forks section / width / length	s / e
4.23	Fork carriage ISO 2328 (class/form) A/B	
4.24	Fork carriage width	b
4.26	Distance between support arms	b
4.26	Distance between wheel arms/loading surfaces	b
4.28	Maximum outreach	
4.32	Ground clearance at centre of wheelbase	m
4.33	Aisle Width for pallets 1000 x 1200 crossways	A
4.34	Aisle width for 800 x 1200 pallet lengthways	A
4.35	Turning radius	W
	Performances	
5.1	Travel speed (laden / unladen)	
5.2	Lifting speed (laden / unladen)	
5.3	Lowering speed (laden / unladen)	
5.9	Acceleration time (laden / unladen)	
5.10	Service brake	
	Engine	
7.1	Engine brand / norm / model	
7.2	I.C. Engine power rating	
7.3	Rated speed	
7.4	Number of cylinders / Capacity of cylinders	
	Miscellaneous	
8.1	Type of drive control	
8.2	Working hydraulic pressure for attachments	
8.3	Oil flow rate for attachments	
8.4	Measured/guaranteed mean noise level at the ear of the operator	

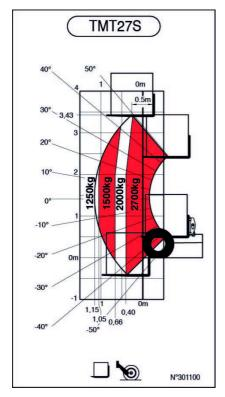
5 Y ST5	Created on August 12, 2025 at 9:23 PM UTC
	Metric
	MANITOU
	TMT 27S Y ST5
	Telescopic boom
	Diesel
	Seated
Q	2700 kg
С	500 mm
x	-775 mm
у	1921 mm
	2720 kg
	2720 kg
	Pneumatic
	10x16,5
	10x16,5
	2 / 1
	2 / 1
b10	2072 mm
α	100 °
β	12 °
h1	2240 mm
h2	1440 mm
h3	3380 mm
h4 h6	3925 mm 2200 mm
h7	1220 mm
11	2790 mm
12	1590 mm
b1	2350 mm
/ e / l	40 mm x 125 mm x 1200 mm
	FEM 2A
b3	1270 mm
b5	1267 mm
b4	1519 mm
	1310 mm
m2	290 mm
Ast	3840 mm
Ast	3840 mm
Wa	3215 mm
	11.80 km/h - 11.50 km/h
	0.25 m/s / 0.27 m/s
	0.29 m/s / 0.32 m/s
	4 s / 3.50 s
	Hydraulic brakes by loss of pressure
	,, ,,
	Yanmar - Stage V / 3TNV 86 CT
	31 kW
	2800 rpm
	3 - 1568 cm³
	Mechanical
	270 bar
	44 l/min
	104 dB

## TMT 27S Y ST5 - Dimensional drawing

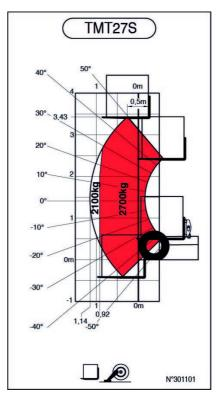


### TMT 27S Y ST5 - Load chart

#### Machine on tires with forks Metric



#### Machine on lowered stabilisers with forks Metric





Head Office B.P. 249 - 430 rue de l'Aubinière 44150 Ancenis Cedex - France Tel: +33 (0)2 40 09 10 11 - Fax: +33 (0)2 40 09 10 97 www.manitou.com



This publication provides a description of the configuration versions and options for Manitou products, which may differ for equipment. The equipment presented in this brochure may be part of a series, as an option, or it may not be available, depending on the versions. Manitou reserves the right, at any time and without notice, to amend the specifications described and represented. The specifications provided do not bind the manufacturer. For more details, please contact your Manitou agent. This is not a contractually binding document. The presentation of the products is not contractually binding. List of specifications non-exhaustive. The logos as well as the visual identity of the company are owned by Manitou and cannot be used without authorisation. All rights reserved. The photos and diagrams contained in this brochure are only provided for consultation and information purposes.

MANITOU BF SA - Limited company with board of directors - Share capital: 39,668,399 euros - 857 802 508 RCS Nantes