Technical sheet:

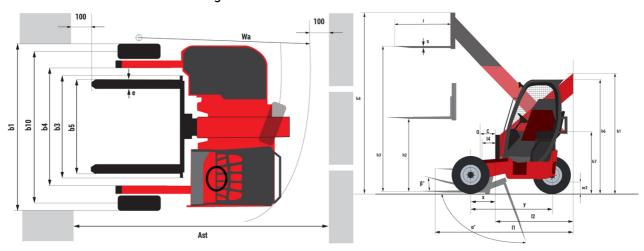
TMT 27P Y ST5





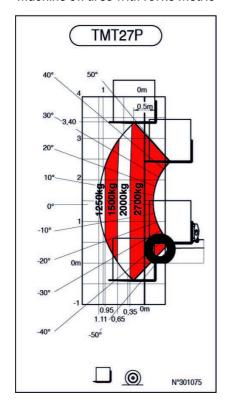
	TMT 27P Y ST5 U	eated on June 18, 2025 at 12:16 AM 010
Technical characteristics		Metric
.1 Manufacturer		MANITOU
2 Model Name		TMT 27P Y ST5
2.1 Reach out equipment		Telescopic boom
3 Power source		Diesel
4 Operator type		Seated
5 Max. capacity	Q	2700 kg
6 Load center of gravity	c	500 mm
8 Load distance, centre of drive axle to fork	х	-775 mm
.9 Wheelbase	V	1921 mm
Weight		
.1 Service weight		2720 kg
Wheels		
.1 Tires type		Pneumatic
2 Dimensions of front wheels		280/60-15,5
3 Dimensions of rear wheels		280/60-15,5
5 Number of front wheels / rear wheels		2 / 1
5.2 Drive wheels (front / rear)		2/1
6 Front wheel gauge	b10	2070 mm
Dimensions	510	2070 111111
.1 Mast/fork carriage tilt, forward	α	100 °
1.1 Mast/fork carriage tilt, backward	β	12 °
2 Height telescopic boom lowered	h1	2219 mm
3 Mast free lift	h2	1440 mm
	h3	3380 mm
	h4	3925 mm
,		2200 mm
- , ,	h6 h7	1220 mm
ı ı		
3		3590 mm
20 Length to face of forks		1519 mm
Overall width	b1	2350 mm
Forks section / width / length	s / e / l	45 mm x 125 mm x 2000 mm
Fork carriage ISO 2328 (class/form) A/B	10	FEM 2A
24 Fork carriage width	b3	1270 mm
Distance between support arms	b5	1267 mm
Distance between wheel arms/loading surfaces	b4	1519 mm
Maximum outreach		1310 mm
Ground clearance at centre of wheelbase	m2	278 mm
Aisle Width for pallets 1000 x 1200 crossways	Ast	4640 mm
Aisle width for 800 x 1200 pallet lengthways	Ast	4640 mm
Tuming radius	Wa	3215 mm
Performances Town Language (Value Company)		11.00 km/h . 11.50 km/h
Travel speed (laden / unladen)		11.80 km/h - 11.50 km/h
2 Lifting speed (laden / unladen)		0.25 m/s / 0.27 m/s
3 Lowering speed (laden / unladen)		0.29 m/s / 0.32 m/s
9 Acceleration time (laden / unladen)		4 s / 3.50 s
Service brake		Hydraulic brakes by loss of pressure
Engine		
.1 Engine brand / norm / model		Yanmar - Stage V / 3TNV 86 CT
2 I.C. Engine power rating		31 kW
3 Rated speed		2800 rpm
4 Number of cylinders / Capacity of cylinders		3 - 1568 cm³
Miscellaneous		
Type of drive control		Mechanical
2 Working hydraulic pressure for attachments		270 bar
3 Oil flow rate for attachments		44 I/min
4 Measured/guaranteed mean noise level at the ear of the operator		

TMT 27P Y ST5 - Dimensional drawing

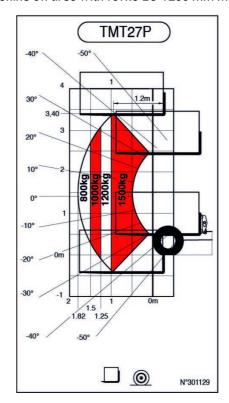


TMT 27P Y ST5 - Load chart

Machine on tires with forks Metric



Machine on tires with forks LC 1200 mm Metric







Head Office

B.P. 249 - 430 rue de l'Aubinière 44150 Ancenis Cedex - France Tel: +33 (0)2 40 09 10 11 - Fax: +33 (0)2 40 09 10 97 www.manitou.com



This publication provides a description of the configuration versions and options for Manitou products, which may differ for equipment. The equipment presented in this brochure may be part of a series, as an option, or it may not be available, depending on the versions. Manitou reserves the right, at any time and without notice, to amend the specifications described and represented. The specifications provided do not bind the manufacturer. For more details, please contact your Manitou agent. This is not a contractually binding document. The presentation of the products is not contractually binding. List of specifications non-exhaustive. The logos as well as the visual identity of the company are owned by Manitou and cannot be used without authorisation. All rights reserved. The photos and diagrams contained in this brochure are only provided for consultation and information purposes.

MANITOU BF SA - Limited company with board of directors - Share capital: 39,668,399 euros - 857 802 508 RCS Nantes