Technical sheet:

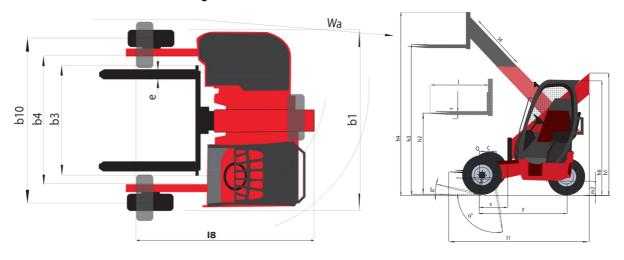
# TMT 27P Y ST5





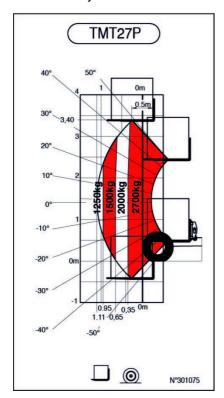
		TMT 27P Y ST5 CT	TMT 27P Y STS Created on 10 May 2024 at 9:10:41 AM	
	Technical characteristics		Metric	
1.1	Manufacturer		MANITOU	
1.2	Model Name		TMT 27P Y ST5	
2.1	Reach out equipment		Telescopic boom	
.3	Power source		Diesel	
.4	Operator type		Seated	
1.5	Max. capacity	Q	2700 kg	
1.6	Load center of gravity	c	500 mm	
1.8	Load distance, centre of drive axle to fork	X	-775 mm	
1.9	Wheelbase	 V	1921 mm	
	Weight	, and the second second	1921 11111	
2.1	Service weight		2720 kg	
2.1	Wheels		2720 Ng	
3.1	Tires type		Pneumatic	
3.2	Dimensions of front wheels		280/60-15,5	
3.3	Dimensions of rear wheels		280/60-15,5	
3.5	Number of front wheels / rear wheels		2/1	
.5.2	Drive wheels (front / rear)	h10	2 / 1	
3.6	Front wheel gauge	b10	2070 mm	
4.1	Dimensions  Mod/field conjugatile forward		100 0	
4.1	Mast/fork carriage tilt, forward		100 °	
1.1.1	Mast/fork carriage tilt, backward		12 °	
4.2	Height telescopic boom lowered	h1	2219 mm	
4.3	Mast free lift	h2	1440 mm	
4.4	Max. lifting height	h3	3380 mm	
4.5	Height telescopic boom extended	h4	3925 mm	
4.7	Height of overhead guard (cabin)	h6	2200 mm	
4.8	Seat height/stand height	h7	1220 mm	
4.19	Overall length	l1	3590 mm	
4.20	Length to face of forks	12	1519 mm	
4.21	Overall width	b1	2350 mm	
4.22	Forks section / width / length	s / e / l	45 mm x 125 mm x 2000 mm	
4.23	Fork carriage ISO 2328 (class/form) A/B		FEM 2A	
4.24	Fork carriage width	b3	1270 mm	
4.25	Distance between support arms	b4	1267 mm	
4.26	Distance between wheel arms/loading surfaces	b4	1519 mm	
4.28	Max. outreach		1310 mm	
4.32	Ground clearance at centre of wheelbase	m2	278 mm	
4.33	Aisle Width for pallets 1000 x 1200 crossways	Ast	4640 mm	
1.34	Aisle width for 800 x 1200 pallet lengthways	Ast	4640 mm	
4.35	Turning radius	Wa	3215 mm	
	Performances			
5.1	Travel speed (laden / unladen)		11.80 km/h - 11.50 km/h	
5.2	Lifting speed (laden / unladen)		0.25 m/s / 0.27 m/s	
5.5	Nominal pulling force (laden)		1540	
5.3	Lowering speed (laden / unladen)		0.29 m/s / 0.32 m/s	
5.10	Service brake		Hydraulic brakes by loss of pressure	
5.9	Acceleration time (laden / unladen)		4 s / 3.50 s	
J. <del>J</del>	Engine		45 / 3.30 5	
7 1			Venmer Stage V	
7.1	Engine brand / norm		Yanmar - Stage V	
7.2	Engine power according to ISO 1585		31 kW	
7.3	Rated speed		2800 rpm	
7.4	Number of cylinders / Capacity of cylinders		3 - 1568 cm³	
7.5	Fuel consumption according to VDI cycle		5.20 l/h	
	Miscellaneous			
8.1	Type of drive control		Mechanical	
8.2	Working hydraulic pressure for attachments		270 bar	
8.3	Oil flow rate for attachments		44 I/min	

## TMT 27P Y ST5 - Dimensional drawing

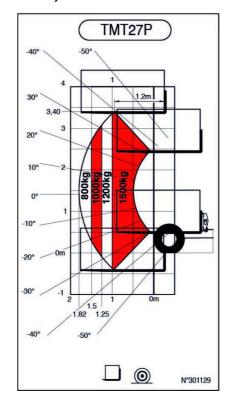


### TMT 27P Y ST5 - Load chart

#### Machine on tyres with forks Metric



### Machine on tyres with forks LC 1200 mm Metric







#### **Head Office**

B.P. 249 - 430 rue de l'Aubinière 44150 Ancenis Cedex - France Tel: +33 (0)2 40 09 10 11 - Fax: +33 (0)2 40 09 10 97 www.manitou.com



This publication provides a description of the configuration versions and options for Manitou products, which may differ for equipment. The equipment presented in this brochure may be part of a series, as an option, or it may not be available, depending on the versions. Manitou reserves the right, at any time and without notice, to amend the specifications described and represented. The specifications provided do not bind the manufacturer. For more details, please contact your Manitou agent. This is not a contractually binding document. The presentation of the products is not contractually binding. List of specifications non-exhaustive. The logos as well as the visual identity of the company are owned by Manitou and cannot be used without authorisation. All rights reserved. The photos and diagrams contained in this brochure are only provided for consultation and information purposes.

MANITOU BF SA - Limited company with board of directors - Share capital: 39,668,399 euros - 857 802 508 RCS Nantes