Technical sheet :

TMT 27P Y ST5



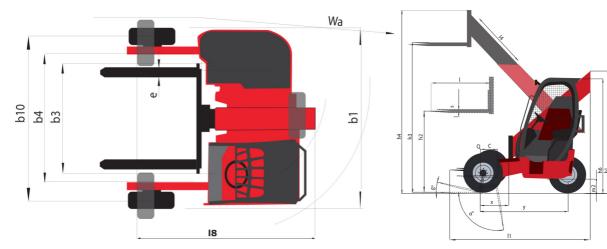


TMT 27P Y ST5	Created on May 12, 2024 at 11:38:30 PM UT(2

	Technical characteristics	
1.1	Manufacturer	
1.2	Model Name	
1.2.1	Reach out equipment	
1.3	Power source	
1.4	Operator type	
1.5	Max. capacity	
1.6	Load center of gravity	
1.8	Load distance, centre of drive axle to fork	
1.9	Wheelbase	
	Weight	
2.1	Service weight	
	Wheels	
3.1	Tires type	
3.2	Dimensions of front wheels	
3.3	Dimensions of rear wheels	
3.5	Number of front wheels / rear wheels	
3.5.2	Drive wheels (front / rear)	
3.6	Front wheel gauge	
	Dimensions	
4.1	Mast/fork carriage tilt, forward	
1.1.1	Mast/fork carriage tilt, backward	
4.2	Height telescopic boom lowered	
4.3	Mast free lift	
4.4	Max. lifting height	
4.5	Height telescopic boom extended	
4.7	Height of overhead guard (cabin)	
4.8	Seat height/stand height	
4.19	Overall length	
4.20	Length to face of forks	
4.21	Overall width	
4.22	Forks section / width / length	
4.23	Fork carriage ISO 2328 (class/form) A/B	
4.24	Fork carriage width	
4.25	Distance between support arms	
4.26	Distance between wheel arms/loading surfaces	
4.28	Max. outreach	
4.32	Ground clearance at centre of wheelbase	
4.33	Aisle Width for pallets 1000 x 1200 crossways	
4.34	Aisle width for 800 x 1200 pallet lengthways	
4.35	Tuming radius	
F 1	Performances	
5.1	Travel speed (laden / unladen)	
5.2	Lifting speed (laden / unladen)	
5.5	Nominal pulling force (laden)	
5.3	Lowering speed (laden / unladen)	
5.10	Service brake	
5.9	Acceleration time (laden / unladen)	
71	Engine	
7.1	Engine brand / norm	
7.2	Engine power according to ISO 1585	
7.3	Rated speed	
7.4	Number of cylinders / Capacity of cylinders	
7.5	Fuel consumption according to VDI cycle	
0.1	Miscellaneous	
8.1	Type of drive control	
8.2 8.3	Working hydraulic pressure for attachments Oil flow rate for attachments	

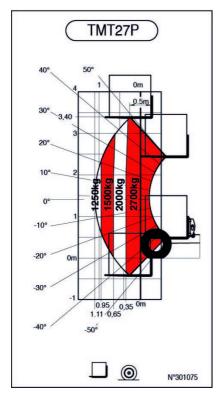
27P Y ST5	Created on May 12, 2024 at 11:38:30 PM UTC
	Metric
	MANITOU
	TMT 27P Y ST5
	Telescopic boom
	Diesel
	Seated
Q	2700 kg
c	500 mm
X	-775 mm
у	1921 mm
,	
	2720 kg
	Pneumatic
	280/60-15,5
	280/60-15,5
	2/1
	2 / 1
b10	2070 mm
	100 °
	12 °
h1	2219 mm
h2	1440 mm
h3	3380 mm
h4	3925 mm
h6	2200 mm
h7	1220 mm
1	3590 mm
12	1519 mm
b1	2350 mm
s/e/l	45 mm x 125 mm x 2000 mm
	FEM 2A
b3	1270 mm
b4	1267 mm
b4	1519 mm
	1310 mm
m2	278 mm
Ast	4640 mm
Ast	4640 mm
Wa	3215 mm
	11.80 km/h - 11.50 km/h
	0.25 m/s / 0.27 m/s
	1540
	0.29 m/s / 0.32 m/s
	Hydraulic brakes by loss of pressure
	4 s / 3.50 s
	Yanmar - Stage V
	31 kW
	2800 rpm
	3 - 1568 cm³
	5.20 l/h
	Mechanical
	270 bar
	44 l/min
	104 dB

TMT 27P Y ST5 - Dimensional drawing

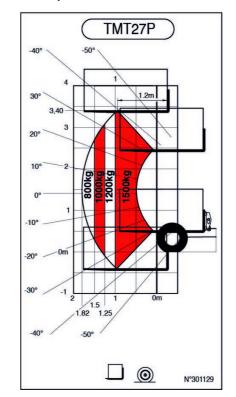


TMT 27P Y ST5 - Load chart

Machine on tyres with forks Metric



Machine on tyres with forks LC 1200 mm Metric





Head Office B.P. 249 - 430 rue de l'Aubinière 44150 Ancenis Cedex - France Tel: +33 (0)2 40 09 10 11 - Fax: +33 (0)2 40 09 10 97 www.manitou.com



This publication provides a description of the configuration versions and options for Manitou products, which may differ for equipment. The equipment presented in this brochure may be part of a series, as an option, or it may not be available, depending on the versions. Manitou reserves the right, at any time and without notice, to amend the specifications described and represented. The specifications provided do not bind the manufacturer. For more details, please contact your Manitou agent. This is not a contractually binding document. The presentation of the products is not contractually binding. List of specifications non-exhaustive. The logos as well as the visual identity of the company are owned by Manitou and cannot be used without authorisation. All rights reserved. The photos and diagrams contained in this brochure are only provided for consultation and information purposes.

MANITOU BF SA - Limited company with board of directors - Share capital: 39,668,399 euros - 857 802 508 RCS Nantes