Technical sheet:

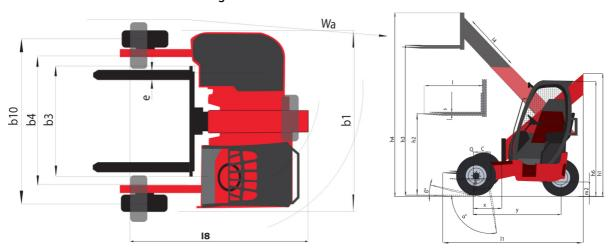
# **TMT 255 4W Y ST5**





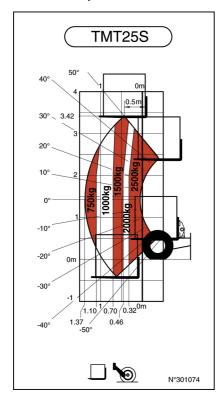
		TMT 255 4W Y ST5 Crea	ited on May 15, 2024 at 12:55:31 PM
	Technical characteristics		Metric
1.1	Manufacturer		MANITOU
1.2	Model Name		TMT 25S 4W Y ST5
1.2.1	Reach out equipment		Telescopic boom
1.3	Power source		Diesel
1.4	Operator type		Seated
1.5	Max. capacity	Q	2500 kg
1.6	Load center of gravity	c	500 mm
1.8	Load distance, centre of drive axle to fork	X	-505 mm
1.9	Wheelbase	у	1651 mm
	Weight	, and the second se	
2.1	Service weight		2765 kg
	Wheels		
3.1	Tires type		Pneumatic
3.2	Dimensions of front wheels		10x16,5
3.3	Dimensions of rear wheels		10x16,5
3.5	Number of front wheels / rear wheels		2/1
.5.2	Drive wheels (front / rear)		2/1
3.6	Front wheel gauge	b10	2172 mm
3.0	Dimensions	810	2172 111111
4.1	Mast/fork carriage tilt, forward		100 °
.1.1	Mast/fork carriage tilt, backward		12 °
4.2	Height telescopic boom lowered	h1	2240 mm
4.3	Mast free lift	h2	1440 mm
4.4	Max. lifting height	h3	3380 mm
4.4			3925 mm
4.7	Height telescopic boom extended	h4	2200 mm
	Height of overhead guard (cabin)	h6	1220 mm
4.8	Seat height/stand height	h7	
1.19	Overall length	I1   I2	2790 mm
1.20	Length to face of forks		1590 mm
1.21	Overall width	b1	2450 mm
4.22	Forks section / width / length	s / e / l	40 mm x 125 mm x 1200 mm FEM 2A
4.23	Fork carriage ISO 2328 (class/form) A/B	h o	
1.24	Fork carriage width	b3	1270 mm
1.25	Distance between support arms	b4	1267 mm
1.26	Distance between wheel arms/loading surfaces	b4	1519 mm
1.28	Max. outreach	0	1310 mm
1.32	Ground clearance at centre of wheelbase	m2	290 mm
1.33	Aisle Width for pallets 1000 x 1200 crossways	Ast	3970 mm
1.34	Aisle width for 800 x 1200 pallet lengthways	Ast	3970 mm
1.35	Turning radius	Wa	3072 mm
5.0	Performances		0.05 / /0.07 /
5.2	Lifting speed (laden / unladen)		0.25 m/s / 0.27 m/s
5.5	Nominal pulling force (laden)		1800
5.3	Lowering speed (laden / unladen)		0.29 m/s / 0.32 m/s
5.10	Service brake		Hydraulic brakes by loss of pressure
	Engine		
7.1	Engine brand / norm		Yanmar - Stage V
7.2	Engine power according to ISO 1585		31 kW
7.3	Rated speed		2800 rpm
7.4	Number of cylinders / Capacity of cylinders		3 - 1568 cm³
	Miscellaneous		
0.4	Type of drive control		Mechanical
8.1 8.2 8.3	Working hydraulic pressure for attachments  Oil flow rate for attachments		270 bar 44 I/min

## TMT 25S 4W Y ST5 - Dimensional drawing

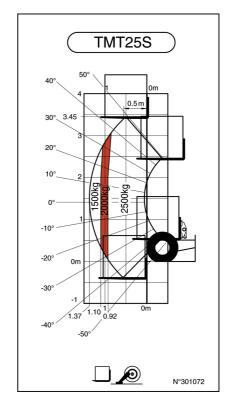


### TMT 25S 4W Y ST5 - Load chart

#### Machine on tyres with forks Metric



#### Machine on stabilisers with forks Metric







#### **Head Office**

B.P. 249 - 430 rue de l'Aubinière 44150 Ancenis Cedex - France Tel: +33 (0)2 40 09 10 11 - Fax: +33 (0)2 40 09 10 97 www.manitou.com



This publication provides a description of the configuration versions and options for Manitou products, which may differ for equipment. The equipment presented in this brochure may be part of a series, as an option, or it may not be available, depending on the versions. Manitou reserves the right, at any time and without notice, to amend the specifications described and represented. The specifications provided do not bind the manufacturer. For more details, please contact your Manitou agent. This is not a contractually binding document. The presentation of the products is not contractually binding. List of specifications non-exhaustive. The logos as well as the visual identity of the company are owned by Manitou and cannot be used without authorisation. All rights reserved. The photos and diagrams contained in this brochure are only provided for consultation and information purposes.

MANITOU BF SA - Limited company with board of directors - Share capital: 39,668,399 euros - 857 802 508 RCS Nantes