Technical sheet :

TMT 55 XT 4W Y ST5





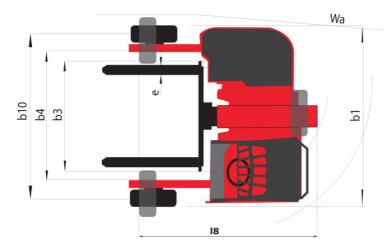
TMT 55 XT 4W Y ST5 Created on May 16, 2024 at 10:12:24 p.m. UTC

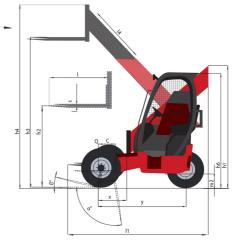
Manitou TMT 55 XT 4W Y ST5 Telescopic boom Diesel Seated 2500 kg

	Technical characteristics	
	Manufacturer	
	Model Name	
1	Reach out equipment	
	Power source	
	Operator type	
	Max. capacity	Q
	Load center of gravity	c
	Load distance, centre of drive axle to fork	x
	Wheelbase	у
	Weight	,
	Service weight	
	Wheels	
	Tires type	
	Dimensions of front wheels	
	Dimensions of rear wheels	
	Number of front wheels / rear wheels	
	Drive wheels (front / rear)	
	Front wheel gauge	b10
	Dimensions	510
	Mast/fork carriage tilt, forward	
	Mast/fork carriage tilt, backward	
	Height telescopic boom lowered	h1
	Mast free lift	h2
		h3
	Max. lifting height	
	Height telescopic boom extended	h4
	Height of overhead guard (cabin)	h6
	Seat height/stand height	h7
	Overall length	1
	Length to face of forks	12
	Overall width	b1
	Forks section / width / length	s / e /
	Fork carriage ISO 2328 (class/form) A/B	
	Fork carriage width	b3
	Distance between support arms	b4
	Distance between wheel arms/loading surfaces	b4
	Ground clearance at centre of wheelbase	m2
	Aisle Width for pallets 1000 x 1200 crossways	Ast
	Aisle width for 800 x 1200 pallet lengthways	Ast
	Tuming radius	Wa
	Performances	
	Lifting speed (laden / unladen)	
	Lowering speed (laden / unladen)	
	Service brake	
	Engine	
	Engine brand / norm	
	Engine power according to ISO 1585	
	Rated speed	
_	Number of cylinders / Capacity of cylinders	
	Miscellaneous	
	Type of drive control	
	Working hydraulic pressure for attachments	
	Oil flow rate for attachments	
	Measured/guaranteed mean noise level at the ear of the operator	

600 mm
-500 mm
1651 mm
2910 kg
Pneumatic
10x16,5
31x15,5-15 2 / 1
2/1
2187 mm
100 °
12 °
2255 mm
1440 mm
3395 mm
3915 mm
2370 mm
1385 mm
2815 mm
1595 mm 2465 mm
45 mm x 102 mm x 1220 mm
FEM 2A
1270 mm
1247 mm
1519 mm
280 mm
2015 mm
1955 mm
2965 mm
0.25 m/s / 0.27 m/s
0.29 m/s / 0.32 m/s
Hydraulic brakes by loss of pressure
Yanmar - Stage V
31 kW
2800 rpm
3 - 1568 cm³
Mechanical
270 bar
44 l/min
105 dB

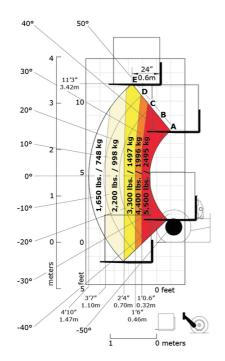
TMT 55 XT 4W Y ST5 - Dimensional drawing



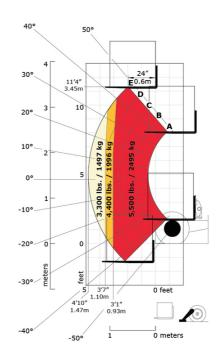


TMT 55 XT 4W Y ST5 - Load chart

Machine on tyres with forks Metric



Machine on stabilisers with forks Metric





www.manitou.com



This publication provides a description of the configuration versions and options for Manitou products, which may differ for equipment. The equipment presented in this brochure may be part of a series, as an option, or it may not be available, depending on the versions. Manitou reserves the right, at any time and without notice, to amend the specifications described and represented. The specifications provided do not bind the manufacturer. For more details, please contact your Manitou agent. This is not a contractually binding document. The presentation of the products is not contractually binding. List of specifications non-exhaustive. The logos as well as the visual identity of the company are owned by Manitou and cannot be used without authorisation. All rights reserved. The photos and diagrams contained in this brochure are only provided for consultation and information purposes.

MANITOU BF SA - Limited company with board of directors - Share capital: 39,668,399 euros - 857 802 508 RCS Nantes