Technical sheet :







	<b>мт-х 1135</b> Created on Ju
Capacities	
Max. capacity	
Max. lifting height	
Maximum outreach	
Breakout force with bucket	
Weight and dimensions	
Overall length to carriage	111
Overall length (with forks)	1
Overall width	b1
Overall height	h17
Wheelbase	у
Ground clearance	m4
Overall cab width	b4
Tilt-up angle	a4
Tilt-down angle	a5
External turning radius (over tyres)	Wa1
Unladen weight (with forks)	
Overall weight	
Tires type	
Standard tires	Apol
Forks length / width / section	l / e / s 1200
Performances	
Lifting	
Lowering	
Extension	
Retraction	
Crowd	
Dump	
Engine	
Engine brand	
Engine norm	
Engine model	
Number of cylinders / Capacity of cylinders	
I.C. Engine power rating - Power	
Max. torque / Engine rotation	3
Drawbar pull	
Drawbar pull (Laden)	
Electric circuit	
12V Battery capacity	
Transmission	
Transmission type	
Number of gears (forward / reverse)	
Max. travel speed	
Parking brake	Aut
Service brake	Hy
Hydraulics	
Hydraulic pump type	
Hydraulic Pressure	
Tank capacities	
Engine oil	
Hydraulic oil	
Fuel tank	
Noise and vibration	
Noise at driving position (LpA)	
Noise to environment (LwA)	
Vibration on hands/arms	
Miscellaneous	
Miscellaneous Steering wheels (front / rear)	
Steering wheels (front / rear)	
	Standard EN 15

## MT-X 1135 Created on July 31, 2025 at 5:59 PM UTC

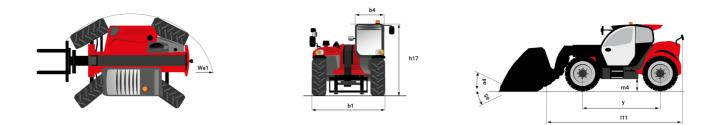
Metric 3500 kg

10.85 m

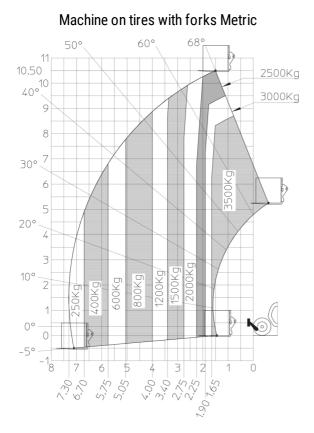
7.30 m 6850 daN

5.14 m 6.34 m 2.26 m 2.48 m 2800 mm 0.36 m 0.95 m 13 ° 114 ° 3.77 m 8810 kg 8810 kg Pneumatic oollo 400/80 - 24 - 162A8 0 mm x 100 mm x 50 mm 7.60 s 5.40 s 12.30 s 8.20 s 3.10 s 3.60 s Perkins Stage IIIA 1104D-44T 4 - 4400 cm<sup>3</sup> 95 Hp / 70 kW 392 Nm @ 1400 rpm 6300 daN 8350 daN 110 Ah Torque converter 4 / 4 25 km/h utomatic parking brake Hydraulic servo brake Axial piston 270 bar 11.40 I 149 I 103 I 82 dB 105 dB < 2.50 m/s<sup>2</sup> 2/2 2/2 15000 / Cabin ROPS - FOPS level 2 JSM

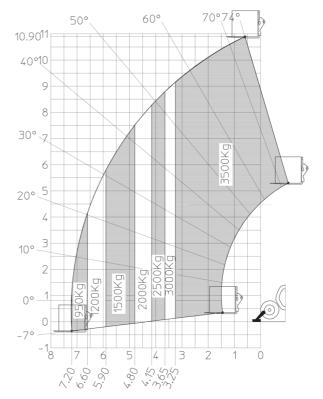
## MT-X 1135 - Dimensional drawing



## MT-X 1135 - Load chart



Machine on lowered stabilisers with forks Metric





Head Office B.P. 249 - 430 rue de l'Aubinière 44150 Ancenis Cedex - France Tel: +33 (0)2 40 09 10 11 - Fax: +33 (0)2 40 09 10 97 www.manitou.com



This publication provides a description of the configuration versions and options for Manitou products, which may differ for equipment. The equipment presented in this brochure may be part of a series, as an option, or it may not be available, depending on the versions. Manitou reserves the right, at any time and without notice, to amend the specifications described and represented. The specifications provided do not bind the manufacturer. For more details, please contact your Manitou agent. This is not a contractually binding document. The presentation of the products is not contractually binding. List of specifications non-exhaustive. The logos as well as the visual identity of the company are owned by Manitou and cannot be used without authorisation. All rights reserved. The photos and diagrams contained in this brochure are only provided for consultation and information purposes.

MANITOU BF SA - Limited company with board of directors - Share capital: 39,668,399 euros - 857 802 508 RCS Nantes