Technical sheet :

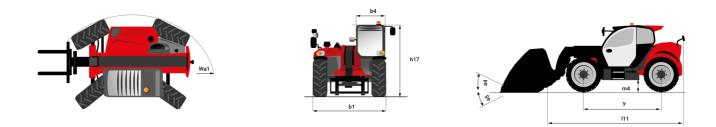




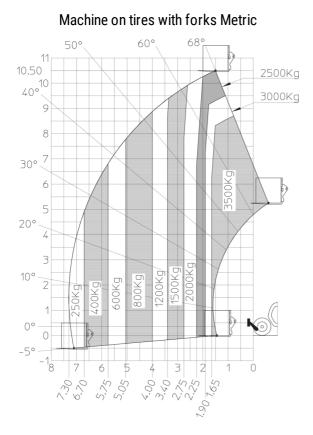


	MT-X 1135 Created on July 31, 2025 at 10:	JU AIVI
Capacities	Metric	
Max. capacity	3500 kg	
Vax. lifting height	10.85 m	
Aaximum outreach	7.30 m	
Breakout force with bucket	6850 daN	
Veight and dimensions		
Iverall length to carriage	l11 5.14 m	
	l1 6.34 m	
Iverall length (with forks)		
Dverall width	b1 2.26 m	
)verall height	h17 2.48 m	
Vheelbase	y 2800 mm	
cround clearance	m4 0.36 m	
Overall cab width	b4 0.95 m	
ïlt-up angle	a4 13 °	
ïlt-down angle	a5 114 °	
external turning radius (over tyres)	Wa1 3.77 m	
Inladen weight (with forks)	8810 kg	
Dverall weight	8810 kg	
ïres type	Pneumatic	
Standard tires	Apollo 400/80 - 24 - 162A8	
Forks length / width / section	I / e / s 1200 mm x 100 mm x 50 mm	
Performances		
ifting	7.60 s	
owering	5.40 s	
ixtension	12.30 s	
Retraction	8.20 s	
Crowd	3.10 s	
Dump	3.60 s	
Engine		
Engine brand	Perkins	
Engine norm	Stage IIIA	
Engine model	1104D-44T	
lumber of cylinders / Capacity of cylinders	4 - 4400 cm³	
.C. Engine power rating - Power	95 Hp / 70 kW	
Aax. torque / Engine rotation	392 Nm @ 1400 rpm	
Drawbar pull	6300 daN	
Drawbar pull (Laden)	8350 daN	
lectric circuit		
2V Battery capacity	110 Ah	
ransmission		
	Tomo consta	
ransmission type	Torque converter	
lumber of gears (forward / reverse)	4/4	
Max. travel speed	25 km/h	
Parking brake	Automatic parking brake	
Service brake	Hydraulic servo brake	
lydraulics		
łydraulic pump type	Axial piston	
lydraulic Pressure	270 bar	
ank capacities		
ingine oil	11.40	
lydraulic oil	149	
iuel tank	103 I	
loise and vibration		
loise at driving position (LpA)	82 dB	
Voise to environment (LwA)	105 dB	
/ibration on hands/arms	< 2.50 m/s²	
steering wheels (front / rear)	2/2	
Miscellaneous Steering wheels (front / rear) Drive wheels (front / rear) Safety / Cab certification	2 / 2 2 / 2 Standard EN 15000 / Cabin ROPS - FC	

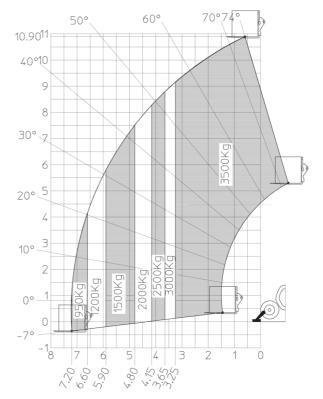
MT-X 1135 - Dimensional drawing



MT-X 1135 - Load chart



Machine on lowered stabilisers with forks Metric





Head Office B.P. 249 - 430 rue de l'Aubinière 44150 Ancenis Cedex - France Tel: +33 (0)2 40 09 10 11 - Fax: +33 (0)2 40 09 10 97 www.manitou.com



This publication provides a description of the configuration versions and options for Manitou products, which may differ for equipment. The equipment presented in this brochure may be part of a series, as an option, or it may not be available, depending on the versions. Manitou reserves the right, at any time and without notice, to amend the specifications described and represented. The specifications provided do not bind the manufacturer. For more details, please contact your Manitou agent. This is not a contractually binding document. The presentation of the products is not contractually binding. List of specifications non-exhaustive. The logos as well as the visual identity of the company are owned by Manitou and cannot be used without authorisation. All rights reserved. The photos and diagrams contained in this brochure are only provided for consultation and information purposes.

MANITOU BF SA - Limited company with board of directors - Share capital: 39,668,399 euros - 857 802 508 RCS Nantes