Technical sheet :





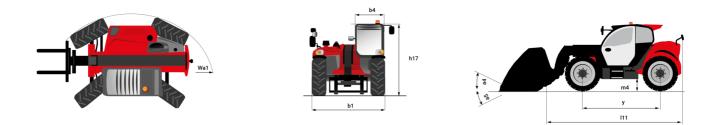


	MT-X 1135	Created on July 27, 2025 at 2:23
Capacities		Metric
Max. capacity		3500 kg
Max. lifting height		10.85 m
Maximum outreach		7.30 m
Breakout force with bucket		6850 daN
Weight and dimensions		
Overall length to carriage	11	5.14 m
Overall length (with forks)	11	6.34 m
Overall width	b1	2.26 m
Overall height	h17	2.48 m
Wheelbase	у	2800 mm
Ground clearance	m4	0.36 m
Overall cab width	b4	0.95 m
Tilt-up angle	a4	13 °
Tilt-down angle	a5	114 °
External turning radius (over tyres)	Wa1	3.77 m
Unladen weight (with forks)		8810 kg
Overall weight		8810 kg
Tires type		Pneumatic
Standard tires		Apollo 400/80 - 24 - 162A8
Forks length / width / section	l / e / s	1200 mm x 100 mm x 50 mm
Performances	1/6/3	
Lifting		7.60 s
Lowering		5.40 s
Extension		12.30 s
Retraction		8.20 s
		3.10 s
Crowd		
Dump		3.60 s
Engine Engine brand		Perkins
-		
Engine norm		Stage IIIA
Engine model		1104D-44T 4 - 4400 cm³
Number of cylinders / Capacity of cylinders		
I.C. Engine power rating - Power		95 Hp / 70 kW
Max. torque / Engine rotation		392 Nm @ 1400 rpm
Drawbar pull		6300 daN
Drawbar pull (Laden)		8350 daN
Electric circuit		110 4 4
12V Battery capacity		110 Ah
Transmission		- · · ·
Transmission type		Torque converter
Number of gears (forward / reverse)		4/4
Max. travel speed		25 km/h
Parking brake		Automatic parking brake
Service brake		Hydraulic servo brake
Hydraulics		
Hydraulic pump type		Axial piston
Hydraulic Pressure		270 bar
Tank capacities		
Engine oil		11.40 I
Hydraulic oil		149 I
Fuel tank		103 l
Noise and vibration		
Noise at driving position (LpA)		82 dB
Noise to environment (LwA)		105 dB
Vibration on hands/arms		< 2.50 m/s²
Miscellaneous		
Steering wheels (front / rear)		2 / 2
Drive wheels (front / rear)		
		2/2
Safety / Cab certification		2 / 2 Standard EN 15000 / Cabin ROPS - FOPS

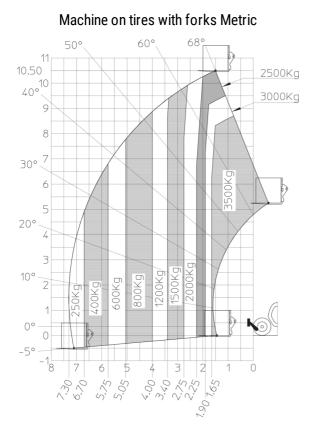
MT-X 1135 Created on July 27, 2025 at 2:23 AM UTC Metric

15000 / Cabin ROPS - FOPS level 2 JSM

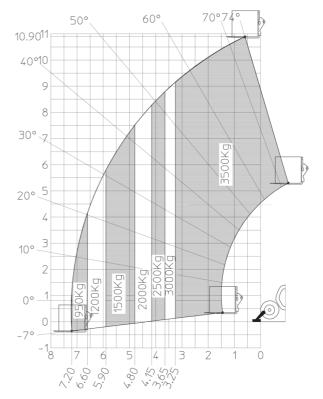
MT-X 1135 - Dimensional drawing



MT-X 1135 - Load chart



Machine on lowered stabilisers with forks Metric





Head Office B.P. 249 - 430 rue de l'Aubinière 44150 Ancenis Cedex - France Tel: +33 (0)2 40 09 10 11 - Fax: +33 (0)2 40 09 10 97 www.manitou.com



This publication provides a description of the configuration versions and options for Manitou products, which may differ for equipment. The equipment presented in this brochure may be part of a series, as an option, or it may not be available, depending on the versions. Manitou reserves the right, at any time and without notice, to amend the specifications described and represented. The specifications provided do not bind the manufacturer. For more details, please contact your Manitou agent. This is not a contractually binding document. The presentation of the products is not contractually binding. List of specifications non-exhaustive. The logos as well as the visual identity of the company are owned by Manitou and cannot be used without authorisation. All rights reserved. The photos and diagrams contained in this brochure are only provided for consultation and information purposes.

MANITOU BF SA - Limited company with board of directors - Share capital: 39,668,399 euros - 857 802 508 RCS Nantes