Technical sheet :









apacities Jorking height	
/orking height maximum (indoor)	
lorking height maximum (indoor)	
latform height maximum (indoor)	
latform height maximum (nidoor)	
latform capacity	
lax. capacity on the extension deck	
umber of people (indoor / outdoor)	
/eight and dimensions	
latform weight*	
latform dimensions (length x width)	
atform dimensions with extension (length x width)	
loor height (access)	
verall length	
verall width	
verall height	
verall height (stowed)	
eck opening length	
verall length with platform extension	
utside turning radius - platform	
ternal turning radius	
round clearance with pothole guards deployed	
round clearance with pothole guards folded	
lheelbase	
erformances	
rive speed - stowed	
rive speed - raised	
aise speed (laden) / Lower speed (laden)	
adeability	
ndoor and outdoor max Tilt Rating (Fore and Aft / Side-to-Side)	
/heels	
res type	
tandard tires	
rive wheels (front / rear)	
teering wheels (front / rear)	
aking wheels (front / rear)	
ervice brake	
ngine/Battery	
attery technology	
Imber of batteries / Battery nominal voltage / Battery capacity	
ttery energy	
n-board charger (V / A)	
iscellaneous	
umber of cycles with STD Battery (HIRD)	
/draulic Pressure	
ydraulic tank capacity	
ound pressure level (platform work station) (LpA)	
ibration on hands/arms	

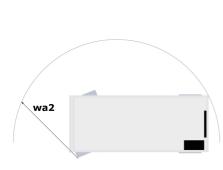
SE 0808	Created on August 3, 2025 at 12:21 AM UTC
	Metric
h21	7.80 m
h21	7.80 m
h21'	7.80 m
h7	5.80 m
h7'	5.80 m
Q	230 kg
	115 kg
	2 / 1
	1500 kg
lp / ep	1.64 m x 0.75 m
	2.54 m x 0.75 m
h20	1.02 m
11	1.88 m
b1	0.81 m
h17	2.17 m
h18 ***	1.99 m
	0.90 m
dp 15	2.76 m
Wa2	1.73 m 0 m
m6	0.01 m
m2	0.05 m
у	1.40 m
	4.50 km/h
	0.80 km/h
	17 s / 18 s
	25 %
	3.50 ° / 1.50 °
	Non marking
	12 x 4 in / 305 x 106 mm
	2 / 0
	2 / 0
	2 / 0
	Electric
	Semi-traction
	4 / 6 V / 185 Ah
	4.40 kW/h
	24 V / 30 A
	146
	250 bar
	12 I
	66.60 dB
	< 0.50 m/s²
	2006/42/CE European standard: EN 280 + A1 2015 - EMC: 2014/30/EU - Noise directive: 2000/14/CE - Safety of machinery: EN ISO 13849-1: 2008

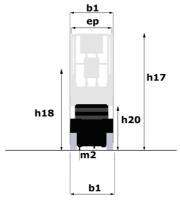
*Varies according to options and standards of the country to which the machine is delivered *** With folded guardrail

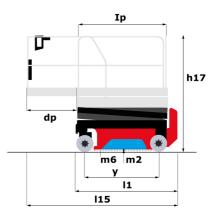
SE 0808 - Load chart

0 m h21 . h7 A h20 0 m 0 m . 0 m

SE 0808 - Dimensional drawing







Load Chart for MEWP Metric

Equipment

Standard

2 swing out component trays (hydraulic/electric)
Audible alarm and illuminated indicator lamp (leveling, overload, lowering)
Battery - 24V - 185Ah - semi-traction
Battery charge indicator lamp
CAN bus technology
Colour screen with integrated diagnostics
Descent alarm
Easy Link with 2 year Service
Electrical front wheel brake
Emergency stop button in platform and on frame
Folding rails with full height access gate
Horn in the platform
Hour meter
Manual emergency lowering
Multi-voltage on-board charger - 24V - 30A - Single-phase
Pothole protection with automatic operation
Side and rear forklift pockets
Sliding basket extension - 90 cm

Optional

Audio warning on all motion
-
Audio warning on translation
Biodegradable hydraulic oil - Grade 32
Focul inter With second control termed
Easy Link - With access control keypad
Easy link with remote lock
Lasy link with femole lock
Electric plug - 110 or 230V - In the basket - With differential circuit breaker - European type
Liebale plag. The of 2007 in the backet, what an elenate block blocket. European type
Safety kit - Harness + helmet
ourely kit Humeso Filemet
Working light (x1) on basket
Norking light (x) on busice



Head Office B.P. 249 - 430 rue de l'Aubinière 44150 Ancenis Cedex - France Tel: +33 (0)2 40 09 10 11 - Fax: +33 (0)2 40 09 10 97 www.manitou.com



This publication provides a description of the configuration versions and options for Manitou products, which may differ for equipment. The equipment presented in this brochure may be part of a series, as an option, or it may not be available, depending on the versions. Manitou reserves the right, at any time and without notice, to amend the specifications described and represented. The specifications provided do not bind the manufacturer. For more details, please contact your Manitou agent. This is not a contractually binding document. The presentation of the products is not contractually binding. List of specifications non-exhaustive. The logos as well as the visual identity of the company are owned by Manitou and cannot be used without authorisation. All rights reserved. The photos and diagrams contained in this brochure are only provided for consultation and information purposes.

MANITOU BF SA - Limited company with board of directors - Share capital: 39,668,399 euros - 857 802 508 RCS Nantes