Technical sheet:

MLT 630-115 (S2)





	MLT 630-115 (S2) Created on August 31,	2025 at 4:44 PM U
Capacities	Me	tric
Max. capacity	Q 3000) kg
Max. lifting height	h3 6.10	
Maximum outreach	3.4	
Reach at max. height	0.90	
Breakout force with bucket	5671	
Weight and dimensions	3071	duit
Unladen weight (with forks)	6980) ka
Ground clearance	m4 0.3	
Wheelbase		
	•	
Overall length to carriage (with hitch)	111 4.81	
Front overhang	1.33	
Overall width	b1 2.13	
Overall cab width	b4 0.99	
Overall height	h17 2.3	
Tilt-down angle	a5 13	3 °
Tilt-up angle	a4 14	•
External turning radius (over tyres)	Wa1 3.68	3 m
Standard tires	Alliance - A580 - 4	05/70 R24 152A8
Drive wheels (front / rear)	2 /	2
Steering wheels (front / rear)	2 /	2
Performances		
Lifting	6.5	0 s
Lowering	5.4	
Extension	6.3	
Retraction	5.7	
Crowd	4.3	
Dump	3.4	
Engine Control of the	J. 	0 3
	Dei	ıt
Engine brand		
Engine norm	Stag	
Engine model	TCD 3	
Number of cylinders - Capacity of cylinders	4 - 362	
I.C. Engine power rating / Power	116 Hp	
Max. torque / Engine rotation	460 Nm @	
Drawbar pull (Laden)	6480	
Reversible fan	Stan	dard
Engine cooling system	5 (radiators water + inte	rcooler + hydraulic oil +
	transmissio	,
HVO validated (according to EN 15940 standard)	Ye	!S
Transmission		
Transmission type	Torque o	
Gearbox	Powers	
Number of gears (forward / reverse)	4 /	
Max. travel speed (may vary according to applicable regulations)	40 k	m/h
Differential lock	Limited slip differe	ential on front axle
Parking brake	Mar	ual
Service brake	Oil-immersed multi-disc	
	axi	es
Hydraulics		
Hydraulic pump type	Gear	•
Hydraulic flow - Pressure	106 l/min	- 250 bar
Flow sharing distributor	Opt	ion
Tank capacities		
Hydraulic tank capacity	94	П
Fuel tank	78	H
Diesel Exhaust fluid (AdBlue® type)	13	1
Noise and vibration		
Noise at driving position (LpA) tested following NF EN 12053 norm	74	dB
Vibration on hands/arms	< 2.50	
Miscellaneous	× 2.30	
Tractor homologation	Tractor hor	nologation
	Cabin ROPS -	
Cab certification		
Connois	JS	IVI
Controls	JS	M

Optional tires tab

	Overall height	Overall width
ALLIANCE - A580 - 400/70 R20 149A8	2.29 m	2.06 m
ALLIANCE - A580 - 460/70 R24 159A8	2.37 m	2.16 m
MICHELIN - BIBLOAD - 400/70 R20 149A8	2.33 m	2.06 m
MICHELIN - BIBLOAD - 460/70 R24 159A8	2.37 m	2.16 m
MICHELIN - XMCL - 400/70 R20 149A8	2.28 m	2.06 m
MICHELIN - XMCL - 460/70 R24 159A8	2.37 m	2.16 m
NOKIAN - TRI STEEL - 460/65 R24 156A8	2.35 m	2.15 m
TRELLEBORG - TH400 - 460/70 R24 159A8	2.37 m	2.16 m
VREDESTEIN - ENDURION - 460/70 R24 159A8	2.37 m	2.17 m

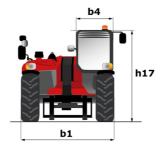
Options / Finishing

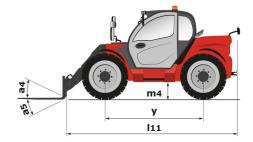
S: Standard / O: Optional / -: Not available

	Classic	Premium	Elite	Platinum
Lifting function				
Attachment hydraulic locking	0	0	0	S
Intelligent hydraulics	0	0	0	S
Operator station				
Air suspension fabric seat - GRAMMER	0	S	-	-
Automatic air conditioning	0	S	S	S
Automatic wheel alignment	0	0	S	S
Bluetooth USB radio - With extra microphone - 100W	0	0	S	S
Bluetooth USB radio - With integrated microphone - 100W	0	S	-	-
Boom suspension - "Active CRC"	0	0	S	S
Exterior right electric rear-view mirror with de-icing	0	0	S	S
Extra front wiper	0	S	S	S
HighView camera on boom head (telescopic part)	0	0	0	S
Low frequency air suspension fabric seat - GRAMMER	0	0	S	-
Low frequency air suspension fabric seat with heating - GRAMMER	0	0	0	S
Mechanical suspension fabric seat - GRAMMER	S	-	-	-
SafeView camera pack - Right hand side and rear (x2)	0	0	0	S
Storage box - On the shelf	0	0	0	S
Tuner car radio - 50W	S	-	-	-
Vision screen - 7 in.	S	S	S	S
Motorization/Power				
Auto reversing fan	S	S	S	S
Continuous flow hydraulics	0	0	S	S
Hand throttle	0	0	S	S
Simultaneous movements flow sharing distributor	0	0	0	S
Secondary functions				
Automatic greasing system (AGS) - Chassis + boom	0	0	0	S
Lighting				
LED+ side work lights (x4)	0	0	0	S
ed front road lights	0	0	0	S
LED work lights - On the top of the boom (fixed part) (x2)	0	0	0	S

MLT 630-115 (S2) - Dimensional drawing

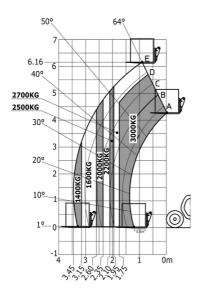






MLT 630-115 (S2) - Load chart

Machine on tires with forks Metric







Head Office

B.P. 249 - 430 rue de l'Aubinière 44150 Ancenis Cedex - France Tel: +33 (0)2 40 09 10 11 - Fax: +33 (0)2 40 09 10 97 www.manitou.com



This publication provides a description of the configuration versions and options for Manitou products, which may differ for equipment. The equipment presented in this brochure may be part of a series, as an option, or it may not be available, depending on the versions. Manitou reserves the right, at any time and without notice, to amend the specifications described and represented. The specifications provided do not bind the manufacturer. For more details, please contact your Manitou agent. This is not a contractually binding document. The presentation of the products is not contractually binding. List of specifications non-exhaustive. The logos as well as the visual identity of the company are owned by Manitou and cannot be used without authorisation. All rights reserved. The photos and diagrams contained in this brochure are only provided for consultation and information purposes.

MANITOU BF SA - Limited company with board of directors - Share capital: 39,668,399 euros - 857 802 508 RCS Nantes