Technical sheet:

MT 625 E



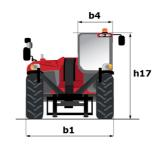


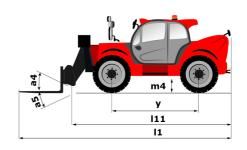


	MT 625 E Created on April 3, 2025 at 6:13
Capacities	Metric
Max. capacity	2500 kg
Max. lifting height	5.85 m
Max. outreach	3.36 m
Breakout force with bucket	3770 daN
Weight and dimensions	
Overall length to carriage	I11 3.83 m
Length to face of forks	12 3.89 m
Overall length (with forks)	l1 5.09 m
Overall width	b1 1.81 m
Overall height	h17 1.92 m
Wheelbase	y 2.30 m
Ground clearance	m4 0.33 m
Overall cab width	b4 0.80 m
Tilt-up angle	
Tilt-down angle	a5 117 °
External turning radius (over tyres)	Wa1 3.31 m
Overall weight	4755 kg
Tires type	Pneumatic
Standard tires	CAMSO SKS532 12-16.5
Forks length / width / section	I / e / s 1200 mm x 125 mm x 45 mm
Performances	
Lifting	11.10 s
Lowering	8 s
Extension	7.70 s
Retraction	7.40 s
Crowd	4.45 s
Dump	4.30 s
Engine	
Max. torque	200 Nm
Drawbar pull (Laden)	2090 daN
Engine/Battery	
Electric engine power rating	20 kW
Hydraulic motor power	13 kW
Battery technology	Lithium-ion
Battery capacity	35500 Ah
Battery energy	35 kWh
Charger Power / Phase / Current type	3 kW / Single-phase or three-phase /
Electric circuit	
Battery voltage / capacity	100 V / 35500 Ah
12V Battery capacity	75 Ah
Transmission	70711
Transmission type	Electrical
Number of gears (forward / reverse)	1/1
Max. travel speed	20 km/h
Parking brake	Hydraulic spring release SAHR
Service brake	Hydraulic
Hydraulics	
Hydraulic pump type	Gear pump
Hydraulic flow / Pressure	94 l/min-235 bar
Tank capacities	
Hydraulic oil	80 I
Noise and vibration	
Noise at driving position (LpA)	72 dB
Noise to environment (LwA)	92 dB
Vibration on hands/arms	< 2.50 m/s ²
Miscellaneous	
Steering wheels (front / rear)	2/2
Drive wheels (front / rear)	2/2
· · · · · · · · · · · · · · · · · · ·	

MT 625 e - Dimensional drawing

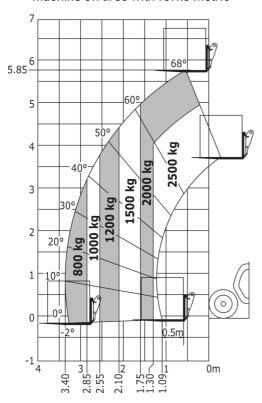






MT 625 e - Load chart

Machine on tires with forks Metric



Equipment

Standard
12Volt Power Port
Adjustable and telescopic steering column
Attachment hydraulic line
Audio warning on reverse
Battery cut-off
Heating
LED front work lights on cab (x2)
LED rear work lights on cab (x2)
Onboard charger - 3kW AC_MT
Rear wiper
Roof wiper
Suspension Seat - Mechanical
Windscreen sun visor
ed front road lights

Optional
12V electric supply on the top of the boom (on fixed part)
Air suspension fabric seat - GRAMMER
Document holder
Flat Led Rotating Beacon
Manual air conditioning
On-board quick charger 9kW
Phone support
Rear window with de-icing
Speed limiter
Tuner car radio (50 W)





Head Office

B.P. 249 - 430 rue de l'Aubinière 44150 Ancenis Cedex - France Tel: +33 (0)2 40 09 10 11 - Fax: +33 (0)2 40 09 10 97 www.manitou.com



This publication provides a description of the configuration versions and options for Manitou products, which may differ for equipment. The equipment presented in this brochure may be part of a series, as an option, or it may not be available, depending on the versions. Manitou reserves the right, at any time and without notice, to amend the specifications described and represented. The specifications provided do not bind the manufacturer. For more details, please contact your Manitou agent. This is not a contractually binding document. The presentation of the products is not contractually binding. List of specifications non-exhaustive. The logos as well as the visual identity of the company are owned by Manitou and cannot be used without authorisation. All rights reserved. The photos and diagrams contained in this brochure are only provided for consultation and information purposes.

MANITOU BF SA - Limited company with board of directors - Share capital: 39,668,399 euros - 857 802 508 RCS Nantes