Technical sheet:

MRT 2260 E

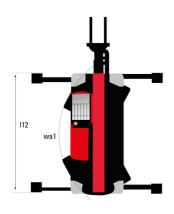


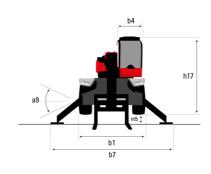


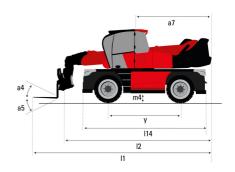


Consolition	ne de la companya de	
Capacities	Metric	
Max. capacity	6000 kg	
Max. lifting height	21.80 m	
Maximum outreach	18.20 m	
Weight and dimensions		
Overall length (with forks)	l1 8.17 m	
Length to face of forks	l2 6.97 m	
Overall width	b1 2.50 m	
Overall height	h17 3.10 m	
Overall cab width	b4 0.96 m	
Ground clearance	m4 0.38 m	
Wheelbase	y 3.05 m	
Tilt-up angle	a4 12°	
Tilt-down angle	a5 110°	
Turret rotation	360°	
Overall weight	18000 kg	
Forks length / width / section	I / e / s 100 mm x 1200 mm x 60 mm	
Wheels	17070	
Standard tires	445/65 R22,5	
Drive wheels (front / rear)	2/2	
Steering mode	2 wheel steer, 4 wheel steer, Crab m	ode
Steering mode Stabilisers	Z wheel steer, 4 wheel steer, Crab m	oue
	71	
Stabilizers Type	Telescopic Duplex	
Controls with stabs	Stabs Commands Individual or Simulta	neous
Electric circuit		
Number of batteries / Battery voltage	2 x 12 V	
12V Battery capacity	120 Ah	
Battery starting current	(EN)850 A	
Engine/Battery		
Battery technology	Lithium-ion	
Battery capacity	105 Ah	
Battery nominal voltage	624 V	
Battery max. voltage	680 V	
Battery energy	65 kW/h	
Electric engine power rating	107 kW	
Hydraulic motor power	84 kW	
Charger Power / Phase / Current type	11 kW / Single-phase or three-phase	/ AC
Transmission		
Transmission type	Electrical	
Number of gears (forward / reverse)	2/2	
Max. travel speed	37 km/h	
Drawbar pull	8600 daN	
·	4300 daN	
Drawbar pull continuous		
Parking brake	Automatic negative parking brake	
Service brake	Oil-immersed multi-discs braking on fror axles	it & rea
Performances	and and an area area area area area area area a	
Max Gradeability (laden / unladen)	36 % / 48 %	
Gradeability continuous (laden / unladen)	18 % / 23 %	
	10 % / 23 %	
Hydraulics	Plant displacement sixty	
Hydraulic pump type	Fixed displacement piston	
Hydraulic flow	175 l/min	
Hydraulic Pressure	350 bar	
Hydraulic tank capacity	200 I	
Noise and vibration		
Noise at driving position (LpA)	65 dB	
Noise to environment (LwA)	103 dB	
Vibration on hands/arms	< 2.50 m/s ²	
Miscellaneous		
Steering wheels (front / rear)	2/2	
Controls	2 Joysticks	
Cab certification	Cabin ROPS - FOPS level 2	
Attachment recognition system (E-Reco)	Standard	

MRT 2260 e - Dimensional drawing







Other data	
Length of frame	
Wheelbase	
Ground clearance	
Counterweight offset (turret at 90Ű)	
Tilt-up angle	
Tilt-down angle	
Overall length at stabilisers	
External turning radius (over tyres)	
Overall width with stabilisers extended	
Overall height	
Frame leveling corrector	
Ground clearance under front tires on stabilizers	

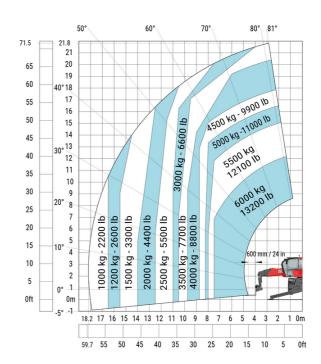
	Metric
l14	5.69 m
у	3.05 m
m4	0.38 m
a7	2.97 m
a4	12 °
a5	110°
l12	5.30 m
Wa1	4.46 m
b7	5.79 m
h17	3.10 m
a9	+/- 7 °
m5	0.43 m

MRT 2260 e - Load chart

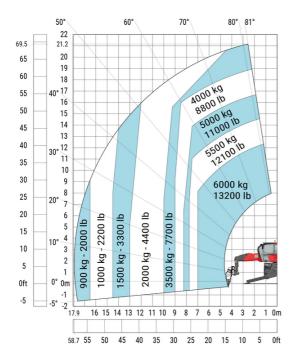
Machine on tires with forks Metric

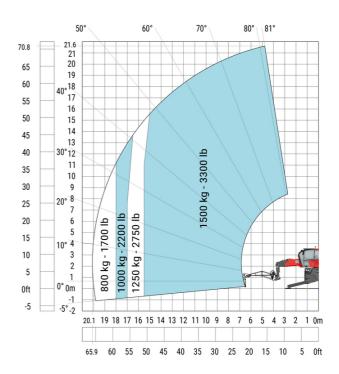
80° 81° 70° 70.2 21.4 50° 20 65 19 60 18 17 55 16 50 15 40° 14 4500 kg - 9900 lb 13 40 12 11 35 10 30 25 20 1500 kg - 3300 lb 2000 kg - 4400 lb 2500 kg - 5500 lb 3000 kg - 6600 lb 4000 kg - 8800 lb 1000 kg - 2200 lb 500 kg - 1100 lb 300 kg - 660 lb 15 10 5 0ft 15 14 13 12 11 10 40 35 30 25 20 15

Machine on lowered stabilisers with forks (CAF) Metric




Machine on lowered stabilisers with winch 6000 kg (Metric) Machine on lowered stabilisers with 1500 kg jib with winch (Metric)

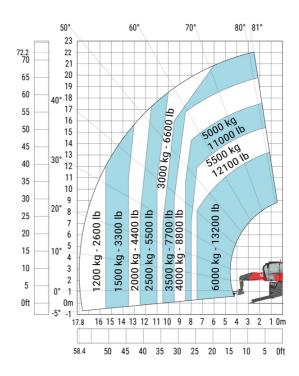




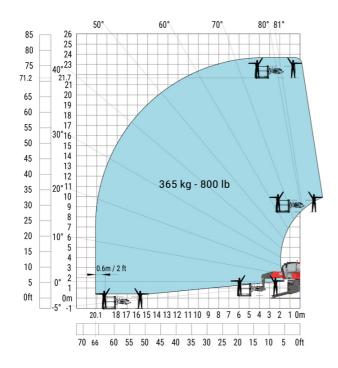
Machine on lowered stabilisers with extensible jib with winch (Metric)

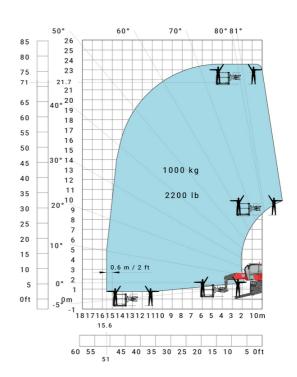


Machine on lowered stabilisers with hook 6000 kg (Metric)



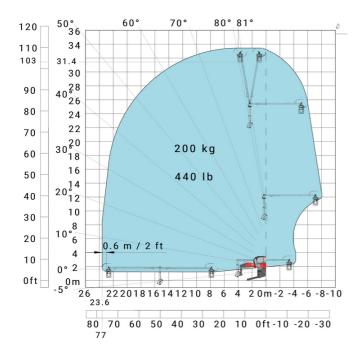
Machine on lowered stabilisers with 365 kg platform Metric Machine on lowered stabilisers with 1000 kg platform Metric

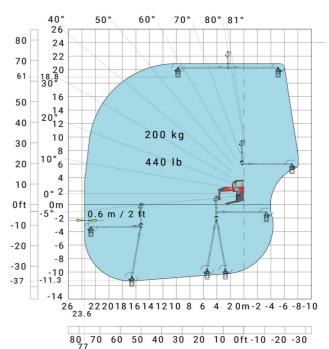




Machine on lowered stabilisers with 3D positive Metric

Machine on lowered stabilisers with 3D positive / negative Metric





Equipment

Equipment: E-xtra generator 18.4 kW

Engine	Metric
Engine brand / norm	Yanmar / Stage V / Tier 4
Engine model	3TNV80F-ZXKMU
Number of cylinders - Capacity of cylinders	3 - 1267 cm ³
Max. torque / Engine rotation (min)	74.50 Nm @ 1900 rpm
Power	18.40 kW
Engine rotation	2800 rpm
Engine cooling system	Water cooled
I.C. Engine power rating	25 Hp
Tank capacities	
Fuel tank	65
Engine oil	3.40





Head Office

B.P. 249 - 430 rue de l'Aubinière 44150 Ancenis Cedex - France Tel: +33 (0)2 40 09 10 11 - Fax: +33 (0)2 40 09 10 97 www.manitou.com



This publication provides a description of the configuration versions and options for Manitou products, which may differ for equipment. The equipment presented in this brochure may be part of a series, as an option, or it may not be available, depending on the versions. Manitou reserves the right, at any time and without notice, to amend the specifications described and represented. The specifications provided do not bind the manufacturer. For more details, please contact your Manitou agent. This is not a contractually binding document. The presentation of the products is not contractually binding. List of specifications non-exhaustive. The logos as well as the visual identity of the company are owned by Manitou and cannot be used without authorisation. All rights reserved. The photos and diagrams contained in this brochure are only provided for consultation and information purposes.

MANITOU BF SA - Limited company with board of directors - Share capital: 39,668,399 euros - 857 802 508 RCS Nantes