Technical sheet:

MRT 2260 E

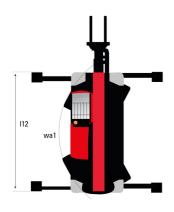


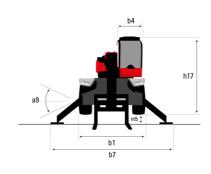


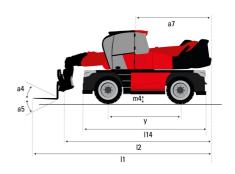


Consolition	The state of the s
Capacities	Metric
Max. capacity	6000 kg
fax. lifting height	21.80 m
faximum outreach	18.20 m
leight and dimensions	
verall length (with forks)	I1 8.17 m
ength to face of forks	12 6.97 m
verall width	b1 2.50 m
verall height	h17 3.10 m
verall cab width	b4 0.96 m
round clearance	m4 0.38 m
/heelbase	y 3.05 m
ilt-up angle	a4 12 °
ilt-down angle	a5 110°
urret rotation	360 °
verall weight	18000 kg
orks length / width / section	I / e / s 100 mm x 1200 mm x 60 mm
/heels	17 e / S 100 mm x 1200 mm x 00 mm
	445/65 R22,5
tandard tires	· · · · · · · · · · · · · · · · · · ·
rive wheels (front / rear)	2/2
teering mode	2 wheel steer, 4 wheel steer, Crab mo
tabilisers	
tabilizers Type	Telescopic Duplex
Controls with stabs	Stabs Commands Individual or Simultan
lectric circuit	
lumber of batteries / Battery voltage	2 x 12 V
2V Battery capacity	120 Ah
lattery starting current	(EN)850 A
ingine/Battery	
Battery technology	Lithium-ion
Battery capacity	105 Ah
Battery nominal voltage	624 V
Battery max. voltage	680 V
Sattery energy	65 kW/h
Electric engine power rating	107 kW
lydraulic motor power	84 kW
Charger Power / Phase / Current type	11 kW / Single-phase or three-phase /
Transmission	TT KIT / Single phase of three phase /
Transmission type	Electrical
•	2/2
lumber of gears (forward / reverse)	
fax. travel speed	37 km/h
rawbar pull	8600 daN
Prawbar pull continuous	4300 daN
Parking brake	Automatic negative parking brake
Service brake	Oil-immersed multi-discs braking on from axles
Performances	dxies
	050-4400
Max Gradeability (laden / unladen)	36 % / 48 %
Gradeability continuous (laden / unladen)	18 % / 23 %
lydraulics	
lydraulic pump type	Fixed displacement piston
lydraulic flow	175 l/min
ydraulic Pressure	350 bar
ydraulic tank capacity	200 I
oise and vibration	
oise at driving position (LpA)	65 dB
loise to environment (LwA)	103 dB
ibration on hands/arms	< 2.50 m/s ²
/iscellaneous	
teering wheels (front / rear)	2/2
Controls	2 Joysticks
ab certification	Cabin ROPS - FOPS level 2
, 42 00.11.104.01.	Cabili Not 5 - 1 OF3 level 2

MRT 2260 e - Dimensional drawing







Other data	
Length of frame	
Wheelbase	
Ground clearance	
Counterweight offset (turret at 90Ű)	
Tilt-up angle	
Tilt-down angle	
Overall length at stabilisers	
External turning radius (over tyres)	
Overall width with stabilisers extended	
Overall height	
Frame leveling corrector	
Ground clearance under front tires on stabilizers	

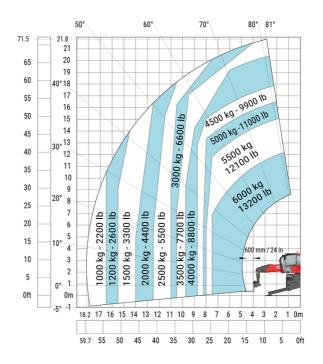
	Metric
l14	5.69 m
у	3.05 m
m4	0.38 m
a7	2.97 m
a4	12 °
a5	110°
l12	5.30 m
Wa1	4.46 m
b7	5.79 m
h17	3.10 m
a9	+/- 7 °
m5	0.43 m

MRT 2260 e - Load chart

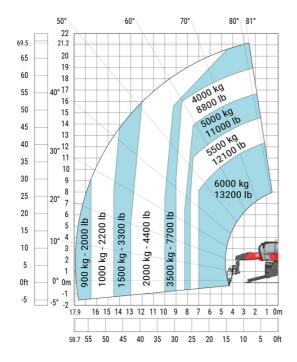
Machine on tires with forks Metric

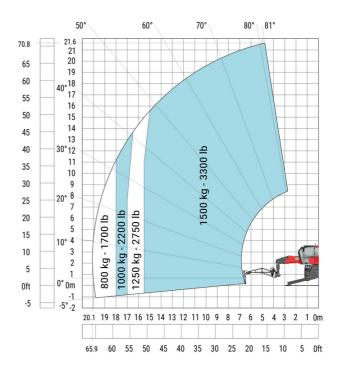
70° 80° 81° 70.2 21.4 50° 20 65 19 60 18 17 55 16 50 15 40° 14 4500 kg - 9900 lb 13 40 12 11 35 10 30 25 20 1500 kg - 3300 lb 2000 kg - 4400 lb 2500 kg - 5500 lb 3000 kg - 6600 lb 4000 kg - 8800 lb 1000 kg - 2200 lb 500 kg - 1100 lb 300 kg - 660 lb 15 10 5 0ft 15 14 13 12 11 10 40 35 30 25 20 15

Machine on lowered stabilisers with forks (CAF) Metric




Machine on lowered stabilisers with winch 6000 kg (Metric) Machine on lowered stabilisers with 1500 kg jib with winch (Metric)

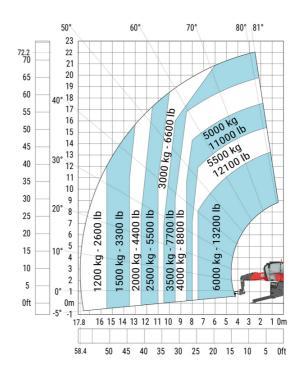




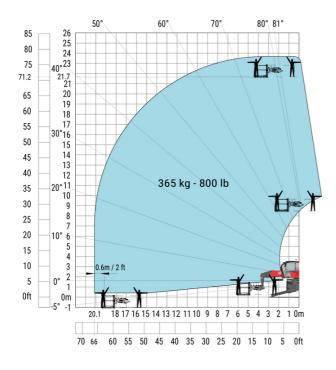
Machine on lowered stabilisers with extensible jib with winch (Metric)

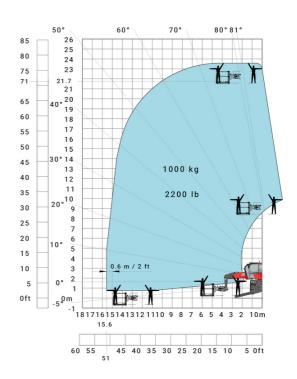


Machine on lowered stabilisers with hook 6000 kg (Metric)



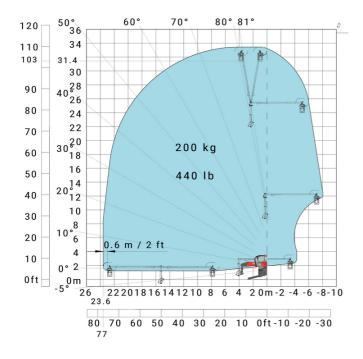
Machine on lowered stabilisers with 365 kg platform Metric Machine on lowered stabilisers with 1000 kg platform Metric

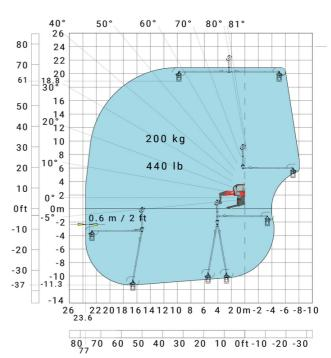




Machine on lowered stabilisers with 3D positive Metric

Machine on lowered stabilisers with 3D positive / negative Metric





Equipment

Equipment: E-xtra generator 18.4 kW

Engine	Metric
Engine brand / norm	Yanmar / Stage V / Tier 4
Engine model	3TNV80F-ZXKMU
Number of cylinders - Capacity of cylinders	3 - 1267 cm ³
Max. torque / Engine rotation (min)	74.50 Nm @ 1900 rpm
Power	18.40 kW
Engine rotation	2800 rpm
Engine cooling system	Water cooled
I.C. Engine power rating	25 Hp
Tank capacities	
Fuel tank	65 I
Engine oil	3.40





Head Office

B.P. 249 - 430 rue de l'Aubinière 44150 Ancenis Cedex - France Tel: +33 (0)2 40 09 10 11 - Fax: +33 (0)2 40 09 10 97 www.manitou.com



This publication provides a description of the configuration versions and options for Manitou products, which may differ for equipment. The equipment presented in this brochure may be part of a series, as an option, or it may not be available, depending on the versions. Manitou reserves the right, at any time and without notice, to amend the specifications described and represented. The specifications provided do not bind the manufacturer. For more details, please contact your Manitou agent. This is not a contractually binding document. The presentation of the products is not contractually binding. List of specifications non-exhaustive. The logos as well as the visual identity of the company are owned by Manitou and cannot be used without authorisation. All rights reserved. The photos and diagrams contained in this brochure are only provided for consultation and information purposes.

MANITOU BF SA - Limited company with board of directors - Share capital: 39,668,399 euros - 857 802 508 RCS Nantes