Technical sheet:

MRT 2260 E

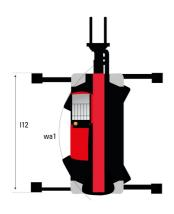


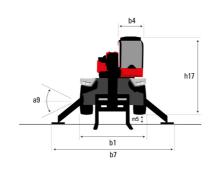


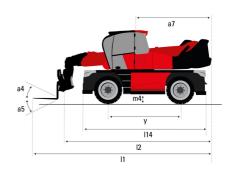


	MRT 2260 E Created on May 1, 2024 at 2:58:11 AM U
Capacities	Metric
Max. capacity	6000 kg
Max. lifting height	21.80 m
Max. outreach	18.20 m
Weight and dimensions	
Overall length (with forks)	l1 8.17 m
ength to face of forks	l2 6.97 m
Overall width	b1 2.50 m
Overall height	h17 3.10 m
Overall cab width	b4 0.96 m
Ground clearance	m4 0.38 m
Wheelbase	y 3.05 m
Filt-up angle	a4 12 °
Filt-down angle	a5 110°
Furret rotation	360 °
Overall weight	18000 kg
Forks length / width / section	I / e / s 100 mm x 1200 mm x 60 mm
Wheels	
Standard tires	445/65 R22,5
Drive wheels (front / rear)	2/2
Steering mode	2 wheel steer, 4 wheel steer, Crab mode
Stabilisers	2 most steer,
Stabs Type	Telescopic Duplex
Controls with stabs	Stabs Commands Individual or Simultaneous
Electric circuit	Stable Communication of Chinaratic Coast
Number of batteries / Battery voltage	2 x 12 V
12V Battery capacity	120 Ah
Battery starting current	(EN)850 A
Engine/Battery	(2.1)000 /1
Battery technology	Lithium-ion
Battery capacity	105 Ah
Battery nominal voltage	624 V
Battery max. voltage	680 V
Battery energy	65 kWh
Drive motor power	107 kW
Hydraulic motor power	84 kW
On-board Charger Power / Phase / Current	11 kW / Single-phase or three-phase / AC
Transmission	11 km / olligic pilase of affect pilase / Ao
Transmission type	Electrical
Number of gears (forward / reverse)	2/2
Max. travel speed	37 km/h
Drawbar pull max / continuous	8600 daN / 4300 daN
·	
Parking brake	Automatic negative parking brake
Service brake	Oil-immersed multi-discs braking on front & rea axles
Performances	
Max Gradeability (laden / unladen)	36 % / 48 %
Gradeability continuous (laden / unladen)	18 % / 23 %
lydraulics	
lydraulic pump type	Fixed displacement piston
lydraulic flow	175 l/min
lydraulic Pressure	350 bar
Hydraulic tank capacity	200 I
loise and vibration	
Noise at driving position (LpA)	65 dB
Noise to environment (LwA)	103 dB
Miscellaneous	100 ub
Steering wheels (front / rear)	2/2
Controls	2 / 2 2 Joysticks
Safety cab homologation	ROPS - FOPS level 2 cab
Jurey our nomologation	NOTO - 1 OFO IEVEL Z COU

MRT 2260 e - Dimensional drawing







	Other data
	Length of frame
	Wheelbase
	Ground clearance
	Counterweight offset (turret at 90°)
	Tilt-up angle
	Tilt-down angle
	Overall length at stabilisers
	External turning radius (over tyres)
	Overall width with stabilisers extended
	Overall height
	Frame leveling corrector
	Ground clearance under front tires on stabilizers

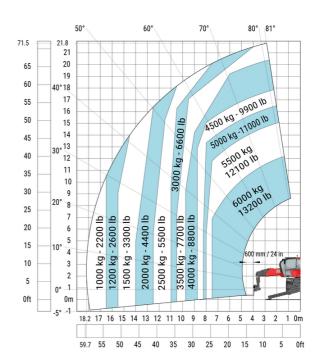
	Metric
l14	5.69 m
у	3.05 m
m4	0.38 m
a7	2.97 m
a4	12 °
a5	110°
l12	5.30 m
Wa1	4.46 m
b7	5.79 m
h17	3.10 m
a9	+/- 7 °
m5	0.43 m

MRT 2260 e - Load chart

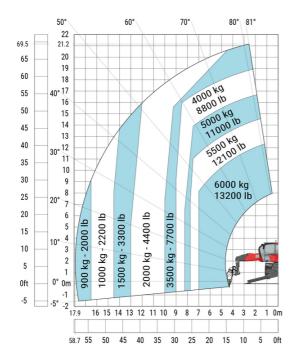
Machine on tyres with forks Metric


70° 80° 81° 70.2 21.4 50° 20 65 19 60 18 17 55 16 50 15 40° 14 13 4500 kg - 9900 lb 40 12 11 35 10 30 25 20 1500 kg - 3300 lb 2000 kg - 4400 lb 2500 kg - 5500 lb 3000 kg - 6600 lb 4000 kg - 8800 lb 1000 kg - 2200 lb 500 kg - 1100 lb 300 kg - 660 lb 15 10 5 0ft 15 14 13 12 11 10 40 35 30 25 20 15

Machine on lowered stabilisers with forks (CAF) Metric



Machine on lowered stabilisers with winch 6000 kg (Metric) Machine on lowered stabilisers with 1500 kg jib with winch (Metric)

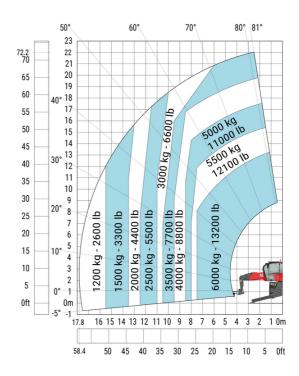




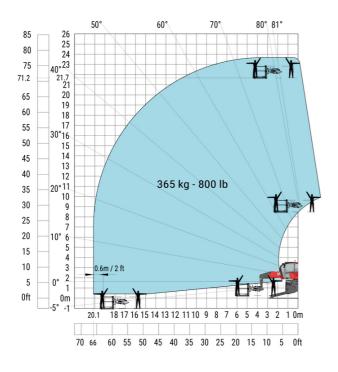
Machine on lowered stabilisers with extensible jib with winch (Metric)

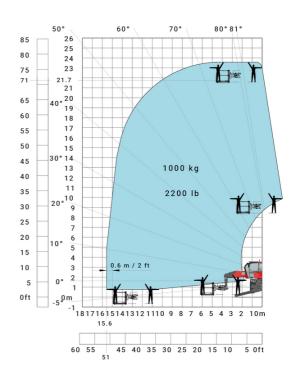
50° 60° 81° 70° 80° 21.4 70.2 20 65 19 40° 18 17 55 16 50 15 14 45 13 40 30° 12 35 10 30 800 kg - 1700 lb 20° 8 25 7 6 5 4) kg - 880 lb) kg - 1100 lb) kg - 1500 lb 20 15 10 3 0ft -5 -2 23 22 21 20 19 18 17 16 15 14 13 12 11 10 9 4 3 8 80.4 75 70 65 60 55 50 45 40 35 30 25 20 15 10

Machine on lowered stabilisers with hook 6000 kg (Metric)



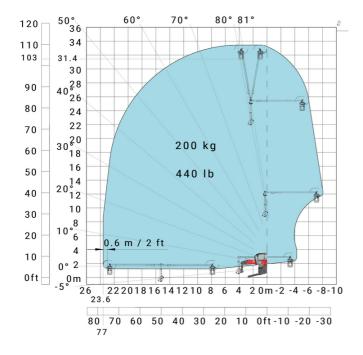
Machine on lowered stabilisers with 365 kg platform Metric Machine on lowered stabilisers with 1000 kg platform Metric

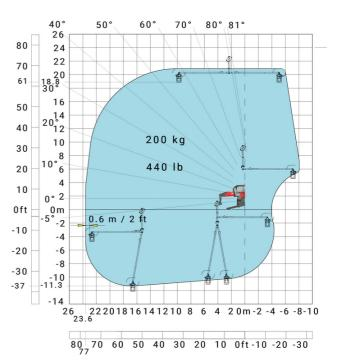




Machine on lowered stabilisers with 3D positive Metric

Machine on lowered stabilisers with 3D positive / negative Metric





Equipment

Standaro

Equipment: E-xtra generator 18.4 kW

Capacities	Metric
Fuel tank	65 I
Engine oil	3.40
Engine	
Engine brand / norm	Yanmar / Stage V / Tier 4
Engine model	3TNV80F-ZXKMU
Number of cylinders - Capacity of cylinders	3 - 1267 cm ³
Max. torque	74.50 Nm
Power	18.40 kW
Engine rotation	2800 rpm
Engine rotation (min)	1900 rpm
Engine cooling system	Water cooled
I.C. Engine power rating	25 Hp





Head Office

B.P. 249 - 430 rue de l'Aubinière 44150 Ancenis Cedex - France Tel: +33 (0)2 40 09 10 11 - Fax: +33 (0)2 40 09 10 97 www.manitou.com



This publication provides a description of the configuration versions and options for Manitou products, which may differ for equipment. The equipment presented in this brochure may be part of a series, as an option, or it may not be available, depending on the versions. Manitou reserves the right, at any time and without notice, to amend the specifications described and represented. The specifications provided do not bind the manufacturer. For more details, please contact your Manitou agent. This is not a contractually binding document. The presentation of the products is not contractually binding. List of specifications non-exhaustive. The logos as well as the visual identity of the company are owned by Manitou and cannot be used without authorisation. All rights reserved. The photos and diagrams contained in this brochure are only provided for consultation and information purposes.

MANITOU BF SA - Limited company with board of directors - Share capital: 39,668,399 euros - 857 802 508 RCS Nantes