Technical sheet :

# **MRT 2660 E**







1.11		e.eatea e agaet 10, 2020 at 1101 / an e
		Metric
		6000 kg
		25.90 m
		21.70 m
		21.70 m
	1	9.28 m
	12	8.08 m
	b1	2.50 m
	h17	3.10 m
	b4	0.96 m
	m4	0.38 m
	у	3.05 m
	a4	12 °
	a5	110 °
		360 °
		18000 kg
	l/e/s	100 mm x 1200 mm x 60 mm
		445/65 R22,5
		2/2
		2 wheel steer, 4 wheel steer, Crab mode
		Telescopic Duplex
		Stabs Commands Individual or Simultaneous
		2 x 12 V
		120 Ah
		(EN)850 A
		Lithium-ion
		105 Ah
		624 V
		680 V
		65 kW/h
		107 kW
		84 kW
		84 кw 11 kW / Single-phase or three-phase / AC
		TT KW / Single-phase of thee-phase / AC
		Electrical
		Electrical
		2 / 2
		37 km/h
		8600 daN
		4300 daN
		Automatic negative parking brake
		Oil-immersed multi-discs braking on front & real axles
		36 % / 48 %
		18 % / 23 %
		Fixed displacement piston
		175 l/min
		350 bar
		200 l
		2001
		65 dB
		103 dB
		< 2.50 m/s²
		2/2
		2/2
		2 Joysticks

Capacities Max. capacity Max. lifting height Maximum outreach Weight and dimensions Overall length (with forks) Length to face of forks Overall width Overall height Overall cab width Ground clearance Wheelbase Tilt-up angle Tilt-down angle Turret rotation Overall weight

Forks length / width / section

Number of batteries / Battery voltage

Charger Power / Phase / Current type

Number of gears (forward / reverse)

Max Gradeability (laden / unladen) Gradeability continuous (laden / unladen)

Attachment recognition system (E-Reco)

12V Battery capacity Battery starting current Engine/Battery Battery technology Battery capacity Battery nominal voltage Battery max. voltage Battery energy Electric engine power rating Hydraulic motor power

Transmission Transmission type

Max. travel speed Drawbar pull Drawbar pull continuous Parking brake Service brake Performances

 Hydraulics

 Hydraulic pump type

 Hydraulic flow

 Hydraulic Pressure

 Hydraulic tank capacity

 Noise and vibration

 Noise at driving position (LpA)

 Noise to environment (LwA)

 Vibration on hands/arms

 Miscellaneous

 Steering wheels (front / rear)

Controls Cab certification

 Wheels

 Standard tires

 Drive wheels (front / rear)

 Steering mode

 Stabilisers

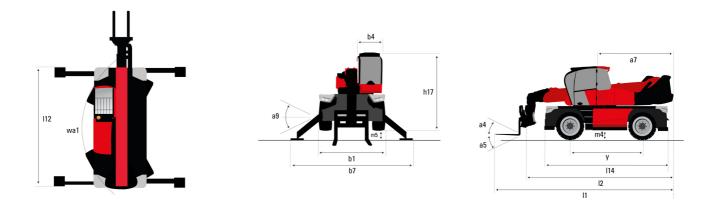
 Stabilizers Type

 Controls with stabs

 Electric circuit

MRT 2660 E Created on August 13, 2025 at 1:51 AM UTC

# MRT 2660 e - Dimensional drawing

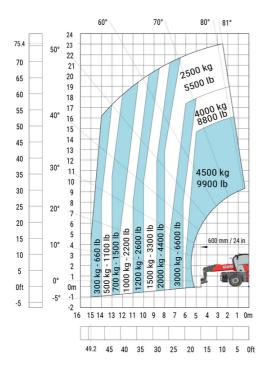


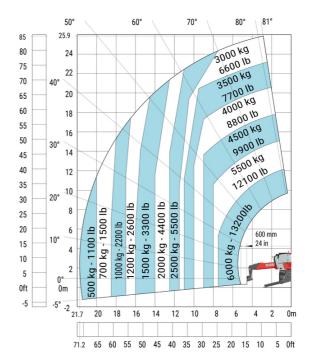
Other data		Metric
Length of frame	114	5.69 m
Wheelbase	у	3.05 m
Ground clearance	m4	0.38 m
Counterweight offset (turret at 90°)	a7	2.97 m
Tilt-up angle	a4	12 °
Tilt-down angle	a5	110 °
Overall length at stabilisers	112	5.30 m
External turning radius (over tyres)	Wa1	4.46 m
Overall width with stabilisers extended	b7	5.79 m
Overall height	h17	3.10 m
Frame leveling corrector	а9	+/- 7 °
Ground clearance under front tires on stabilizers	m5	0.43 m

### MRT 2660 e - Load chart

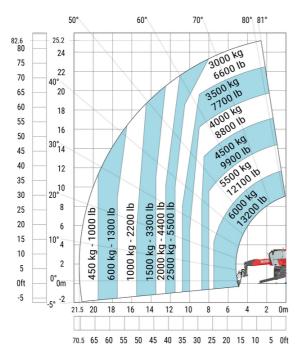
### Machine on tires with forks Metric







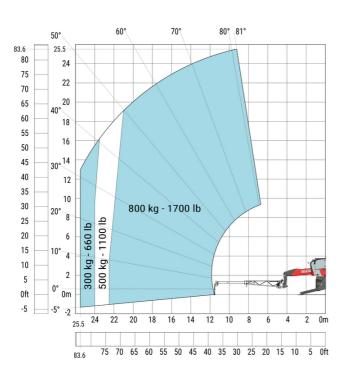
Machine on lowered stabilisers with winch 6000 kg (Metric) Machine on lowered stabilisers with 1500 kg jib with winch (Metric)

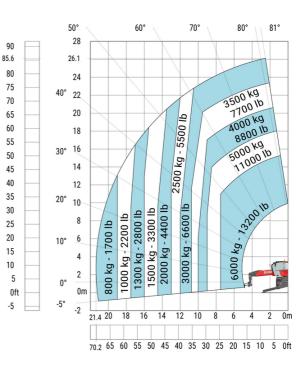


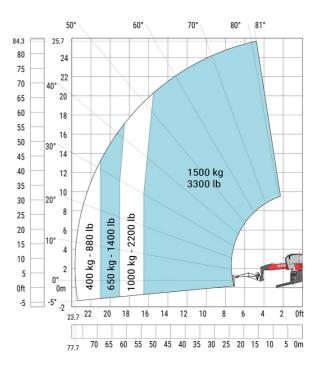


winch (Metric)

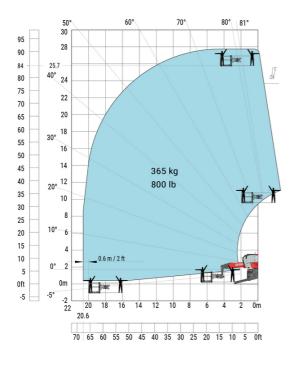




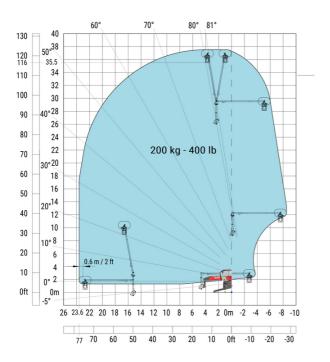




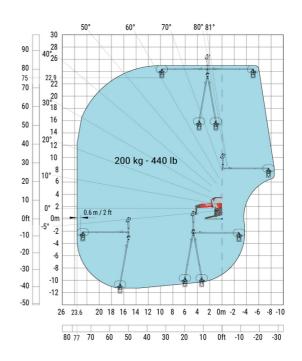
Machine on lowered stabilisers with 365 kg platform Metric Machine on lowered stabilisers with 1000 kg platform Metric



## Machine on lowered stabilisers with 3D positive Metric



Machine on lowered stabilisers with 3D positive / negative Metric



# Equipment

Optional Additional battery high voltage 65 kWh E-xtra generator 18.4 kW

60° 70° 80° 81° 30 50°28 90 The 25.7 84 80 24 22 70 40° 20 60 18 16 50 30° 14 1000 kg - 2200 lb 40 12 Đ-20°10 30 8 20 10° 6 4 0.6 m / 2 f 10 0° 2 -5° Om Oft 100 -2 18 15.6 14 12 10 6 0m 8 4 2 51 40 30 20 10 0ft

# Equipment: E-xtra generator 18.4 kW

Engine	Metric
Engine brand / norm	Yanmar / Stage V / Tier 4
Engine model	3TNV80F-ZXKMU
Number of cylinders - Capacity of cylinders	3 - 1267 cm³
Max. torque / Engine rotation (min)	74.50 Nm @ 1900 rpm
Power	18.40 kW
Engine rotation	2800 pm
Engine cooling system	Water cooled
I.C. Engine power rating	25 Hp
Tank capacities	
Fuel tank	65
Engine oil	3.40 l



Head Office B.P. 249 - 430 rue de l'Aubinière 44150 Ancenis Cedex - France Tel: +33 (0)2 40 09 10 11 - Fax: +33 (0)2 40 09 10 97 www.manitou.com



This publication provides a description of the configuration versions and options for Manitou products, which may differ for equipment. The equipment presented in this brochure may be part of a series, as an option, or it may not be available, depending on the versions. Manitou reserves the right, at any time and without notice, to amend the specifications described and represented. The specifications provided do not bind the manufacturer. For more details, please contact your Manitou agent. This is not a contractually binding document. The presentation of the products is not contractually binding. List of specifications non-exhaustive. The logos as well as the visual identity of the company are owned by Manitou and cannot be used without authorisation. All rights reserved. The photos and diagrams contained in this brochure are only provided for consultation and information purposes.

MANITOU BF SA - Limited company with board of directors - Share capital: 39,668,399 euros - 857 802 508 RCS Nantes