Technical sheet:

MRT 2660 E

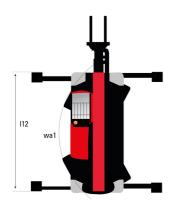


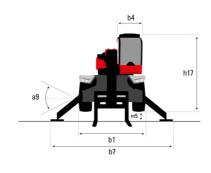


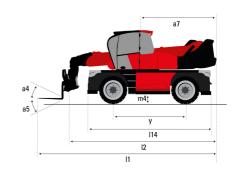


	MRT 2660 E Created on 30 April 2024 at 13:03:44 U
Capacities	Metric
Max. capacity	6000 kg
fax. lifting height	25.90 m
lax. outreach	21.70 m
eight and dimensions	
verall length (with forks)	l1 9.28 m
ength to face of forks	l2 8.08 m
verall width	b1 2.50 m
verall height	h17 3.10 m
verall cab width	b4 0.96 m
round clearance	m4 0.38 m
/heelbase	y 3.05 m
ilt-up angle	a4 12 °
ilt-down angle	a5 110°
urret rotation	360 °
verall weight	18000 kg
orks length / width / section	I / e / s 100 mm x 1200 mm x 60 mm
/heels	17 C / S 100 Hill x 1200 Hill x 00 Hill
tandard tires	445/65 R22,5
rive wheels (front / rear)	2/2
teering mode	2 wheel steer, 4 wheel steer, Crab mode
tabilisers	2 wheel steel, 4 wheel steel, Clab mode
	Telescopie Dunley
tabs Type	Telescopic Duplex
ontrols with stabs	Stabs Commands Individual or Simultaneous
lectric circuit	0.401/
lumber of batteries / Battery voltage	2 x 12 V
2V Battery capacity	120 Ah
attery starting current	(EN)850 A
ingine/Battery	
attery technology	Lithium-ion
lattery capacity	105 Ah
attery nominal voltage	624 V
attery max. voltage	680 V
attery energy	65 kWh
rive motor power	107 kW
lydraulic motor power	84 kW
In-board Charger Power / Phase / Current	11 kW / Single-phase or three-phase / AC
ransmission	
ransmission type	Electrical
umber of gears (forward / reverse)	2/2
fax. travel speed	37 km/h
rawbar pull max / continuous	8600 daN / 4300 daN
arking brake	Automatic negative parking brake
Service brake	Oil-immersed multi-discs braking on front & rea
	axles
erformances	
Max Gradeability (laden / unladen)	36 % / 48 %
Gradeability continuous (laden / unladen)	18 % / 23 %
lydraulics	
ydraulic pump type	Fixed displacement piston
ydraulic flow	175 l/min
ydraulic Pressure	350 bar
ydraulic tank capacity	200 l
oise and vibration	
oise at driving position (LpA)	65 dB
oise to environment (LwA)	103 dB
fiscellaneous	
teering wheels (front / rear)	2/2
controls	2 Joysticks
afety cab homologation	ROPS - FOPS level 2 cab
Attachment recognition system (E-Reco)	Standard

MRT 2660 e - Dimensional drawing



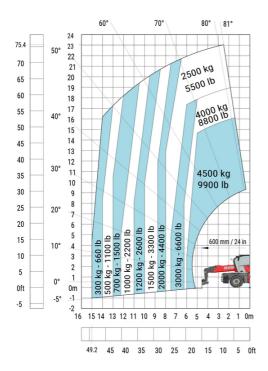




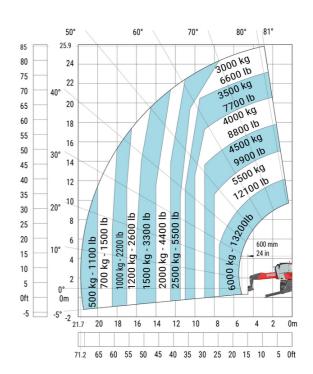
Other data		Metric
Length of frame	114	5.69 m
Wheelbase	у	3.05 m
Ground clearance	m4	0.38 m
Counterweight offset (turret at 90°)	a7	2.97 m
Tilt-up angle	a4	12 °
Tilt-down angle	a5	110 °
Overall length at stabilisers	112	5.30 m
External turning radius (over tyres)	Wa1	4.46 m
Overall width with stabilisers extended	b7	5.79 m
Overall height	h17	3.10 m
Frame leveling corrector	a9	+/- 7 °
Ground clearance under front tires on stabilizers	m5	0.43 m

MRT 2660 e - Load chart

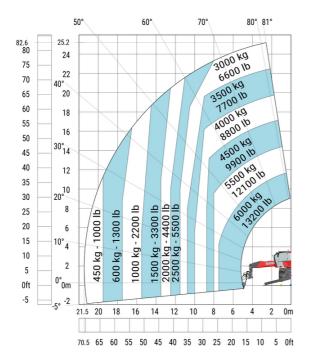
Machine on tyres with forks Metric

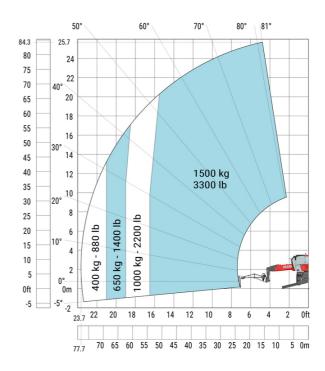


Machine on lowered stabilisers with forks (CAF) Metric



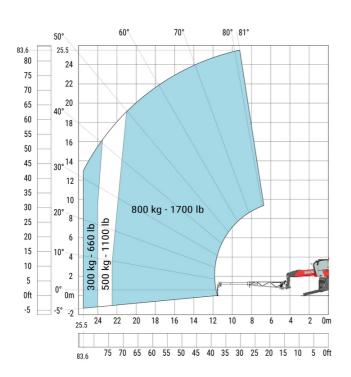
Machine on lowered stabilisers with winch 6000 kg (Metric) Machine on lowered stabilisers with 1500 kg jib with winch (Metric)

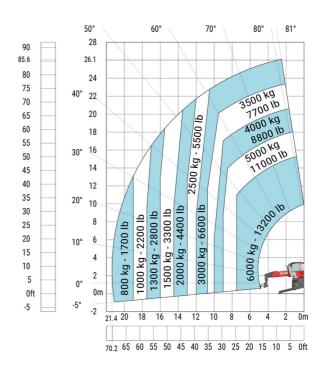




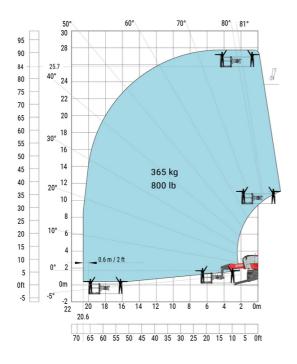
Machine on lowered stabilisers with extensible jib with winch (Metric)

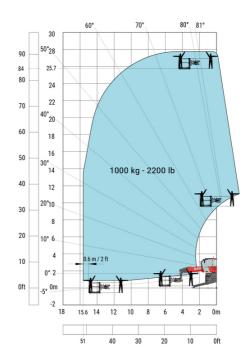
Machine on lowered stabilisers with hook 6000 kg (Metric)



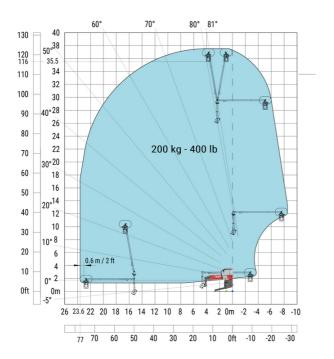


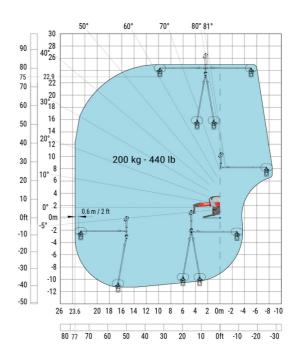
Machine on lowered stabilisers with 365 kg platform Metric Machine on lowered stabilisers with 1000 kg platform Metric











Equipment

Equipment: E-xtra generator 18.4 kW

Capacities	Metric
Fuel tank	65
Engine oil	3.40
Engine	
Engine brand / norm	Yanmar / Stage V / Tier 4
Engine model	3TNV80F-ZXKMU
Number of cylinders - Capacity of cylinders	3 - 1267 cm³
Max. torque	74.50 Nm
Power	18.40 kW
Engine rotation	2800 rpm
Engine rotation (min)	1900 rpm
Engine cooling system	Water cooled
I.C. Engine power rating	25 Hp





Head Office

B.P. 249 - 430 rue de l'Aubinière 44150 Ancenis Cedex - France Tel: +33 (0)2 40 09 10 11 - Fax: +33 (0)2 40 09 10 97 www.manitou.com



This publication provides a description of the configuration versions and options for Manitou products, which may differ for equipment. The equipment presented in this brochure may be part of a series, as an option, or it may not be available, depending on the versions. Manitou reserves the right, at any time and without notice, to amend the specifications described and represented. The specifications provided do not bind the manufacturer. For more details, please contact your Manitou agent. This is not a contractually binding document. The presentation of the products is not contractually binding. List of specifications non-exhaustive. The logos as well as the visual identity of the company are owned by Manitou and cannot be used without authorisation. All rights reserved. The photos and diagrams contained in this brochure are only provided for consultation and information purposes.

MANITOU BF SA - Limited company with board of directors - Share capital: 39,668,399 euros - 857 802 508 RCS Nantes