Technical sheet:

# **MRT 2660 E**

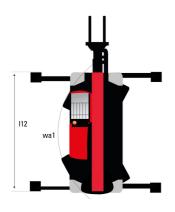


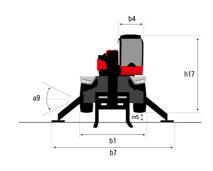


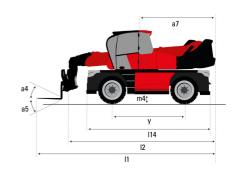


	Created on May 9, 2024 at 4:32:25 AM U
	Metric
	6000 kg
	25.90 m
	21.70 m
l1	9.28 m
12	8.08 m
	2.50 m
	3.10 m
	0.96 m
	0.38 m
	3.05 m
·	12 °
	110 °
do	360 °
1/2/2	18000 kg
1/e/s	100 mm x 1200 mm x 60 mm
	445:
	445/65 R22,5
	2/2
	2 wheel steer, 4 wheel steer, Crab mode
	Telescopic Duplex
	Stabs Commands Individual or Simultaneous
	2 x 12 V
	120 Ah
	(EN)850 A
	Lithium-ion
	105 Ah
	624 V
	680 V
	65 kWh
	107 kW
	84 kW
	11 kW / Single-phase or three-phase / AC
	3 1 2 1 1 1 1 1 1 1 1 1 1 1 1 1 1 1 1 1
	Electrical
	2 / 2
	37 km/h
	8600 daN / 4300 daN
	Automatic negative parking brake
	Oil-immersed multi-discs braking on front & real
	axles
	36 % / 48 %
	18 % / 23 %
	10.07.20.0
	Fixed displacement piston
	175 l/min
	350 bar
	200 l
	2001
	45 AD
	65 dB
	103 dB
	2/2
	2 / 2 2 Joysticks ROPS - FOPS level 2 cab
	I1 I2 b1 h17 b4 m4 y a4 a5

### MRT 2660 e - Dimensional drawing



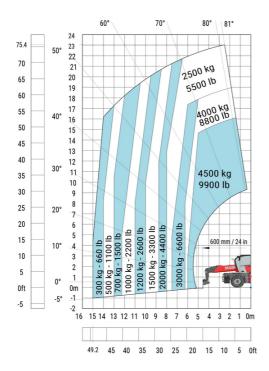




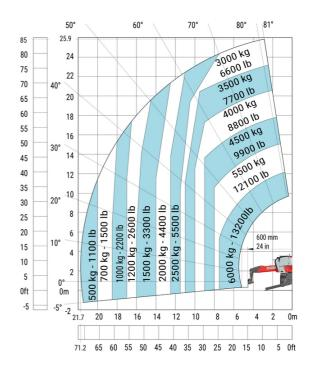
Other data		Metric
Length of frame	l14	5.69 m
Wheelbase	у	3.05 m
Ground clearance	m4	0.38 m
Counterweight offset (turret at 90°)	a7	2.97 m
Tilt-up angle	a4	12 °
Tilt-down angle	a5	110°
Overall length at stabilisers	l12	5.30 m
External turning radius (over tyres)	Wa1	4.46 m
Overall width with stabilisers extended	b7	5.79 m
Overall height	h17	3.10 m
Frame leveling corrector	a9	+/- 7 °
Ground clearance under front tires on stabilizers	m5	0.43 m

### MRT 2660 e - Load chart

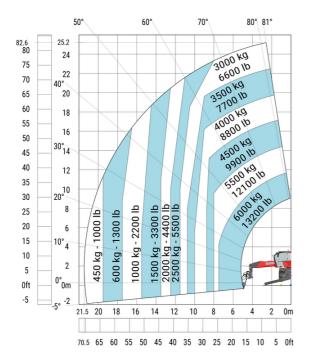
### Machine on tyres with forks Metric

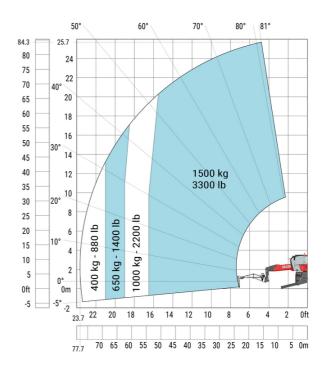


### Machine on lowered stabilisers with forks (CAF) Metric



Machine on lowered stabilisers with winch 6000 kg (Metric) Machine on lowered stabilisers with 1500 kg jib with winch (Metric)

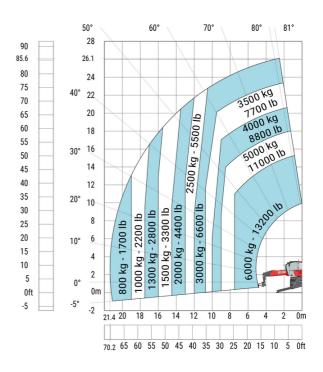




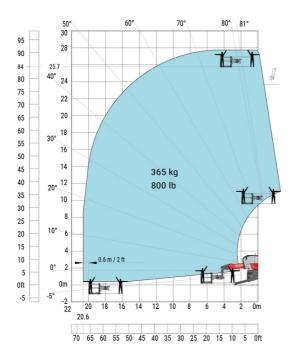
## Machine on lowered stabilisers with extensible jib with winch (Metric)

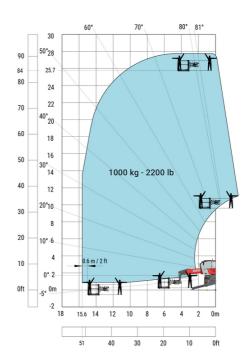
#### 80° 81° 60° 70° 50° 83.6 25.5 80 24 75 22 70 20 65 40° 60 18 55 50 45 309 40 12 35 10 30 800 kg - 1700 lb 20° 8 500 kg - 1100 lb 25 dl 099 20 6 15 10° 4 300 kg - ( 10 2 5 0° 0m 0ft -5 -2 24 22 12 20 18 16 14 10 8 0m 25.5 65 60 55 50 45 40 35 30 25 20

### Machine on lowered stabilisers with hook 6000 kg (Metric)




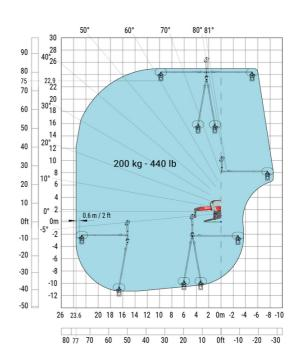
### Machine on lowered stabilisers with 365 kg platform Metric Machine on lowered stabilisers with 1000 kg platform Metric











## **Equipment**

## Equipment: E-xtra generator 18.4 kW

Capacities	Metric
Fuel tank	65 I
Engine oil	3.40 l
Engine	
Engine brand / norm	Yanmar / Stage V / Tier 4
Engine model	3TNV80F-ZXKMU
Number of cylinders - Capacity of cylinders	3 - 1267 cm³
Max. torque	74.50 Nm
Power	18.40 kW
Engine rotation	2800 rpm
Engine rotation (min)	1900 rpm
Engine cooling system	Water cooled
I.C. Engine power rating	25 Hp





### **Head Office**

B.P. 249 - 430 rue de l'Aubinière 44150 Ancenis Cedex - France Tel: +33 (0)2 40 09 10 11 - Fax: +33 (0)2 40 09 10 97 www.manitou.com



This publication provides a description of the configuration versions and options for Manitou products, which may differ for equipment. The equipment presented in this brochure may be part of a series, as an option, or it may not be available, depending on the versions. Manitou reserves the right, at any time and without notice, to amend the specifications described and represented. The specifications provided do not bind the manufacturer. For more details, please contact your Manitou agent. This is not a contractually binding document. The presentation of the products is not contractually binding. List of specifications non-exhaustive. The logos as well as the visual identity of the company are owned by Manitou and cannot be used without authorisation. All rights reserved. The photos and diagrams contained in this brochure are only provided for consultation and information purposes.

MANITOU BF SA - Limited company with board of directors - Share capital: 39,668,399 euros - 857 802 508 RCS Nantes