Technical sheet:

MHT-X 790 MINING ST3A

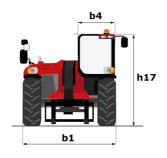


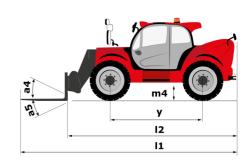


Capacities	Metric
Max. capacity	9000 kg
oad center of gravity	c 600 mm
Max. lifting height	6.80 m
Maximum outreach	3.70 m
Veight and dimensions	
Inladen weight (with forks)	13160 kg
Fround clearance	m4 0.44 m
Vheelbase	y 2.87 m
ength to face of forks	l2 5.21 m
verall width	b1 2.47 m
Overall height	h17 2.50 m
Overall cab width	b4 0.93 m
ïlt-up angle	a4 12°
ïlt-down angle	a5 125 °
ixternal turning radius (over tyres)	Wa1 4.89 m
Forks length / width / section	1/e/s 1200 mm x 200 mm x 60 mm
Vheels	., 0, 0
tandard tires	445/65 R22,5
lumber of front wheels / rear wheels	2/2
steering wheels (front / rear)	2/2
Drive wheels (front / rear)	2/2
steering mode	2 wheel steer, 4 wheel steer, Crab mode
ingine	2 micel steel, 4 micel steel, olds mode
ingine brand	Yanmar
ingine norm	Stage IIIA
ingine model	4TN107HT-5SMUF
lumber of cylinders / Capacity of cylinders	4 - 4567 cm ³
C. Engine power rating / Power	143 Hp / 105 kW
Max. torque / Engine rotation	602 Nm@1500 rpm
ingine cooling system	Water
Pattery voltage	12 V
Drawbar pull	12 V 10905 daN
Transmission	10905 dan
	Understation
ransmission type	Hydrostatic 2 / 2
Number of gears (forward / reverse)	2 / 2 35 km/h
Max. travel speed	
Parking brake	Automatic negative parking brake
Service brake	Oil-immersed multi-discs braking on front & n axles
lydraulics	
lydraulic pump type	Variable displacement pump
lydraulic flow - Pressure	185 I/min - 270 bar
Tank capacities	
ingine oil	13
uel tank	1651
loise and vibration	
loise to environment (LwA)	103 dB
fibration on hands/arms	< 2.50 m/s ²
Miscellaneous	× 2.30 III/5
Safety / Cab certification	Standard EN 15000 - Cabin ROPS - FOPS leve
Controls	JSM

MHT-X 790 Mining ST3A - Dimensional drawing

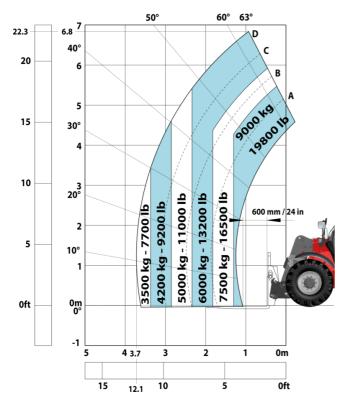




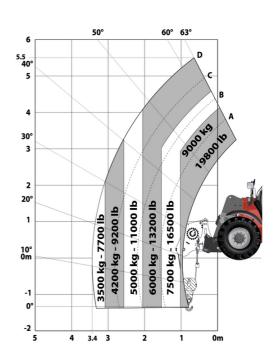


MHT-X 790 Mining ST3A - Load chart

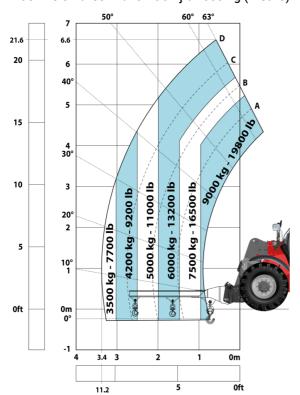
Machine on tires with forks LC 600 mm Metric



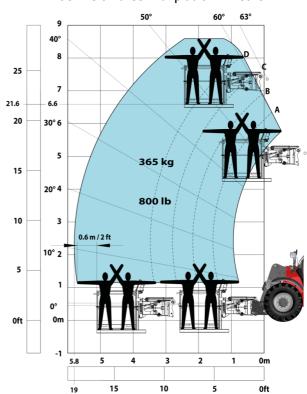
Machine on tires with winch 9000 kg (Metric)



Machine on tires with 3-hook jib 9000 kg (Metric)

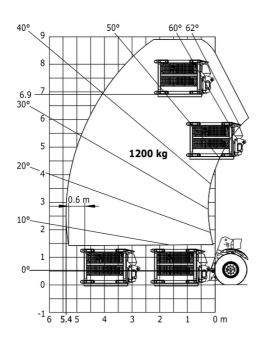


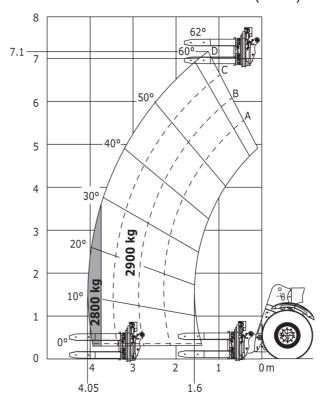
Machine on tires with platform Metric



Machine on tires with underground mining platform (Metric)

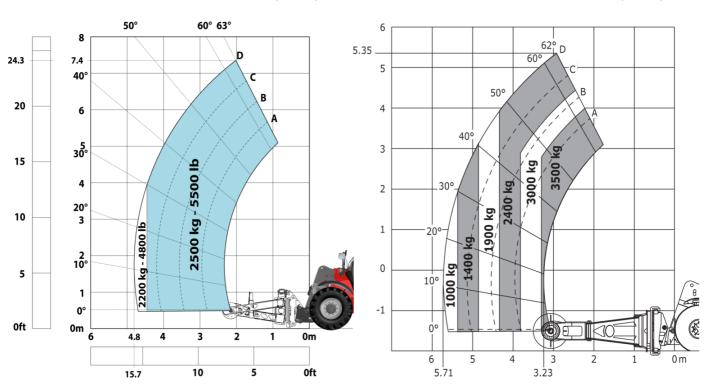
Machine on tires with tire handler TH 35 (Metric)



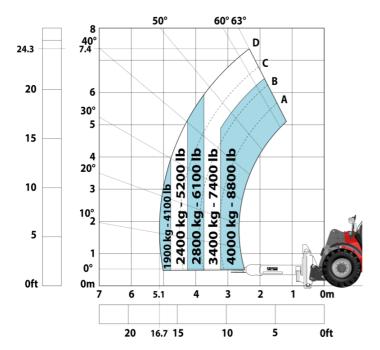


Machine on tires with tire handler TH 49 (Metric)

Machine on tires with tire handler TH 51 (Metric)



Machine on tires with cylinder handler CH 4 (Metric)



Mining Specifications

Lifting function
Clamp predisposition (controls from cabin)
Comfort Ride Control (CRC) boom suspension
Working platform predisposition with remote control
Lighting
Brake Lights ON When Park Brake ON
Flat Led Rotating Beacon
LED Flashing Lights On Cabin (Marker Lights)
LED tramming lights
LED work lights - On the top of the boom (fixed part) (x2)
LED working lights on cab (x4 : 2 front + 2 rear)
Motorization/Power
Exhaust fume purification system
Hydraulic hose sleeve burst protection
Radiator safety cap
Operator station
Roof and Windshield Guard
Other options
Battery + Starter Isolators + Jump Start Receptacle
Pneumatics
Steel mudguards
Secondary functions
Automatic greasing system (AGS) - Chassis + boom
Fast fuel filling system
Security
Guardian Angel" System Level 1
360° visibility safety system
Boom cylinder lock
Emergency steering
Emergency stop by safety valve
Emergency stop: 1 in cab, 2 on external
Engine compartment fire prevention kit
Extinguisher brackets (x3)
Fire suppression system
Fuse board protection - MHT's
High visibility reflective strips
Loose wheel nut indicators
Marking - Warning & Danger decals
Mining protection grids: right, left and back windows
Negative brakes on front & rear axles
Rear and lateral camera with cab screen
Rear bumper
Right side bumper
-
Steel Protection Guards on all working and road lights
System with attachments recognition (E-reco)
Wheel chocks

Equipment

Standard

"Guardian Angel" System Level 1

360° visibility safety system

Battery + Starter Isolators + Jump Start Receptacle

Boom cylinder lock

Brake Lights ON When Park Brake ON

Clamp predisposition (controls from cabin)

Emergency steering

Emergency stop: 1 in cab, 2 on external

Exhaust fume purification system

Extinguisher brackets (x3)

Flat Led Rotating Beacon

Fuse board protection - MHT's

High visibility reflective strips

LED Flashing Lights On Cabin (Marker Lights)

LED tramming lights

LED work lights - On the top of the boom (fixed part) (x2)

LED working lights on cab (x4: 2 front + 2 rear)

Loose wheel nut indicators

Marking - Warning & Danger decals

Mining protection grids: right, left and back windows

Negative brakes on front & rear axles

Radiator safety cap

Rear and lateral camera with cab screen

Roof and Windshield Guard

Steel Protection Guards on all working and road lights

System with attachments recognition (E-reco)

Wheel chocks

Working platform predisposition with remote control

Optional

Automatic greasing system (AGS) - Chassis + boom

Comfort Ride Control (CRC) boom suspension

Emergency stop by safety valve

Engine compartment fire prevention kit

Fast fuel filling system

 $\label{lem:fire suppression system} \label{fire suppression system}$

Hydraulic hose sleeve burst protection

. Rear bumpe

Right side bumper

Steel mudguards





Head Office

B.P. 249 - 430 rue de l'Aubinière 44150 Ancenis Cedex - France Tel: +33 (0)2 40 09 10 11 - Fax: +33 (0)2 40 09 10 97 www.manitou.com



This publication provides a description of the configuration versions and options for Manitou products, which may differ for equipment. The equipment presented in this brochure may be part of a series, as an option, or it may not be available, depending on the versions. Manitou reserves the right, at any time and without notice, to amend the specifications described and represented. The specifications provided do not bind the manufacturer. For more details, please contact your Manitou agent. This is not a contractually binding document. The presentation of the products is not contractually binding. List of specifications non-exhaustive. The logos as well as the visual identity of the company are owned by Manitou and cannot be used without authorisation. All rights reserved. The photos and diagrams contained in this brochure are only provided for consultation and information purposes.

MANITOU BF SA - Limited company with board of directors - Share capital: 39,668,399 euros - 857 802 508 RCS Nantes