Technical sheet:

# MHT 790 MINING ST5

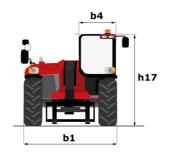


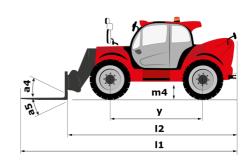


Capacities	Metric	
Max. capacity	9000 kg	
Load center of gravity	c 600 mm	
Max. lifting height	6.80 m	
Maximum outreach	3.70 m	
Weight and dimensions		
Overall length	l1 6.41 m	
Jnladen weight (with forks)	13160 kg	
Ground clearance	m4 0.44 m	
Wheelbase	y 2.87 m	
Length to face of forks	l2 5.21 m	
Overall width	b1 2.47 m	
Overall height	h17 2.50 m	
Overall cab width	b4 0.93 m	
Filt-up angle	a4 12°	
Tilt-down angle	a5 125 °	
External turning radius (over tyres)	Wa1 4.89 m	
Forks length / width / section	I / e / s 1200 mm x 200 mm x 60	mm
Wheels		
Standard tires	445/65 R22,5	
Number of front wheels / rear wheels	2/2	
Steering wheels (front / rear)	2/2	
Orive wheels (front / rear)	2/2	
Steering mode	2 wheel steer, 4 wheel steer, Cr	rab mode
Engine Control of the		
Engine brand	Yanmar	
Engine norm	Stage V, Tier 4	
Engine model	4TN107HT-5SMUF	
Number of cylinders / Capacity of cylinders	4 - 4567 cm³	
.C. Engine power rating / Power	143 Hp / 105 kW	
Max. torque / Engine rotation	602 Nm@1500 rpm	
Engine cooling system	Water	
Battery voltage	12 V	
Drawbar pull	10905 daN	
Transmission	10500 dd.11	
Transmission type	Hydrostatic	
Number of gears (forward / reverse)	2/2	
	2 / 2 35 km/h	
Max. travel speed		hank n
Parking brake	Automatic negative parking	
Service brake	Oil-immersed multi-discs braking o axles	n front & rea
Hydraulics		
Hydraulic pump type	Variable displacement pu	ımp
Hydraulic flow - Pressure	185 I/min - 270 bar	
Tank capacities	163 I/IIIII - 270 Dai	
	10.1	
Engine oil	13	
Fuel tank	165 l	
Noise and vibration	100.10	
Noise to environment (LwA)	103 dB	
Vibration on hands/arms	< 2.50 m/s <sup>2</sup>	
Miscellaneous		
Safety / Cab certification	Standard EN 15000 - Cabin ROPS -	FOPS level 2

### MHT 790 Mining ST5 - Dimensional drawing

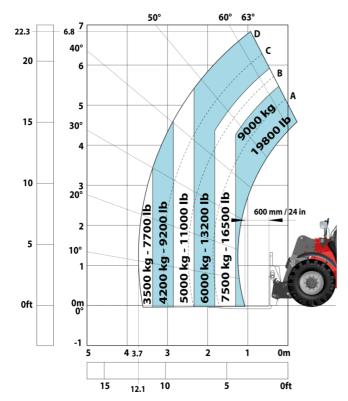




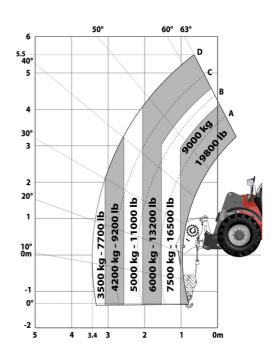


### MHT 790 Mining ST5 - Load chart

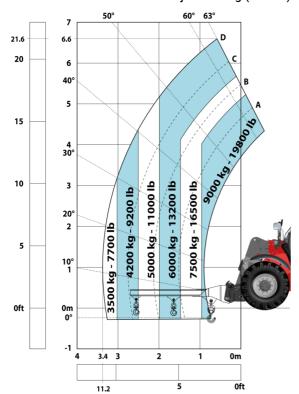
#### Machine on tires with forks LC 600 mm Metric



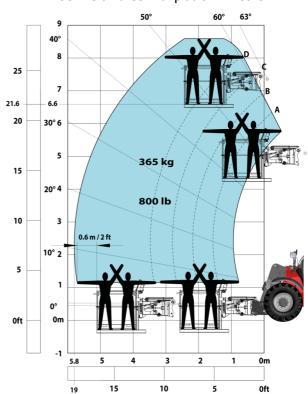
#### Machine on tires with winch 9000 kg (Metric)



### Machine on tires with 3-hook jib 9000 kg (Metric)

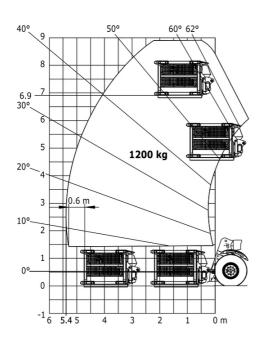


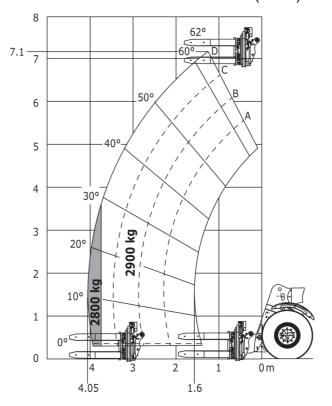
#### Machine on tires with platform Metric



Machine on tires with underground mining platform (Metric)

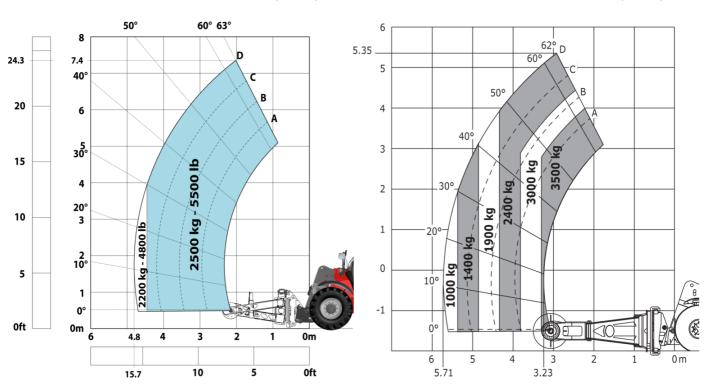
Machine on tires with tire handler TH 35 (Metric)



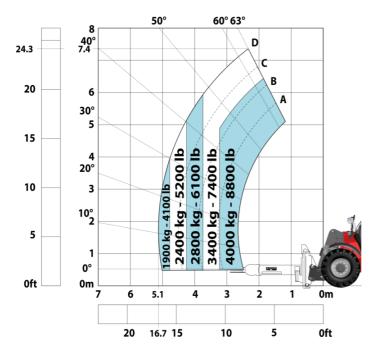


Machine on tires with tire handler TH 49 (Metric)

Machine on tires with tire handler TH 51 (Metric)



Machine on tires with cylinder handler CH 4 (Metric)



## **Mining Specifications**

	MUT 700 Mining CTE
Lifting function	MHT 790 Mining ST5
Camera in boom head with screen in cab	0
Clamp predisposition (controls from cabin)	S
Comfort Ride Control (CRC) boom suspension	0
Working platform predisposition with remote control	S
Lighting	
Brake Lights ON When Park Brake ON	S
Flat Led Rotating Beacon	S
LED Flashing Lights On Cabin (Marker Lights)	S
LED tramming lights	S
LED work lights - On the top of the boom (fixed part) (x2)	S
LED working lights on cab (x4 : 2 front + 2 rear)	S
Motorization/Power	3
Hydraulic hose sleeve burst protection	0
Radiator safety cap	S
Operator station	3
Roof and Windshield Guard	S
Other options	3
Battery + Starter Isolators + Jump Start Receptacle	S
Stainless steel tool box	S
Pneumatics	3
Steel mudguards	0
Secondary functions	O
Automatic greasing system (AGS) - Chassis + boom	0
Fast fuel filling system	0
Security	O .
'Guardian Angel" System Level 1	S
360° visibility safety system	S
Boom cylinder lock	S
Emergency steering	S
Emergency steering  Emergency stop by safety valve	0
Emergency stop by safety valve	S
Engine compartment fire prevention kit	0
Extinguisher brackets (x3)	S
3 , ,	0
Fire suppression system	S
Fuse board protection - MHT's	S
High visibility reflective strips	
Loose wheel nut indicators	S
Marking - Warning & Danger decals	S
Mining protection grids: right, left and back windows	S
Negative brakes on front & rear axles	S
Rear bumper	0
Right side bumper	0
Steel Protection Guards on all working and road lights	\$
System with attachments recognition (E-reco)	\$
Wheel chocks	S

### **Equipment**

"Guardian Angel" System Level 1

360° visibility safety system

Battery + Starter Isolators + Jump Start Receptacle

Boom cylinder lock

Brake Lights ON When Park Brake ON

Clamp predisposition (controls from cabin)

Emergency steering

Emergency stop: 1 in cab, 2 on external

Extinguisher brackets (x3)

Flat Led Rotating Beacon

Fuse board protection - MHT's

High visibility reflective strips

LED Flashing Lights On Cabin (Marker Lights)

LED tramming lights

LED work lights - On the top of the boom (fixed part) (x2)

LED working lights on cab (x4: 2 front + 2 rear)

Loose wheel nut indicators

Marking - Warning & Danger decals

Mining protection grids: right, left and back windows

Negative brakes on front & rear axles

Radiator safety cap

Roof and Windshield Guard

Stainless steel tool box

Steel Protection Guards on all working and road lights

System with attachments recognition (E-reco)

Wheel chocks

Working platform predisposition with remote control

#### Optional

Automatic greasing system (AGS) - Chassis + boom

Camera in boom head with screen in cab

Comfort Ride Control (CRC) boom suspension

Emergency stop by safety valve

Engine compartment fire prevention kit

Fast fuel filling system

Fire suppression system

Hydraulic hose sleeve burst protection

Rear bumper

Right side bumper

Steel mudguards





#### **Head Office**

B.P. 249 - 430 rue de l'Aubinière 44150 Ancenis Cedex - France Tel: +33 (0)2 40 09 10 11 - Fax: +33 (0)2 40 09 10 97 www.manitou.com



This publication provides a description of the configuration versions and options for Manitou products, which may differ for equipment. The equipment presented in this brochure may be part of a series, as an option, or it may not be available, depending on the versions. Manitou reserves the right, at any time and without notice, to amend the specifications described and represented. The specifications provided do not bind the manufacturer. For more details, please contact your Manitou agent. This is not a contractually binding document. The presentation of the products is not contractually binding. List of specifications non-exhaustive. The logos as well as the visual identity of the company are owned by Manitou and cannot be used without authorisation. All rights reserved. The photos and diagrams contained in this brochure are only provided for consultation and information purposes.

MANITOU BF SA - Limited company with board of directors - Share capital: 39,668,399 euros - 857 802 508 RCS Nantes