Technical sheet:

MHT 11250 MINING ST5

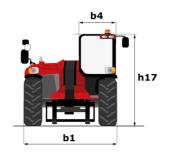


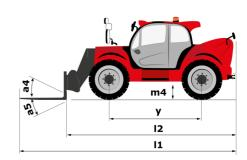


Capacities	Metric
Max. capacity	24999 kg
Load center of gravity	c 900 mm
Max. lifting height	10.60 m
Max. outreach	6 m
Weight and dimensions	
Overall length	l1 8.92 m
Unladen weight (with forks)	31610 kg
Ground clearance	m4 0.47 m
Wheelbase	y 4.10 m
Length to face of forks	12 7.12 m
Overall width	b1 2.84 m
Overall height	h17 3.03 m
Overall cab width	b4 0.95 m
	a5 105 °
Tilt-down angle	
Tilt-up angle	
External turning radius (over tyres)	Wa1 5.50 m
Forks length / width / section	I / e / s 1800 mm x 220 mm / 100 mm a9 10 °
Frame leveling corrector	a9 10 °
Wheels	
Standard tires	18.00 R25
Number of front wheels / rear wheels	2/2
Drive wheels (front / rear)	2/2
Steering mode	2 wheel steer, 4 wheel steer, Crab mod
Engine	
Engine brand	Yanmar
Engine norm	Stage V / Tier 4
Engine model	4TN107TT-6SMU2
Number of cylinders / Capacity of cylinders	4 - 4567 cm³
I.C. Engine power rating / Power	211 Hp / 155 kW
Max. torque / Engine rotation	805 Nm@1500 rpm
Engine cooling system	Water
Number of batteries	2
Battery voltage	12 V
Transmission	
Transmission type	Hydrostatic
Number of gears (forward / reverse)	2/2
Max. travel speed	25 km/h
Parking brake	Automatic negative parking brake
Service brake	Oil-immersed multi-discs braking on front axles
Gradeability (laden / unladen)	57.70 % / 31.50 %
Hydraulics	
Hydraulic pump type	Variable displacement pump
Hydraulic flow - Pressure	275 l/min - 350 bar
Tank capacities	
Engine oil	13 l
Hydraulic oil	290 I
Fuel tank	315
Miscellaneous	
Safety cab homologation	ROPS - FOPS level 2 cab
Controls	JSM

MHT 11250 Mining ST5 - Dimensional drawing

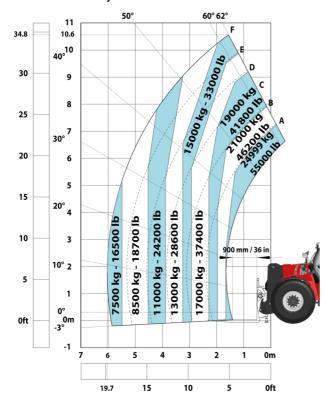




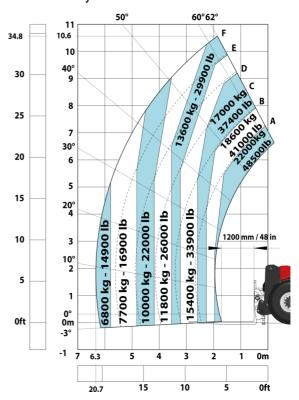


MHT 11250 Mining ST5 - Load chart

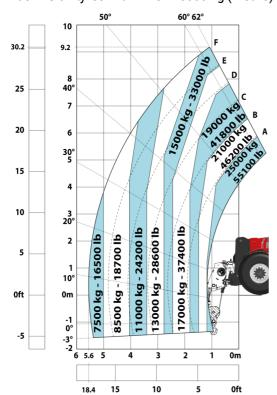
Machine on tyres with forks LC 900 mm Metric



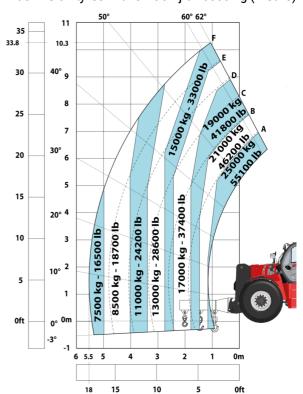
Machine on tyres with forks LC 1200 mm Metric



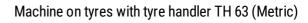
Machine on tyres with winch 25000 kg (Metric)

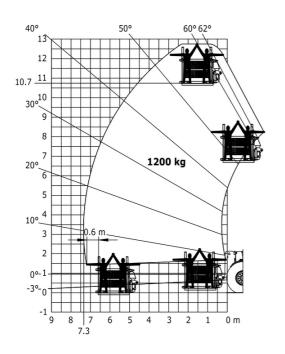


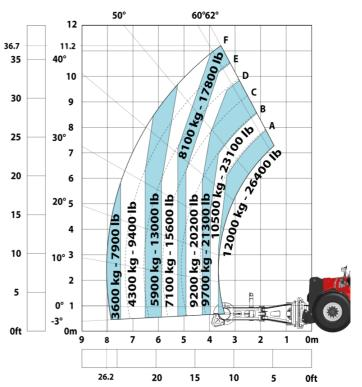
Machine on tyres with 3-hook jib 25000 kg (Metric)



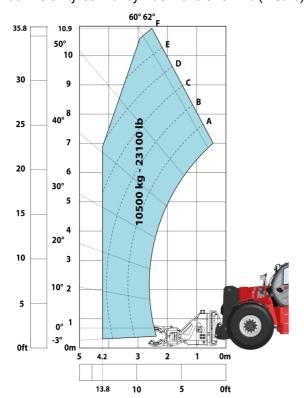
Machine on tyres with underground mining platform (Metric)







Machine on tyres with cylinder handler CH 10 (Metric)



Mining Specifications

	MUT 11050 Mining OTF
Lifting function	MHT 11250 Mining ST5
Camera in boom head with screen in cab	0
Clamp predisposition (controls from cabin)	S
Working platform predisposition with remote control	S
Lighting	3
Brake Lights ON When Park Brake ON	S
Flat Led Rotating Beacon	S S
	S
LED Flashing Lights On Cabin (Marker Lights)	-
LED tramming lights	\$
LED work lights on the boom (x2)	\$
LED working lights on cab (x4 : 2 front + 2 rear)	\$
Motorization/Power	
Hydraulic hose sleeve burst protection	S
Radiator safety cap	S
Operator station	
Cabin first step at 400 mm	S
Roof and Windshield Guard	S
Other options	
Battery + Starter Isolators + Jump Start Receptacle	S
Stainless steel tool box	S
Secondary functions	
Automatic Greasing System (AGS) - chassis + boom	0
Security	
"Guardian Angel" System Level 1	S
360° visibility safety system	S
Boom cylinder lock	S
Electromagnetic braking system TELMA	0
Emergency steering	S
Emergency stop: 1 in cab, 2 on external	S
Extinguisher brackets (x3)	S
Fire suppression system	0
Fuse board protection - MHT's	S
High visibility reflective strips	S
Loose wheel nut indicators	S
Marking - Warning & Danger decals	S
Mining protection grids: right, left and back windows	0
Negative brakes on front & rear axles	S
Steel Protection Guards on all working and road lights	S
System with attachments recognition (E-reco)	S
Wheel chocks	S

Equipment

Standard

"Guardian Angel" System Level 1

360° visibility safety system

Battery + Starter Isolators + Jump Start Receptacle

Boom cylinder lock

Brake Lights ON When Park Brake ON

Cabin first step at 400 mm

Clamp predisposition (controls from cabin)

Emergency steering

Emergency stop: 1 in cab, 2 on external

Extinguisher brackets (x3)

Flat Led Rotating Beacon

Fuse board protection - MHT's

High visibility reflective strips

Hydraulic hose sleeve burst protection

LED Flashing Lights On Cabin (Marker Lights)

LED tramming lights

LED work lights on the boom (x2)

LED working lights on cab (x4: 2 front + 2 rear)

Loose wheel nut indicators

Marking - Warning & Danger decals

Negative brakes on front & rear axles

Radiator safety cap

Roof and Windshield Guard

Stainless steel tool box

Steel Protection Guards on all working and road lights

System with attachments recognition (E-reco)

Wheel chocks

Working platform predisposition with remote control

Optional

Automatic Greasing System (AGS) - chassis + boom

Camera in boom head with screen in cab

Electromagnetic braking system TELMA

Fire suppression system

Mining protection grids: right, left and back windows





Head Office

B.P. 249 - 430 rue de l'Aubinière 44150 Ancenis Cedex - France Tel: +33 (0)2 40 09 10 11 - Fax: +33 (0)2 40 09 10 97 www.manitou.com



This publication provides a description of the configuration versions and options for Manitou products, which may differ for equipment. The equipment presented in this brochure may be part of a series, as an option, or it may not be available, depending on the versions. Manitou reserves the right, at any time and without notice, to amend the specifications described and represented. The specifications provided do not bind the manufacturer. For more details, please contact your Manitou agent. This is not a contractually binding document. The presentation of the products is not contractually binding. List of specifications non-exhaustive. The logos as well as the visual identity of the company are owned by Manitou and cannot be used without authorisation. All rights reserved. The photos and diagrams contained in this brochure are only provided for consultation and information purposes.

MANITOU BF SA - Limited company with board of directors - Share capital: 39,668,399 euros - 857 802 508 RCS Nantes