Technical sheet:

V'AIR 23



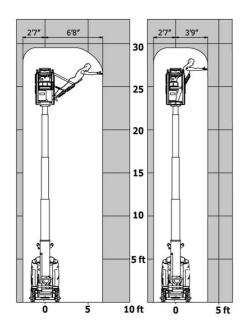




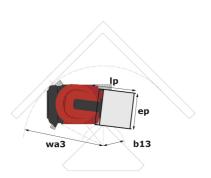
VAIR 23 Cleated on August 51, 20.		cated off Adgust 51, 2025 at 0.54 AM OT
Capacities		Imperial
Working height	h21	23 ft
Platform height	h7	23 ft
Maximum outreach		6 ft 8 in
Platform capacity	Q	507 lb
Turret rotation		355 °
Number of people (indoor / outdoor)		2/2
Weight and dimensions		
Platform weight*		5975 lb
Platform dimensions (length x width)	lp / ep	3 ft 1 in x 2 ft 3 in
Floor height (access)	h20	3 ft 5 in
Overall length	I1	7 ft 7 in
Overall width	b1	3 ft 7 in
Overall height	h17	7 ft 7 in
Counterweight offset (turret at 90°)	a7	2 in
Counterweight Oversize / Reach		2 in
External turning radius	Wa3	6 ft 6 in
Ground clearance at centre of wheelbase	m2	2 ft 11 in
Wheelbase	v	3 ft 11 in
Performances	,	• K. I. III
Drive speed - stowed		3 mph
Drive speed - raised		0.37 mph
Gradeability		25 %
Permissible leveling		2 °
Wheels		
Tires type		Non marking
Standard tires		16.5-11 1/4 / 406 x 127 mm
Drive wheels (front / rear)		0 / 2
Steering wheels (front / rear)		2/0
Braking wheels (front / rear)		0 / 2
Engine/Battery		0 / 2
Electric engine power rating		2 x 1.50 kW
Number of hydraulic pump / Capacity of hydraulic pump		2 x 0.26 in ³
Battery voltage		24 V
Battery voltage Battery capacity		24 V 250 Ah
		24 V / 30 A
On-board charger (V / A) Miscellaneous		Z4 V / 3U A
Number of cycles with STD Battery (HIRD)		39
Ground Pressure		164 PSI
Hydraulic Pressure		2031 PSI
•		
Hydraulic tank capacity		6 US gal
Standards compliance		ANSI A92,20-2018 CSA B354.6 ICES-002-Issue 6
This machine is in compliance with:		Standard Canadian EMC

V'Air 23 - Load chart

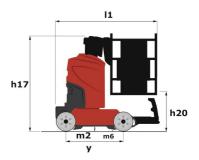
Load Chart for MEWP (Imperial)



V'Air 23 - Dimensional drawing







Equipment

Standard
2 LED front headlights with protective grille
2 rear position headlights with LED
2 vertical detection radars
3 anti-static braids
Audible alarm and illuminated indicator lamp (leveling, overload, lowering)
Backlit control panel
Battery charge indicator lamp
CAN bus technology
Emergency stop button in platform and on frame
Fixed pothole protection
Fork pockets
Front and side rubber protections
Hom in the platform
Hour meter
Integrated diagnostic assistance
Manual emergency lowering
Multi-voltage integrated charger
Negative-type braking on rear wheels
Non-marking rubber tyres
Platform with open-work floor
Proportional controls
Side reflectors
Slinging and securing rings
Specific platform with multiple working positions
Tool box in platform
Traction battery with centralized recharging
Travel possible at maximum height
Working headlight in platform

Optiona

6 kg Powder extinguisher A, B, C

Biodegradable oil

Cold weather protection oil





Head Office

B.P. 249 - 430 rue de l'Aubinière 44150 Ancenis Cedex - France Tel: +33 (0)2 40 09 10 11 - Fax: +33 (0)2 40 09 10 97 www.manitou.com



This publication provides a description of the configuration versions and options for Manitou products, which may differ for equipment. The equipment presented in this brochure may be part of a series, as an option, or it may not be available, depending on the versions. Manitou reserves the right, at any time and without notice, to amend the specifications described and represented. The specifications provided do not bind the manufacturer. For more details, please contact your Manitou agent. This is not a contractually binding document. The presentation of the products is not contractually binding. List of specifications non-exhaustive. The logos as well as the visual identity of the company are owned by Manitou and cannot be used without authorisation. All rights reserved. The photos and diagrams contained in this brochure are only provided for consultation and information purposes.

MANITOU BF SA - Limited company with board of directors - Share capital: 39,668,399 euros - 857 802 508 RCS Nantes