
Technical sheet :

180 ATJ 🗲 RC





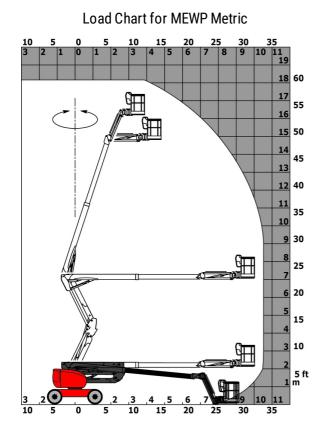


180 АТЈ Е RC Created o	n July 30) 2025 at 6.10 P	митс
	11 July 30,	, 2025 at 0.10 F	

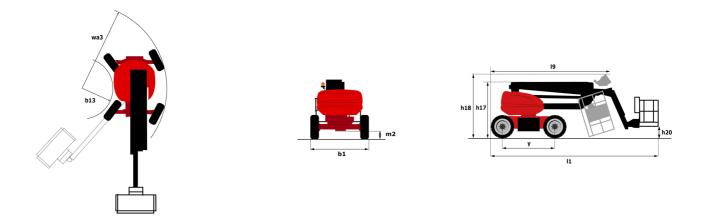
	ISUAIJERC 0	Tealed OT July 30, 2025 at 6.10 PM t
Capacities		Metric
Vorking height	h21	18.19 m
Platform height	h7	16.19 m
Aaximum outreach		10.33 m
lverhang		7.43 m
Pendular arm rotation (left / right)		90 ° / 90 °
endular arm rotation (top / bottom)		+65 ° / -59.50 °
Patform capacity	Q	250 kg
urret rotation		360 °
latform rotation (right / left)		90 ° / 90 °
lumber of people (indoor / outdoor)		2/2
Veight and dimensions		
latform weight*		7550 kg
latform dimensions (length x width)	lp / ep	1.80 m x 0.80 m
loor height (access)	h20	0.45 m
iverall length	11	7.61 m
Iverall width	b1	2.32 m
Iverall height	h17	2.48 m
Iverall length (stowed)	19	5.43 m
Iverall height (stowed)	h18 ***	2.52 m
Counterweight offset (turret at 90Ű)	a7	0.40 m
ounterweight Oversize / Reach	ar	0.40 m
xternal turning radius	Wa3	3.75 m
round clearance at centre of wheelbase	m2	0.40 m
Vheelbase		2.30 m
Performances	у	2.50 111
rive speed - stowed		5 km/h
rive speed - raised		1 km/h
radeability		45 %
ermissible leveling		40 % 5 °
/heels		5
ires type		Foam Filled Non Marking
tandard tires		914 x 381 mm / 36X15D610
		2/2
rive wheels (front / rear)		2/2
teering wheels (front / rear)		0/2
Iraking wheels (front / rear)		072
ngine/Battery		48 V
attery voltage		
attery nominal voltage / capacity		48 V / 480 Ah
attery energy		23 kW/h
n-board charger (V / A)		48 V / 60 A
liscellaneous		
round Pressure		10 dan/cm2
		240 bar
Iydraulic Pressure Iydraulic tank capacity		24
		24 l < 98 dB

*Varies according to options and standards of the country to which the machine is delivered ** According to "REDUCE cycle" $\,$

180 ATJ e RC - Load chart



180 ATJ e RC - Dimensional drawing



Equipment

Standard
220V predisposition in the platform
4 simultaneous movements
4 wheel drive
4 wheel steer with crab mode
Audible alarm and illuminated indicator lamp (leveling, overload, lowering)
Backup electrical pump
CAN bus technology
Continuous turret rotation
Differential locking on rear axle
Easy Link with 2 year Service
Easy Manager
Emergency stop button in platform and on frame
Fully galvanized basket with removable floor - Width: 2100 mm (6 ft. 11 in.)
Galvanized basket 1,800 mm
Hom in the platform
Hour meter
LED rotating beacon
Large color screen on turret
Leveling unlocking
Load sensing pump
Operator presence pedal
Oscillating front axle
Reserve mode
Screen information in the basket
Secondary Protection System (SPS)
Secondary Protection System (SPS) - With LED red strobe lights
Simplified lifting system without spreader bar
Slinging and securing rings
Steer and rotate
Turret orientation information

Optional

Optional
110 V electric plug 16A
Audio warning on all motion
Audio warning on all motion - White noise
Audio warning on movement
Audio warning on translation - White noise
Biodegradable hydraulic oil - Grade 32
Biodegradable oil
Bottom screen protection
Continuous turret rotation
Digicode anti-theft device
Earthing and shortcircuiting pre-fitting (Bolted ball)
Easy Link - With access control keypad
Easy link with remote lock
Electric centralized filling
Engine compartment with key lock
External pneumatic supply source
Foam-filled tires 914 x 381 mm / 36X15D610
Fully galvanized basket 1800mm / 5'11" with lateral door
Galvanized basket 2,100 mm
Galvanized basket with side swing gate - Width: 2100 mm (6 ft. 11 in.)
Hydraulic oil heater
Key lock on turret covers
Lighting pack
Locking the telescope by parameter setting
OSS - Operation Safety System
Packing for containerization
Personalized paintwork
Rail protection
Safety kit - Harness + helmet
Socket 230 V + differential circuit breaker
Two safety kits (helmet + harness)
Water heater
Water predisposition
Working light (x1) on basket



Head Office B.P. 249 - 430 rue de l'Aubinière 44150 Ancenis Cedex - France Tel: +33 (0)2 40 09 10 11 - Fax: +33 (0)2 40 09 10 97 www.manitou.com



This publication provides a description of the configuration versions and options for Manitou products, which may differ for equipment. The equipment presented in this brochure may be part of a series, as an option, or it may not be available, depending on the versions. Manitou reserves the right, at any time and without notice, to amend the specifications described and represented. The specifications provided do not bind the manufacturer. For more details, please contact your Manitou agent. This is not a contractually binding document. The presentation of the products is not contractually binding. List of specifications non-exhaustive. The logos as well as the visual identity of the company are owned by Manitou and cannot be used without authorisation. All rights reserved. The photos and diagrams contained in this brochure are only provided for consultation and information purposes.

MANITOU BF SA - Limited company with board of directors - Share capital: 39,668,399 euros - 857 802 508 RCS Nantes