
Technical sheet :







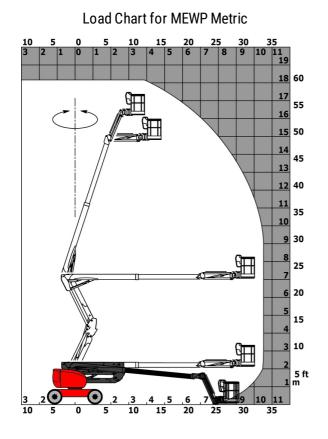


<b>180 ат</b> J е Created	on August 17	2025 at	12.05 AM LITC
	UII August 17,	, ZUZJ di	12.05 AIVI 01 C


		ealed on August 17, 2025 at 12.05 AM O
Capacities		Меtric
Working height	h21	18.19 m
Platform height	h7	16.19 m
laximum outreach		10.33 m
lverhang		7.43 m
endular arm rotation (left / right)		90 ° / 90 °
endular arm rotation (top / bottom)		+65 ° / -59.50 °
latform capacity	Q	250 kg
urret rotation		350 °
latform rotation (right / left)		90 ° / 90 °
lumber of people (indoor / outdoor)		2/2
Veight and dimensions		
Patform weight*		7550 kg
Patform dimensions (length x width)	lp / ep	1.80 m x 0.76 m
loor height (access)	h20	0.45 m
)verall length	11	7.61 m
verall width	b1	2.32 m
)verall height	h17	2.32 m
iverall length (stowed)	19	5.43 m
	h18 ***	2.83 m
)verall height (stowed)		0.40 m
Counterweight offset (turret at 90Ű)	а7	
Counterweight Oversize / Reach		0.40 m
xtemal tuming radius	Wa3	3.75 m
iround clearance at centre of wheelbase	m2	0.40 m
Vheelbase	у	2.30 m
Performances		
rive speed - stowed		5.30 km/h
rive speed - raised		0.70 km/h
radeability		45 %
Permissible leveling		5 °
Vheels		
ires type		Foam Filled Non Marking
tandard tires		914 x 381 mm / 36X15D610
rive wheels (front / rear)		2 / 2
teering wheels (front / rear)		2 / 2
Braking wheels (front / rear)		0 / 2
ingine/Battery		
lattery voltage		48 V
attery nominal voltage / capacity		48 V / 480 Ah
lattery energy		23 kW/h
On-board charger (V / A)		48 V / 60 A
/iscellaneous		
lumber of cycles with STD Battery (HIRD)		48
round Pressure		10.50 dan/cm2
lydraulic Pressure		240 bar
lydraulic tank capacity		24
ound pressure level (platform work station) (LpA)		70 dB
/ibration on hands/arms		< 2.50 m/s²
Standards compliance		
		European directives: 2006/42/EC- Machinery
This machine is in compliance with:		(revised EN280:2013) - 2004/108/EC (EMC)

\*Varies according to options and standards of the country to which the machine is delivered \*\* According to "REDUCE cycle"  $\,$ 

## 180 ATJ e - Load chart



180 ATJ e - Dimensional drawing



## Equipment

Standard
220V predisposition in the platform
4 simultaneous movements
4 wheel drive
4 wheel steer with crab mode
Audible alarm and illuminated indicator lamp (leveling, overload, lowering)
Backup electrical pump
Basket 1,800 mm
CAN bus technology
Differential locking on rear axle
Easy Link with 2 year Service
Easy Manager
Emergency stop button in platform and on frame
Fully galvanized basket with removable floor - Width: 2100 mm (6 ft. 11 in.)
Hom in the platform
Hour meter
LED rotating beacon
Large color screen on turret
Leveling unlocking
Load sensing pump
Operator presence pedal
Oscillating front axle
Reserve mode
Screen information in the basket
Simplified lifting system without spreader bar
Slinging and securing rings
Steer and rotate
Turret orientation information

Optional
Audio warning on all motion - White noise
Biodegradable hydraulic oil - Grade 32
Biodegradable oil
Bottom screen protection
Continuous turret rotation
Digicode anti-theft device
Easy Link - With access control keypad
Easy link with remote lock
Electric centralized filling
External pneumatic supply source
Foam-filled tires 914 x 381 mm / 36X15D610
Fully galvanized basket 1800mm / 5'11" with lateral door
Galvanized basket 2,100 mm
Galvanized basket with side swing gate - Width: 2100 mm (6 ft. 11 in.)
Key lock on turret covers
Lighting pack
Locking the telescope by parameter setting
OSS - Operation Safety System
Personalized paintwork
Safety kit - Hamess + helmet
Socket 230 V + differential circuit breaker
Water heater
Water predisposition



Head Office B.P. 249 - 430 rue de l'Aubinière 44150 Ancenis Cedex - France Tel: +33 (0)2 40 09 10 11 - Fax: +33 (0)2 40 09 10 97 www.manitou.com



This publication provides a description of the configuration versions and options for Manitou products, which may differ for equipment. The equipment presented in this brochure may be part of a series, as an option, or it may not be available, depending on the versions. Manitou reserves the right, at any time and without notice, to amend the specifications described and represented. The specifications provided do not bind the manufacturer. For more details, please contact your Manitou agent. This is not a contractually binding document. The presentation of the products is not contractually binding. List of specifications non-exhaustive. The logos as well as the visual identity of the company are owned by Manitou and cannot be used without authorisation. All rights reserved. The photos and diagrams contained in this brochure are only provided for consultation and information purposes.

MANITOU BF SA - Limited company with board of directors - Share capital: 39,668,399 euros - 857 802 508 RCS Nantes