
Technical sheet :







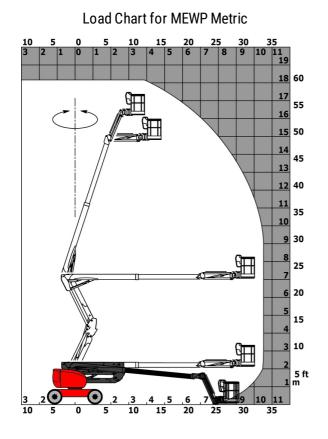


180 ATJ E Create	d on August 20	, 2025 at 12:06 PM	UTC


	<b>180 ATJ E</b> Crea	ated on August 20, 2025 at 12:06 PM U
Capacities		Metric
Working height	h21	18.19 m
Platform height	h7	16.19 m
Aaximum outreach		10.33 m
Iverhang		7.43 m
Pendular arm rotation (left / right)		90 ° / 90 °
Pendular arm rotation (top / bottom)		+65 ° / -59.50 °
latform capacity	Q	250 kg
urret rotation		350 °
latform rotation (right / left)		90 ° / 90 °
lumber of people (indoor / outdoor)		2/2
/eight and dimensions		
latform weight*		7550 kg
latform dimensions (length x width)	lp / ep	1.80 m x 0.76 m
loor height (access)	h20	0.45 m
iverall length	11	7.61 m
verall width	b1	2.32 m
iverall height	h17	2.48 m
verall length (stowed)	19	5.43 m
verall height (stowed)	h18 ***	2.83 m
ounterweight offset (turret at 90Ű)	a7	0.40 m
ounterweight Oversize / Reach	u/	0.40 m
xtemal turning radius	Wa3	3.75 m
round clearance at centre of wheelbase	m2	0.40 m
/heelbase	v v	2.30 m
erformances	y	2.30 11
Irive speed - stowed		5.30 km/h
rive speed - raised		0.70 km/h
radeability		45 %
		45 % 5 °
ermissible leveling		5
/heels		E E'' 14 4 11
ires type		Foam Filled Non Marking
tandard tires		914 x 381 mm / 36X15D610
rive wheels (front / rear)		2/2
teering wheels (front / rear)		2/2
raking wheels (front / rear)		0 / 2
ingine/Battery		
attery voltage		48 V
attery nominal voltage / capacity		48 V / 480 Ah
attery energy		23 kW/h
n-board charger (V / A)		48 V / 60 A
liscellaneous		
umber of cycles with STD Battery (HIRD)		48
round Pressure		10.50 dan/cm2
ydraulic Pressure		240 bar
ydraulic tank capacity		24 I
ound pressure level (platform work station) (LpA)		70 dB
ibration on hands/arms		< 2.50 m/s²
tandards compliance		
This machine is in compliance with:		European directives: 2006/42/EC- Machinery (revised EN280:2013) - 2004/108/EC (EMC)

\*Varies according to options and standards of the country to which the machine is delivered \*\* According to "REDUCE cycle"  $\,$ 

## 180 ATJ e - Load chart



180 ATJ e - Dimensional drawing



## Equipment

Standard
220V predisposition in the platform
4 simultaneous movements
4 wheel drive
4 wheel steer with crab mode
Audible alarm and illuminated indicator lamp (leveling, overload, lowering)
Backup electrical pump
Basket 1,800 mm
CAN bus technology
Differential locking on rear axle
Easy Link with 2 year Service
Easy Manager
Emergency stop button in platform and on frame
Fully galvanized basket with removable floor - Width: 2100 mm (6 ft. 11 in.)
Hom in the platform
Hour meter
LED rotating beacon
Large color screen on turret
Leveling unlocking
Load sensing pump
Operator presence pedal
Oscillating front axle
Reserve mode
Screen information in the basket
Simplified lifting system without spreader bar
Slinging and securing rings
Steer and rotate
Turret orientation information

Optional
Audio warning on all motion - White noise
Biodegradable hydraulic oil - Grade 32
Biodegradable oil
Bottom screen protection
Continuous turret rotation
Digicode anti-theft device
Easy Link - With access control keypad
Easy link with remote lock
Electric centralized filling
External pneumatic supply source
Foam-filled tires 914 x 381 mm / 36X15D610
Fully galvanized basket 1800mm / 5'11" with lateral door
Galvanized basket 2,100 mm
Galvanized basket with side swing gate - Width: 2100 mm (6 ft. 11 in.)
Key lock on turret covers
Lighting pack
Locking the telescope by parameter setting
OSS - Operation Safety System
Personalized paintwork
Safety kit - Hamess + helmet
Socket 230 V + differential circuit breaker
Water heater
Water predisposition



Head Office B.P. 249 - 430 rue de l'Aubinière 44150 Ancenis Cedex - France Tel: +33 (0)2 40 09 10 11 - Fax: +33 (0)2 40 09 10 97 www.manitou.com



This publication provides a description of the configuration versions and options for Manitou products, which may differ for equipment. The equipment presented in this brochure may be part of a series, as an option, or it may not be available, depending on the versions. Manitou reserves the right, at any time and without notice, to amend the specifications described and represented. The specifications provided do not bind the manufacturer. For more details, please contact your Manitou agent. This is not a contractually binding document. The presentation of the products is not contractually binding. List of specifications non-exhaustive. The logos as well as the visual identity of the company are owned by Manitou and cannot be used without authorisation. All rights reserved. The photos and diagrams contained in this brochure are only provided for consultation and information purposes.

MANITOU BF SA - Limited company with board of directors - Share capital: 39,668,399 euros - 857 802 508 RCS Nantes