
Technical sheet:

# 200 ATJ **E** 4WS





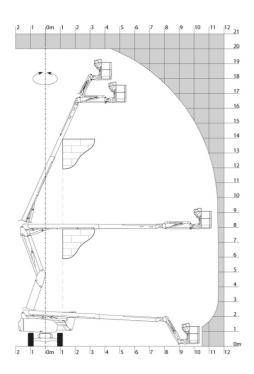


		Metric
king height	h21	20 m
or height (access)	h20	0.45 m
form height	h7	18 m
c. outreach		11.57 m
rhang		7.91 m
dular arm rotation (top / bottom)		+65 ° / -60 °
form capacity	Q	250 kg
ret rotation		350 °
form rotation (right / left)		90 ° / 90 °
mber of people (indoor / outdoor)		2 / 2
ight and dimensions		
form weight*		7530 kg
form dimensions (length x width)	lp / ep	2.10 m x 0.76 m
rall length	11	8.34 m
rall width	b1	2.38 m
rall height	h17	2.46 m
rall length (stowed)	19	6.06 m
rall height (stowed)	h18	2.74 m
interweight offset (turret at 90°)	a7	0.61 m
emal tuming radius	Wa3	3.78 m
und clearance at centre of wheelbase	m2	0.38 m
eelbase	y	2.30 m
formances	,	2.00 111
e speed - stowed		5.30 km/h
e speed - raised		0.65 km/h
deability		40 %
missible leveling		4 °
eels		•
s type		Foam-filled
ndard tires		914 x 370 mm
re wheels (front / rear)		2/2
ering wheels (front / rear)		2/2
king wheels (front / rear)		0 / 2
ine/Battery		0 / 2
tery voltage		48 V
tery nominal voltage / capacity		48 V / 460 Ah
		22 kWh
ery energy grated charger / charger		48 V / 60 A
grated charger / charger		40 V / 00 A
und Pressure		11 dan/cm2
und Pressure  raulic Pressure		240 bar
		240 bar 24 l
raulic tank capacity		Z41
ndards compliance s machine is in compliance with:		European directives: 2006/42/EC- Machinery (revised EN280:2013) - 2004/108/EC (EMC) - 2006/95/EC (Low voltage)

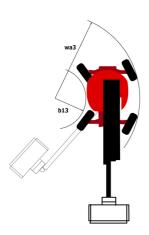
imes Varies according to options and standards of the country to which the machine is delivered

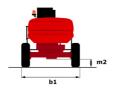
### 200 ATJ e 4WS - Load chart

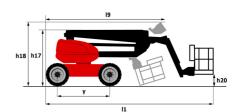
### Load Chart metric



# 200 ATJ e 4WS - Dimensional drawing







## **Equipment**

Two electric motors of 8.5kW and 16kW

### 230V Predisposition 4 simultaneous movements 4 wheel drive 4 wheel steer with crab mode Audible alarm and illuminated indicator lamp (leveling, overload, lowering) Backup electrical pump CAN bus technology Dead man pedal Differential locking on rear axle Easy Manager Emergency stop button in platform and on frame Flat Led Rotating Beacon Foam filled tyres Integrated diagnostic assistance Large color screen on turret Lead acid batteries Multi-voltage integrated charger Multi-voltage integrated charger Zivan 48V /60 A Oscillating front axle Protective cover for control panel Screen information in the basket Secondary Protection System (SPS) Tool box in platform Travel possible at maximum height

# Optional 110 or 230V plug with differential circuit breaker Biodegradable oil Coded anti-start Continuous turret rotation Electric centralized filling Fully galvanized basket 1800mm / 5"11" with lateral door Galvanized basket 1,800 mm Key lock on turret cover Lighting pack Non-marking tyres OSS - Obstacle Detection OSS - Operation Safety System Safety kit - Harness + helmet Water predisposition





### **Head Office**

B.P. 249 - 430 rue de l'Aubinière 44150 Ancenis Cedex - France Tel: +33 (0)2 40 09 10 11 - Fax: +33 (0)2 40 09 10 97 www.manitou.com



This publication provides a description of the configuration versions and options for Manitou products, which may differ for equipment. The equipment presented in this brochure may be part of a series, as an option, or it may not be available, depending on the versions. Manitou reserves the right, at any time and without notice, to amend the specifications described and represented. The specifications provided do not bind the manufacturer. For more details, please contact your Manitou agent. This is not a contractually binding document. The presentation of the products is not contractually binding. List of specifications non-exhaustive. The logos as well as the visual identity of the company are owned by Manitou and cannot be used without authorisation. All rights reserved. The photos and diagrams contained in this brochure are only provided for consultation and information purposes.

MANITOU BF SA - Limited company with board of directors - Share capital: 39,668,399 euros - 857 802 508 RCS Nantes