Technical sheet :







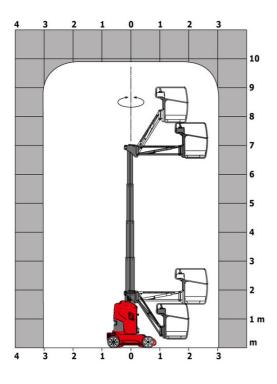


	100 VJR Creat	רע ססד Created on August 15, 2025 at 11:14 AM U	
Capacities		Metric	
lorking height	h21	9.90 m	
atform height	h7	7.90 m	
aximum outreach		3.10 m	
verhang		6.56 m	
endular arm rotation (top / bottom)		+58 ° / -56 °	
atform capacity	Q	200 kg	
Irret rotation		350 °	
umber of people (indoor / outdoor)		2 / 1	
eight and dimensions		27 1	
atform weight*		2820 kg	
atform dimensions (length x width)	lp / ep	1.19 m x 0.93 m	
por height (access)	h20	0.46 m	
erall length	11	2.80 m	
erall width	b1	0.99 m	
rerall width rerall height	h17	0.99 m 1.99 m	
eran neight b length		1.99 m 1.45 m	
-	113		
bunterweight offset (turret at 90°)	a7	0.09 m	
ternal turning radius	Wa3	2.02 m	
ound clearance under pothole protection	m6	0.03 m	
ound clearance at centre of wheelbase	m2	0.09 m	
heelbase	у	1.20 m	
informances			
ive speed - stowed		5 km/h	
ive speed - raised		0.65 km/h	
adeability		25 %	
rmissible leveling		2 °	
heels			
res type		Non marking	
andard tires		16.5-11 1/4 / 406 x 127 mm	
ive wheels (front / rear)		0 / 2	
eering wheels (front / rear)		2 / 0	
aking wheels (front / rear)		0 / 2	
igine/Battery			
ectric engine power rating		2 x 0.77 kW	
ft motor power		3 kW	
Imber of hydraulic pump / Capacity of hydraulic pump		2 x 3.75 cm ³	
ttery voltage		24 V	
ttery capacity		250 Ah	
h-board charger (V / A)		24 V / 30 A	
scellaneous			
Imber of cycles with STD Battery (HIRD)		29	
ound Pressure		11.80 dan/cm2	
rdraulic Pressure		140 bar	
draulic tank capacity		22	
bration on hands/arms		< 0.50 m/s ²	
andards compliance			
his machine is in compliance with:	(r	European directives: 2006/42/EC- Machinery evised EN280-1:2022) - 2004/108/EC (EMC) - E according to EN 12895 / 2015 +A1 / 2019	

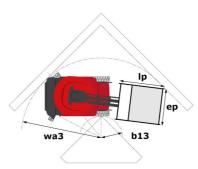
*Varies according to options and standards of the country to which the machine is delivered

100 VJR - Load chart

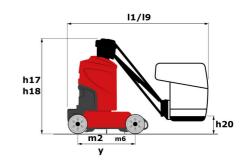
Load Chart for MEWP Metric



100 VJR - Dimensional drawing







Equipment

Standard

Audible alarm and illuminated indicator lamp (leveling, overload, lowering)
CAN bus technology
Easy Link with 2 year Service
Emergency stop button in platform and on frame
Fixed pothole protection
Fork pockets
Hom in the platform
Manual emergency lowering
Multi-function smartview display
Multi-voltage integrated charger
Negative-type braking on rear wheels
Non-marking rubber tyres
Pendular arm
Platform with open-work floor
Proportional controls
Secondary Protection System (SPS)
Slinging and securing rings
Tool box in platform
Traction battery

Optional

110 or 230V plug with differential circuit breaker
Audio warning on all motion
Audio warning on descent
Audio warning on movement
Biodegradable hydraulic oil - Grade 32
Centralized filling of the battery
Cold weather protection oil
Easy Link - With access control keypad
Easy link with remote lock
LED amber strobe light on the basket
LED strobe light on the turret
Maintenance-free battery
Personalized paintwork
Pre fitting electric supply IP65
Protective cover for control panel
Safety harness reminder indicator
Safety kit - Hamess + helmet
Turret orientation information
Working light (x1) on basket



Head Office B.P. 249 - 430 rue de l'Aubinière 44150 Ancenis Cedex - France Tel: +33 (0)2 40 09 10 11 - Fax: +33 (0)2 40 09 10 97 www.manitou.com



This publication provides a description of the configuration versions and options for Manitou products, which may differ for equipment. The equipment presented in this brochure may be part of a series, as an option, or it may not be available, depending on the versions. Manitou reserves the right, at any time and without notice, to amend the specifications described and represented. The specifications provided do not bind the manufacturer. For more details, please contact your Manitou agent. This is not a contractually binding document. The presentation of the products is not contractually binding. List of specifications non-exhaustive. The logos as well as the visual identity of the company are owned by Manitou and cannot be used without authorisation. All rights reserved. The photos and diagrams contained in this brochure are only provided for consultation and information purposes.

MANITOU BF SA - Limited company with board of directors - Share capital: 39,668,399 euros - 857 802 508 RCS Nantes