Technical sheet :









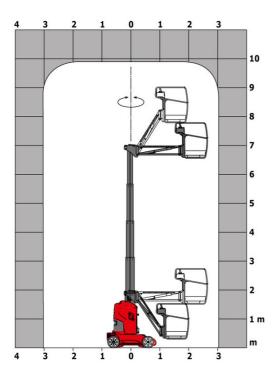
| Capacities | | Metric |
|---|---------|---|
| Working height | h21 | 9.90 m |
| Platform height | h7 | 7.90 m |
| Maximum outreach | | 3.10 m |
| Overhang | | 6.56 m |
| Pendular arm rotation (top / bottom) | | +58 ° / -56 ° |
| Platform capacity | Q | 200 kg |
| Turret rotation | | 350 ° |
| Number of people (indoor / outdoor) | | 2 / 1 |
| Weight and dimensions | | |
| Platform weight* | | 2820 kg |
| Platform dimensions (length x width) | lp / ep | 1.19 m x 0.93 m |
| Floor height (access) | h20 | 0.46 m |
| Overall length | 11 | 2.80 m |
| Overall width | b1 | 0.99 m |
| Overall height | h17 | 1.99 m |
| Jib length | 113 | 1.45 m |
| Counterweight offset (turret at 90Ű) | a7 | 0.09 m |
| External turning radius | Wa3 | 2.02 m |
| Ground clearance under pothole protection | m6 | 0.03 m |
| Ground clearance at centre of wheelbase | m2 | 0.09 m |
| Wheelbase | | 1.20 m |
| Performances | у | 1:20 111 |
| Drive speed - stowed | | 5 km/h |
| • | | 0.65 km/h |
| Drive speed - raised | | 25 % |
| Gradeability | | |
| Permissible leveling | | 2 ° |
| Wheels | | N. 11 |
| Tires type | | Non marking |
| Standard tires | | 16.5-11 1/4 / 406 x 127 mm |
| Drive wheels (front / rear) | | 0 / 2 |
| Steering wheels (front / rear) | | 2 / 0 |
| Braking wheels (front / rear) | _ | 0 / 2 |
| Engine/Battery | | |
| Electric engine power rating | | 2 x 0.77 kW |
| Lift motor power | | 3 kW |
| Number of hydraulic pump / Capacity of hydraulic pump | | 2 x 3.75 cm ³ |
| Battery voltage | | 24 V |
| Battery capacity | | 250 Ah |
| On-board charger (V / A) | | 24 V / 30 A |
| Miscellaneous | | |
| Number of cycles with STD Battery (HIRD) | | 29 |
| Ground Pressure | | 11.80 dan/cm2 |
| Hydraulic Pressure | | 140 bar |
| Hydraulic tank capacity | | 22 |
| Vibration on hands/arms | | < 0.50 m/s² |
| Standards compliance | | |
| This machine is in compliance with: | (| European directives: 2006/42/EC- Machinery (revised EN280-1:2022) - 2004/108/EC (EMC) - EMC according to EN 12895 / 2015 +A1 / 2019 |

TOO VJR Created on August 12, 2025 at 9:29 PM UTC

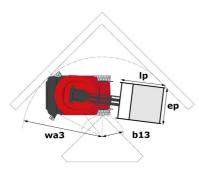
*Varies according to options and standards of the country to which the machine is delivered

100 VJR - Load chart

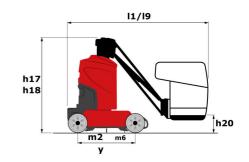
Load Chart for MEWP Metric



100 VJR - Dimensional drawing







Equipment

Standard

| Audible alarm and illuminated indicator lamp (leveling, overload, lowering) |
|---|
| CAN bus technology |
| Easy Link with 2 year Service |
| Emergency stop button in platform and on frame |
| Fixed pothole protection |
| Fork pockets |
| Hom in the platform |
| Manual emergency lowering |
| Multi-function smartview display |
| Multi-voltage integrated charger |
| Negative-type braking on rear wheels |
| Non-marking rubber tyres |
| Pendular arm |
| Platform with open-work floor |
| Proportional controls |
| Secondary Protection System (SPS) |
| Slinging and securing rings |
| Tool box in platform |
| Traction battery |
| |

Optional

| 110 or 230V plug with differential circuit breaker |
|--|
| Audio warning on all motion |
| Audio warning on descent |
| Audio warning on movement |
| Biodegradable hydraulic oil - Grade 32 |
| Centralized filling of the battery |
| Cold weather protection oil |
| Easy Link - With access control keypad |
| Easy link with remote lock |
| LED amber strobe light on the basket |
| LED strobe light on the turret |
| Maintenance-free battery |
| Personalized paintwork |
| Pre fitting electric supply IP65 |
| Protective cover for control panel |
| Safety harness reminder indicator |
| Safety kit - Hamess + helmet |
| Turret orientation information |
| Working light (x1) on basket |



Head Office B.P. 249 - 430 rue de l'Aubinière 44150 Ancenis Cedex - France Tel: +33 (0)2 40 09 10 11 - Fax: +33 (0)2 40 09 10 97 www.manitou.com



This publication provides a description of the configuration versions and options for Manitou products, which may differ for equipment. The equipment presented in this brochure may be part of a series, as an option, or it may not be available, depending on the versions. Manitou reserves the right, at any time and without notice, to amend the specifications described and represented. The specifications provided do not bind the manufacturer. For more details, please contact your Manitou agent. This is not a contractually binding document. The presentation of the products is not contractually binding. List of specifications non-exhaustive. The logos as well as the visual identity of the company are owned by Manitou and cannot be used without authorisation. All rights reserved. The photos and diagrams contained in this brochure are only provided for consultation and information purposes.

MANITOU BF SA - Limited company with board of directors - Share capital: 39,668,399 euros - 857 802 508 RCS Nantes