Technical sheet :

# **150 AETJ-C**



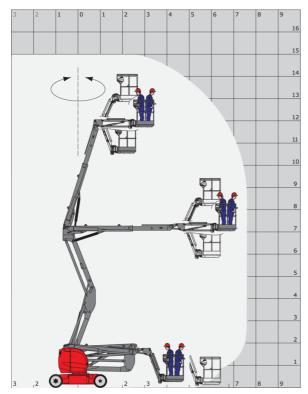
150 AETJ-C	Created on September 9, 2025 at 9:15	AM UTC
------------	--------------------------------------	--------

	150 AETJ-C Uteat	ed on September 9, 2025 at 9:15 AM UTC
Capacities		Metric
Working height	h21	14.60 m
Platform height	h7	12.60 m
Maximum outreach		7.13 m
Overhang		7.07 m
Pendular arm rotation (top / bottom)		+65 ° / -65 °
Platform capacity	Q	220 kg
Turret rotation		355 °
Platform rotation (right / left)		66 ° / 59 °
Number of people (indoor / outdoor)		2/2
Weight and dimensions		
Platform weight*		6975 kg
Platform dimensions (length x width)	lp / ep	1.20 m x 0.92 m
Floor height (access)	h20	0.40 m
Overall length	1	6.05 m
Overall width	b1	1.50 m
Overall height	h17	1.97 m
Overall length (stowed)	19	4.40 m
Overall height (stowed)	h18 ***	2.08 m
Jib length	113	1.26 m
Counterweight offset (turret at 90°)	a7	0.12 m
External turning radius	a7 Wa3	3.96 m
5		
Ground clearance at centre of wheelbase	m2	0.14 m
Wheelbase Performances	у	2 m
		E lun (h
Drive speed - stowed		5 km/h
Drive speed - raised		0.60 km/h
Gradeability		22 %
Permissible leveling		3 °
Wheels		
Tires type		Solid non-marking tires
Standard tires		24 x 7.5 in / 600 x 190 mm
Drive wheels (front / rear)		0 / 2
Steering wheels (front / rear)		2 / 0
Braking wheels (front / rear)		0 / 2
Engine/Battery		
Electric engine power rating		2 x 3 kW
Lift motor power		3.70 kW
Battery nominal voltage / capacity		48 V / 240 Ah
Battery energy		11 kW/h
On-board charger (V / A)		48 V / 30 A
Miscellaneous		
Number of cycles with STD Battery (HIRD)		46
Ground Pressure		13.50 dan/cm2
Hydraulic Pressure		200 bar
Hydraulic tank capacity		15 I
Noise to environment (LwA)		< 70 dB
Vibration on hands/arms		< 0.52 m/s²
Standards compliance		
This machine is in compliance with:		European directives: 2006/42/EC- Machinery (revised EN280-1:2022) - 2004/108/EC (EMC) - EMC according to EN 12895 / 2015 +A1 / 2019

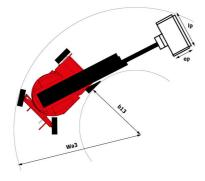
 $\ensuremath{^{\ast}}\xspace$  varies according to options and standards of the country to which the machine is delivered

## 150 AETJ-C - Load chart

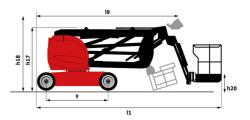
### Load Chart metric



## 150 AETJ-C - Dimensional drawing







# Equipment

#### Standard

230V Predisposition	
Audible alarm and illuminated indicator lamp (leveling, overload, lowering)	
CAN bus technology	
Easy Link with 2 year Service	
Emergency stop button in platform and on frame	
Hom in the platform	
Manual emergency lowering	
Multi-function smartview display	
Multi-voltage integrated charger	
Negative-type braking on rear wheels	
Non-marking rubber tyres	
Pendular arm	
Platform with open-work floor	
Proportional controls	
Secondary Protection System (SPS)	
Slinging and securing rings	
Tool box in platform	
Traction battery	
Travel possible at maximum height	

#### Optional

110 or 230V plug with differential circuit breaker		
Audio warning on all motion		
Audio warning on movement		
Biodegradable hydraulic oil - Grade 32		
Centralized filling of the battery		
Cold weather protection oil		
Easy Link - With access control keypad		
Easy link with remote lock		
External pneumatic supply source		
High capacity starting battery		
Maintenance-free battery		
Non-marking Foam Inflated Tires 683 x 236 mm / 27 x 10-12 in		
Personalized paintwork		
Protective cover for control panel		
Rail protection		
Safety kit - Hamess + helmet		
Turret orientation information		
Water predisposition		
Working light (x1) on basket		



HANDLING YOUR WORLD Head Office

B.P. 249 - 430 rue de l'Aubinière 44150 Ancenis Cedex - France Tel: +33 (0)2 40 09 10 11 - Fax: +33 (0)2 40 09 10 97 www.manitou.com



This publication provides a description of the configuration versions and options for Manitou products, which may differ for equipment. The equipment presented in this brochure may be part of a series, as an option, or it may not be available, depending on the versions. Manitou reserves the right, at any time and without notice, to amend the specifications described and represented. The specifications provided do not bind the manufacturer. For more details, please contact your Manitou agent. This is not a contractually binding document. The presentation of the products is not contractually binding. List of specifications non-exhaustive. The logos as well as the visual identity of the company are owned by Manitou and cannot be used without authorisation. All rights reserved. The photos and diagrams contained in this brochure are only provided for consultation and information purposes.

MANITOU BF SA - Limited company with board of directors - Share capital: 39,668,399 euros - 857 802 508 RCS Nantes