Technical sheet:

# 170 AETJ-L

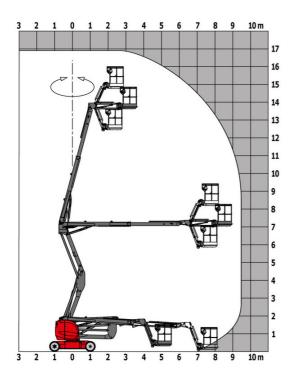


170 AETJ-L Created on September 10, 2025 at 1:13 AM U	
	Metric
h21	16.51 m
h7	14.51 m
	9 m
	7 m
	+70 ° / -70 °
Q	220 kg
	355 °
	66 ° / 59 °
	2/2
	7225 kg
lp / ep	1.20 m x 0.92 m
	0.40 m
	6.84 m
	1.75 m
	1.97 m
	5.12 m
	2.04 m
	1.26 m
	0.08 m
	4.30 m
	0.14 m
	2 m
y	2 111
	5 km/h
	0.60 km/h
	22 %
	3 °
	3
	Solid non-marking tires
	24 x 7.5 in / 600 x 190 mm
	0 / 2
	2 / 0
	0 / 2
	2 x 3 kW
	3.70 kW
	48 V
	48 V / 240 Ah
	11 kW/h
	48 V / 30 A
	46
	16.60 dan/cm2
	200 bar
	15
	< 0.66 m/s²
	European directives: 2006/42/EC- Machinery (revised EN280-1:2022) - 2004/108/EC (EMC) - EMC according to EN 12895 / 2015 +A1 / 2019
	h21 h7

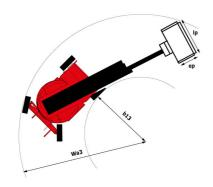
<sup>\*</sup>Varies according to options and standards of the country to which the machine is delivered

### 170 AETJ-L - Load chart

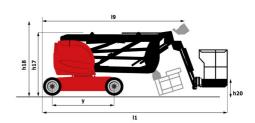
### Load Chart metric



# 170 AETJ-L - Dimensional drawing







# **Equipment**

#### 230V Predisposition Audible alarm and illuminated indicator lamp (leveling, overload, lowering) CAN bus technology Easy Link with 2 year Service Emergency stop button in platform and on frame Horn in the platform Manual emergency lowering Multi-function smartview display Multi-voltage integrated charger Negative-type braking on rear wheels Non-marking rubber tyres Pendular arm Platform with open-work floor Proportional controls Secondary Protection System (SPS) Slinging and securing rings Tool box in platform Traction battery Travel possible at maximum height

Optional
110 or 230V plug with differential circuit breaker
Audio warning on all motion
Audio warning on movement
Biodegradable hydraulic oil - Grade 32
Centralized filling of the battery
Cold weather protection oil
Easy Link - With access control keypad
Easy link with remote lock
External pneumatic supply source
High capacity starting battery
Maintenance-free battery
Non-marking Foam Inflated Tires 683 x 236 mm / 27 x 10-12 in
Personalized paintwork
Protective cover for control panel
Rail protection
Safety kit - Hamess + helmet
Turret orientation information
Water predisposition
Working light (x1) on basket





#### **Head Office**

B.P. 249 - 430 rue de l'Aubinière 44150 Ancenis Cedex - France Tel: +33 (0)2 40 09 10 11 - Fax: +33 (0)2 40 09 10 97 www.manitou.com



This publication provides a description of the configuration versions and options for Manitou products, which may differ for equipment. The equipment presented in this brochure may be part of a series, as an option, or it may not be available, depending on the versions. Manitou reserves the right, at any time and without notice, to amend the specifications described and represented. The specifications provided do not bind the manufacturer. For more details, please contact your Manitou agent. This is not a contractually binding document. The presentation of the products is not contractually binding. List of specifications non-exhaustive. The logos as well as the visual identity of the company are owned by Manitou and cannot be used without authorisation. All rights reserved. The photos and diagrams contained in this brochure are only provided for consultation and information purposes.

MANITOU BF SA - Limited company with board of directors - Share capital: 39,668,399 euros - 857 802 508 RCS Nantes